



Henry Radio's New World Headquarters

After more than 30 years in the same location, Henry Radio in Los Angeles has moved to a beautiful new "World Headquarters" to better serve our amateur, commercial and industrial customers in Southern California, all over the United States and indeed the

Our new headquarters are just a few blocks from the Olympic Boulevard location where we have been meeting and assisting our good friends for these many years. All the famous Henry services are still available...only more so. The world's broadest line of amateur communication equipment plus the Henry line of high power HF linear amplifiers, solid state VHF and UHF amplifiers, our own Tempo line of synthesized hand helds for amateur use at 144, 220 and 440 MHz as well as commercial channelized handhelds and solid state amplifiers all FCC type accepted, and finally a broad line of industrial and medical RF power supplies and plasma generators providing reliable continuous duty HF and VHF in the power range of 500 to 10,000 watts.

Henry Radio has come a long way in the 53 years since we first began serving the amateur fraternity. In the same personalized manner we have always greeted our customers, we say "thank you" to all of our thousands of loyal customers whose support has allowed us to come so far and we say "hello" from our new "world" headquarters to all those thousands of customers throughout the world that we intend to serve in the years to come.

Please let us know how we can assist you.

(816) 679-3127

2050 S. BUNDY DRIVE, LOS ANGELES, CALIFORNIA 90025 (213) 820-1234

931 N. EUCLID, ANAHEIM CA 92801 (714) 772-9200 BUTLER, MISSOURI 64730

TOLL FREE ORDER NUMBER: (800) 421-6631
For all states except California. Calif. residents please call collect on our regular numbers

BEST PRICES, DELIVERIES

FIVE STORE BUYING POWER!

SHIPPING REGULARLY TO COUNTRIES ON ALL CONTINENTS

SERVING HAMS BETTER.

North...south...east...west.

Bob Ferrero, W6RJ/K6AH Jim Rafferty, N6RJ other well known hams give you courteous, personalized service

FREE PHONE

800

CALIF. CUSTOMERS PLEASE CALL OR VISIT LISTED STORES

FREE SHIPMENT

(UPS Brown)

HAM

R.L. DRAKE COMBO

R7 full-coverage rec'vr.

TR7/DR7 all band

transc'vr.

Ask for details, prices. FREE SHIPMENT (UPS Brown)

COLLINS

BEAT THE PRICE **INCREASE**

while they last



KWM-380

Ask for details, prices. FREE SHIPMENT (UPS Brown)

854-6046

CONTINENTAL



YAESU RACK FOR FT-7

STATION

Ask for details, prices.

FREE SHIPMENT (UPS Brown)

CUBIC/SWAN ASTRO 103



Ask for details, prices.

New commercial grade transc'vr provides full 9 band coverage.

FREE SHIPMENT (UPS Brown)



KENWOOD

CALL FOR YOUR SPECIAL PRICES ON TS-130-S



ALL OF THESE OUTSTANDING ITEMS

TS-520-SE

TS-830-S

(and other well known Kenwood ham products)







FREE SHIPMENT (UPS Brown)

ANAHEIM, CA 92801

2620 W. La Palma. (714) 761-3033 (213) 860-2040 1 mile east Knotts Berry Farm.

BURLINGAME, CA 94010

999 Howard Ave., (415) 342-5757 5 miles south on 101 from S.F. Airport.

OAKLAND, CA 94609

2811 Telegraph Ave., (415) 451-5757 Hwy 24 Downtown, Left 27th off-ramp.

SAN DIEGO, CA 92123

5375 Kearny Villa Road (714) 560-4900 Hwy 163 & Clairemont Mesa Blvd.

VAN NUYS, CA 91401

6265 Sepulveda Blvd., (213) 988-2212 San Diego Fwy at Victory Blvd.

OVER-THE-COUNTER Mon. thru Sat. 10AM to 5:30PM

AEA-ALLIANCE-ALPHA-AMECO-AMPHENOL-ARRL-ASTRON -AVANTI-BENCHER- BERK-TEK-BIRD-B&W-CALLBOOK-CDE
-COLLINS-CURTIS-CUSHCRAFT-DAIWA-DATONG-DENTRON
-DRAKE-DX ENGINEERING-EIMAC-HUSTLER-HY-GAIN-ICOM
-J.W.MLLER-KENWOOD-KLM-LARSEN-LUNAR-METZ-MFJ MICRO-LOG - MINI- PRODUCTS - MIRAGE - MOSLEY - NYE
-PALOMAR-ROBOT-ROHN-SHURE-SWAN - TEMPO - TELEX
-TELREX-TEN-TEC - TRISTAO - YAESU and many more!

25W OUT FROM TR-2400 w/American Radio "324"

TR-2400 plugs directly into compact assembly. Linear amp features V-Mos pwr



transistor, gives 25W RF across band w/1.5 watts drive. Built -in amp/spkr boosts audio more than 2W. Also current limited charger for TR-2400. 12VDC @ 4A. Socket for ext PTT mic.

\$199.95 FREE SHIPMENT (UPS Brown)

ROTORS

ALLIANCE U-100 \$41.95

HD-73

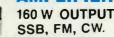
\$109.95

CDE **HAMIV** \$169.95 T2X \$229.95

FREE SHIPMENT (UPS) Brown

Prices, specs subject to change without notice

MIRAGE B-1016 2M AMPLIFIER



REG. 279.95 \$249.95

Freg. range: 144-148MHz • RF out:160W nom. (10W In). • RF power in: 5-15W • DC operating pwr: 13.6VDC @ 20-25A . Intermittent duty cycle . Built-in receiver pre-amp. Automatic internal or external relay keying

FREE SHIPMENT (UPS Brown)

VHF/FM DEVIATION METER



\$99.95 FREE SHIPMENT

(UPS Brown) Direct meter readout of FM deviation (marked

for nom. tone pad/voice deviation). Covers 144-148MHz w/freq. selected by xtl. 146.52 MHz xtl supplied. Operates from 11.9 to 16VDC

Calif. residents please add sales tax.

INFO

Manuscripts

Contributions In the form of manuscripts with drawings and/or photographs are welcome and will be considered for possible publication. We can assume no responsibility for loss or damage to any material. Please enclose a stamped, self-addressed envelope with each submission. Payment for the use of any unsolicited material will be made upon acceptance. All contributions should be directed fo the 73 editorial offices. "How to Write for 73" guidelines are available upon request.

Editorial Offices:

Pine Street
Peterborough NH 03458
Phone: 603-924-3873, 924-3874

Advertising Offices:

Elm Street Peterborough NH 03458 Phone: 603-924-7138

Circulation Offices:

Elm Street Peterborough NH 03458 Phone: 603-924-7296

Subscription Rates

In the United States and Possessions: One Year (12 issues) \$25.00 Two Years (24 issues) \$38.00 Three Years (36 issues) \$53.00

Elsewhere:

Canada—\$27.00/1 year only, U.S. funds. Foreign surface mail—\$35.00/1 year only, U.S. funds. Foreign air mail—\$82.00/1 year only, U.S. funds.

To subscribe, renew or change an address:

Write to 73 Magazine, Subscription Department, PO Box 931, Farming-dale NY 11737. For renewals and changes of address, include the address label from your most recent issue of 73. For gift subscriptions, include your name and address as well as those of gift recipients. Postmaster: Send form #3579 to 73 Magazine, Subscription Services, P.O. Box 931, Farmingdale, NY 11737.


Subscription problem or question:

Write to 73 Magazine, Subscription Department, PO Box 931, Farmingdale NY 11737. Please Include an address label

73 Magazine (ISSN 0098-9010) is published monthly by 73, Inc., 80 Pine Street, Peterborough NH 03458. Second class postage paid at Peterborough NH 03458 and at additional mailing offices. Copyright (c) 1981 by 73, Inc. All rights reserved. No part of this publication may be reprinted or otherwise reproduced without written permission from the publisher. Microfilm Edition—University Microfilm, Ann Arbor MI 48108.

W2NSD/1 NEVER SAY DIE

editorial by Wayne Green



BUY AMERICAN

The other day I met a chap who mentioned that he had bought an American car and thus was not supporting the Japanese. Some of our American ham manufacturers are waving a similar flag. As the user of Japanese ham rigs, Japanese cards, Japanese hi-fi, Japanese cameras, Japanese calculators, Japanese cassette players, etc., perhaps I can put this Into some more realistic perspective.

Firstly, in case there is any red-neck reaction that I'm not a patriotic American, I would like to point out that I was right along there with everyone else in WWII. Secondly, having now visited nearly 100 different countries I am in a position to say with authority that I have yet to visit another country that I would prefer to the US. I am not in any way blind to the manifest faults of our country, it's just that even with them it is better than the others.

Those of you who have read my editorials know that I am not reticent about writing about things which I feel should be improyed about our country. It is in that respect that I would like to comment upon the subject of imports. One of the great hopes that I have is that the Reagan administration will be able to curb the growing socialism which has weakened our country and that they will be able to stop the growth of government control of us all. There may indeed be ways that some of the more obvious agencies can be made to provide value to all of us, but until then I can only be distressed by HEW, OSHA, FTC, and some agencies which I don't even dare to name for fear

of reprisal. They have unlimited funds to harass me and a history of using them for that purpose on others.

The United States could be competitive with other countries but for several problems. One is the tax situation. I've just recently opened a production plant in Ireland to put out Instant Software packages for sale in the European and Middle Eastern countries. If I want to buy a piece of production equipment in the US, I not only have to pay for it up front, I also have to buy it from profits. This means that in essence I have to pay double for it...less a small amount for an investment tax credit. If I want to put up the same machine in Ireland, I find that not only are there no requirements for using profits for this, but that the government is standing ready to put up about 50% of the cost of the equipment. Thus the bottom line to me is a cost of about four times as much to get the new equipment for production in the US as in Ireland

Much has been written about the efficiencies of foreign production through their use of modern production equipment. This keeps cost down and makes a firm more competitive. Until such time as the tax situation here changes, I fear that the US can only fall further behind in production efficiency. Productivity, It is called.

In the car industry there are other problems. No doubt you've seen pictures of the automated Japanese car plants. Why don't we have those here? One reason is the high cost, where the machinery needed costs several times as much because of taxes and no govern-

ment help. Another is the fierce resistance of the auto unions to anything which will cut down on the number of workers needed. That would be okay if all other countries would do the same. Unions, as a matter of course, bitterly fight automation. Add to that the wages achieved by our auto unions...double the average American wage...and you see why Detroit has no chance of being competitive with foreign firms.

Should we set up limitations on imports? This will bring on similar limitations on our products...and not so much on those which are not competitive as those which are. That is a losing battle and it takes a keen insensitivity to history to recommend limitations on imports.

Three years ago I foolishly went out and ordered an American car. I have lived to regret that impulse, it was a Dodge. The first thing that happened was that I was ripped off by the dealer for \$200. I put down a payment with my order...and though the dealer was unable to provide the car, he still kept the \$200. I complained to Chrysler and they said, in effect, tough. I did get the Dodge from another dealer when the first was unable to get it in a reasonable time. The car worked for a few weeks and then the engine stopped being dependable, stalling and being unstartable more often than not. The local Chrysler garage tried to fix this, coming up with many approaches. None has succeeded and it still goes through the process of starting up...running for a few minutes and then stopping. Oh, it can be started if you take the engine cover off (it's a van) and pour gas into the carburetor directly.

march	81
WB3ATP	46
-something new in S-meters	
TR-7400 Behind Bars	
-fun projectKL7GLK	44
A 49-MHz Repeater?	
raising experienceAD6Z	40
—your next T-hunt could be a hare-	
The ZL/DF Special	

MAGAZINE

Home-Brew X-Band Wavemeter	
-indispensable test gear for	
microwave mavens	64
The Real-World Connection	
—add up to four I/O ports to	
-add up to four I/O ports to your TRS-80	68
Practical Af and Rf	
Speech Processing	
—using modern ICs Staff	72
LOR: A Light-Operated Relay	
-handy circuit has many uses	
PY2AUC	76
The Calibrator Gater	
—so you can find yourself WB5PPV	78



COVER: Talk to the world through your 2-meter handie-talkie! Metroplex, the New York City metropolitan area's most sophisticated system of inter-linked repeaters, has over 400 members, Including 50 overseas amateur radio operators!

Metroplex was conceived in January, 1978, by K2KLN and WB2MGB to: establish repeaters on all allocated FCC frequencies; use all available modes; provide 24-hour emergency communications; and provide a forum for east coast and worldwide amateur radio operators, vla a 2-meter/10-meter FM link. Club members have already contacted over 35 countries on 4 continents through the 10-meter link.

Autopatch facilities are completely computerized and are part of a large long-distance network which includes trunk lines, satellites, and emergency speed-dial numbers. All frequencies are coordinated through T-SARC.

Listen to Metroplex FM on 29.640/29.540 in, and on 145.450/144.850, 223.720, and 443.950. For further information, write PO Box 237, Leonia NJ 07605, or call the 24-hour club phone, (201)-592-1579, to request an information package. (Photo of Hank Goldman WA2OVG by Larry Mulvehill WB2ZPI, Cold Spring NY.)

	The Flexi-Plane Antenna	
	-this "scrawny ducky" will boost your	
50	HT's signalN1PL	80
	CB to 10and Beyond	
53	-getting excited at 432 WB3CDE	84
	Three-Way Power Supply	
54	—ideal for CMOS, TTL, op-amp	
	projects	86
	Home-Brew in the Real World	
60	-victim tells allWB1GVU	87
	DXing the Past	
62	—a visit to Signal HillVE3CXL	88
	53 54 60	- this "scrawny ducky" will boost your 50 HT's signal

Never Say Die - 4, Contests - 10, RTTY Loop - 18, Letters - 20, Awards - 22, Review - 24, OSCAR Orbits - 30, FCC - 32, New Products - 36, Ham Help - 91, 97, 101, 106, Social Events - 92, Fun! — 104, Corrections — 106, Dealer Directory — 129, Propagation — 129

Nothing else known to man will start it.

The purpose of the van was to provide a work area for me while I was traveling to club meetings and on business trips. The van bounces so badly that it is useless for this. The shocks rattle. the thing falls apart faster than a team of ours can put it back together. It is a disaster.

Compare that to the Mazda RX-7 which goes like spit, has caused virtually no problems, does not bounce or rattle, and gives us almost twice the gas mileage. It does not have quite the room of the van and seats two instead of ten, admittedly. It does not have room to mount a typewriter, but then what good is a typewriter if one can't hit the right keys because it is bouncing around so much? The Chrysler reaction to my problems has mainly been one of it being my fault for buying the car, not any serious effort to see what

they can do to solve the prob-

Much has been written about the problem of productivity, but the basic reasons for it are still untouched. I think that American firms could compete with the Japanese if we had just two major changes. One would be a tax change which would encourage automation and modernization. The other change needed is some sort of enormous growth in the number of hams in America so we would again be competitive technologically.

When I bring up growth of amateur radio, I'm no longer thinking in terms of trying to get back to the 11% growth we had before Incentive Licensing was proposed in 1963, when we went to a negative growth. We're over one million technicians and engineers behind where we should be and we desperately need to play catch-up.

The future is electronic,

whether you are looking at computer, entertainment, communications, or automation. We're heading into an era of satellite communications which will reach right down to every office and home. We're looking at more and more of our home and office equipment going electronic. Just a few weeks ago I saw the prototype of a microprocessor controlled ski binding. We're going to have to adjust to electronics playing an important role in our life over the next twenty years and that means that we must have the engineers and technicians to design, build, install, operate, and service all of this stuff.

In that light we don't need a 10% growth, we need a 50% to 100% ham growth for a few years. Whether this is something which can be done under the present regulations or not, I don't know. It may be that Radio Shack can help. It may be that an aggressive approach by ham clubs, invading our high schools, will do the job. We may need every attack we can think of . . . but somehow we must get growth of amateur radio if we don't want to see our industries fail further and further behind.

250,000 NEW HAMS?

The fantastic success Tufts Electronics has had in getting new hams licensed gave me an idea. First, let me explain that Tufts took a back part of the store and set up an area where Novice classes could be held. The classes have been gaining in popularity and the graduation of about 90% Into licensed hams has been experi-

One minor note. Tufts contacted the League for help in getting an outside ham to come in and give the Novice license exams. The chap they recommended was contacted and my understanding is that he refused to give the exams except for \$5 each...however, for that price he guaranteed that everyone would pass...presumably even if he had to help them do the test

At any rate, the idea that came to me one morning was to try to interest Radio Shack in setting up ham classes in all of their 5,000 company-owned stores. If they were to set up to handle ten to twenty people, it would not take a lot of room, and would have a large number of benefits to Radio Shack...and obviously to amateur radio, too.

If these stores only provided 50 Novices per year, this would be a total of 250,000 new hams per year. At that rate we might catch up with Japan in englneers and technicians within five years and have a chance at getting back the technological ball in electronics.

The plan would be for the classes to run for ten weeks, with class time spent mostly in teaching the students the theory they will need for the Novice ticket and as a foundation for the General ticket later on. They would also be taught the rules and regulations, plus all sorts of background about amateur radio which they will need as amateurs. The teaching would be largely by way of video tapes which I would provide. I'm set up to make tapes now and have the experience of our audio cassettes on Novice exams.





Hand-shack.

Synthesized, big LCD, 10 memories, scanning, D

R-2400

Put a ham shack in your hand. The TR-2400 is the ideal hand-held for 2 meters FM. It features a large LCD readout that can be read in direct sunlight or in the dark, 5-kHzstep PLL synthesized operation, 10-channel memory, scanning, and 16-button autopatch DTMF encoder.

TR-2400 FEATURES:

Large LCD digital readout

Readable in direct sunlight (better than LEDs). Readable in the dark (with lamp switch). Virtually no current drain (much less than LEDs) and display stays on. Rugged and dependable in hot or cold temperature ranges. Shows receive and transmit frequencies and memory channel.

5-kHz-step frequency selection

PLL synthesized keyboard channel selection system. No "5 up" switch needed. Selects from 144,000 to 147,995 MHz.

UP/DOWN manual scan

Single or fast continuous 5-kHz steps from 143,900 to 148.495 MHz for Amateur and MARS or CAP simplex or repeater operation.

10 memories

Retained with battery backup (only 2.0 mA). "MO" memory may be used to shift the transmit frequency any desired amount to operate on repeaters with nonstandard split frequencies

Built-in autopatch DTMF (Touch-Tone®) encoder Uses all 16 buttons of keyboard while transmitting.



Automatic memory scan

Checks all 10 memory channels, Programmable to lock automatically on either BUSY (signal present) or OPEN (no signal) channels.

Subtone switch

Activates subaudible tone encoder (not Kenwoodsupplied).



Repeater or simplex operation

Convenient mode switch shifts transmit frequency +600 kHz or -600 kHz or to the frequency stored in "MO" memory.

Reverse operation

Push-button switch shifts receiver to transmit frequency and transmitter to receive frequency.

Extended operating time

With LCD and overall low-current circuit design. Only draws about 28 mA squelched receive and 500 mA transmit (at 1.5 W RF output), for longer operating time between charges.

Two lock switches

Prevent accidental frequency change and accidental transmission.

BNC antenna connector

Easy to connect external antenna.

LCD "arrow" indicators

Show "ON AIR," "MR" (memory recall), "BAJT" (battery status), and "LAMP" switch on.

High-impact case and zinc die-cast frame Extremely rugged with antenna counterpoise.

External PTT microphone and earphone connectors Easily accessible on right side of transcelver.

Compact and lightweight

Only 2-13/16 inches wide, 7-9/16 inches high, and 1-7/8 Inches deep. Weighs only 1.62 pounds (including antenna, battery, and hand strap).

Microphone PTT and audio terminals

Charger terminal

Earphone Jack

STANDARD ACCESSORIES INCLUDED:

- Flexible rubberized antenna with BNC connector
- Heavy-duty (450-mAh) NiCd battery pack
- External-standby (PTT) plug
 - AC charger External-microphone plug
 - Hand strap
- Earphone

NOTE: Price, specifications subject to change without notice and obligation.

OPTIONAL ACCESSORIES:

- ST-1 base stand (shown) which provides 1.5hour quick charge, 4-pin connector for dynamic microphone, and SO-239 antenna connector.
- BC-5 DC quick charger (1.5 to 2.0 hours)
- SMC-24 speaker/microphone
- LH-1 deluxe leather case (top-grain cowhide)
- PB-24 extra battery pack with charger adapter
- BH-1 belt hook



STAFF

PUBLISHER/EDITOR Wayne Green W2NSD/1 EXECUTIVE VICE PRESIDENT

ASSISTANT PUBLISHER/EDITOR Jeff DeTray WB8BTH

ASSOCIATE PUBLISHER/DIRECTOR OF PUBLICATIONS Edward Ferman WA1UFY

MANAGING EDITOR

ASST. MANAGING EDITOR Susan Philbrick

NEWS EDITOR

EDITORIAL ASSISTANTS

CONTRIBUTING EDITORS Chris Brown KA1D Paul Grupp KA1LR

ADMINISTRATIVE ASSISTANTS

Suzy Clyne Pat Graham ASSOCIATES Robert Baker WB2GFE Jim Cain K1TN

Jim Cain KITN
Bill Gosney KE7C
Sanger Green
Dave Ingram K4TWJ
Larry Kahaner WB2NEL
Joe Kasser G3ZCZ
Dr. Marc Leavey WA3AJR
Dave Mann K2AGZ Bill Pasternak WA6ITF John Schultz W4FA Peter Stark K2OAW

MANUFACTURING MANAGER Noel Self WB1ARP

PRODUCTION MANAGER/

ASST. PRODUCTION MANAGER/PUBLICATIONS Michael Murchy

ART DIRECTOR

ADVERTISING GRAPHICS MANAGER Robert Dre

> PRODUCTION William Anderson III Steve Baldwin Linda Drew **Bob Dukette**

Bob Dukette
Bruce Hedin
Kenneth Jackson
Ross Kenyon KATGAV
Maryann Metevier
Theresa Ostebo
Dion Owens
Pattice Scribner Susan Symonds

PHOTOGRAPHY Terrie Anderson BIII Suttenfield

TYPESETTING Sara Bedell Mary Kinzel Karen McCarthy Michele DesRochers Linda Locke Luan Keddy

CORPORATE CONTROLLER Charles Garniss Jr

EXECUTIVE ASSISTANT

ACCOUNTING MANAGER d Keller KV4GG/1 CIRCULATION MANAGER

> CIRCULATION 603-924-7296

BULK SALES MANAGER Glonie Boudries

ADVERTISING Jim Gray W1XU, Mgr. Nancy Clampa, Asst. Mgr.

The Morse code would be taught mostly via audio cassettes...and we do have the best series for that yet produced by anyone. The study manual would also be available from 73 ... one of the few study manuals which stresses understanding the basics instead of just memorizing questions and answers.

New hams need to have some background in how to operate, how to tune a rig, what swr is and how to use an swr meter, etc. They should know about DX and how to work it...understand about contests and the many other phases of amateur radio such as RTTY, SSTV, FAX, microwaves, repeaters, and so on. These are a natural for video tape. This would make the courses both interesting and informative, providing constant lifts of enthusiasm for the hopefuls. It can get very discouraging at times, so one has to remember that these classes are show business.

The exams and help with questions could be provided by nearby ham clubs.

The course should not be given free since that encourages people to drop out when some conflict makes them miss one class. I suggest a charge of \$50 to cover the costs of the space, the code tapes, the study manual, a code practice key and buzzer, and the use of the video tapes. This would bring in at least \$12.5M for Radio Shack at the 250,000 Novice level.

A side benefit to Radio Shack would be the generation of a bunch of new customers who are used to coming to their stores. If they put out a Novice rig at, say, \$350, they would be able to generate another \$85M or so in sales, bringing the whole project up to around

As long as the computer sales don't faiter in their growth, Tandy will continue to have a healthy stock price. But perhaps, in view of the softness of the product through their lack of adequate software and with the Impending invasion from Japan. it might just be prudent for Tandy to have a new project in the wings which can keep profits growing in case the computer Jine falters

Radio Shack has tried several other fields for possible development into major consumer sales, but they have fallen through. Perhaps ham radio is one which would click. Between the ham clubs and local advertising and promotion to get in high school students, I think that 250,000 per year is not a difficult goal for such a program. That would only require one evening per week for the stores. Two evenings a week, average, would bring out 500,000 new hams a year. We might have to get real busy and develop some of the plans for coping with that number of hams if that came about.

Despite the seeming crowds on our ham bands today, the technical developments we see immediately ahead would enable us to cope with at least ten times as many hams as we have right now. It would be one of the best things to ever happen to amateur radio.

The classes would help to focus the attention of our country on the need for amateurs as a way to regain our lead in electronic technology...making ham radio and Radio Shack the heros. Perhaps in five to ten years the damage done by "Incentive Licensing" can be undone.

VIVA ARRL

Every now and then I meet a ham who really believes that I am anti-League. Gracious, nothing could be further from the truth! I have long been a steadfast and loyal supporter of this organization which is devoted to the relaying of messages by amateur radio. Indeed, where would our country be without this free message service?

Oh, I must admit to a bit of pique when some of the ideas which I have suggested to the League have been given short shrift. But these ideas were only for the purpose of improving their image and bringing more glory to amateur radio. For instance, I can only ascribe the refusal to institute the Singing Hamgram to the classical Not-Invented-Here mentality.

It stands to reason that if amateur radio relaying is ever going to be successful it is go-Ing to have to take cognizance of the competition and meet it with similar or better services. Older-timers will remember the triumphs of the past. What oldtime ARRL member isn't moved to tears over the memory of the Postal Telegraph being forced out of business? I've got my

40-year membership pin and I'm pulling for us to topple Western Union. We've got 'em on the ropes, but we must keep up the pressure.

As an answer to those mentally retarded Illiterates who insist that I am not 100% pro-ARRL, I pledge to find something positive to say about the organization. After looking over the situation carefully, I believe that I will be able to come up with a very positive statement along in June or July. This will take some research on my part, but it will be worth every minute of it if I can counter the calumny which has been spread by people who are trying to hurt 73 Magazine.

AFRICAN POWER

While it sure would be nice to both perk up the action in the African countries with more hamming and to know that amateur radio is doing its thing for these countries by providing them with a reservoir of young hams who can then go on to being engineers and technicians ... much as was done in Jordan, there are some special problems facing most African countries which have to be taken Into consideration.

It is a fact that most African countries are paying heavily for their technical work to be done. They have to import European engineers and technicians at substantially higher salaries than would have to be paid for citizens. In many cases, where the country goes to the expense of sending its own citizens to the US or Europe for technical training, these people remain abroad since their opportunities are far better there than at

Amateur radio could solve a lot of that problem for these countries, if it were given a chance. The country would have to support the establishment of ham stations and ham study groups within their youth clubs. They would have, as did Jordan, to set up some people to make the rounds of these clubs and provide the technical training needed.

My friends in these countries assure me that there are teenagers in these countries with brains and the drive to go far in electronics, if only a ham program could be instituted. There is no shortage of the raw materi-

2A VESCITIFY TO Options Guaranteed to Make the Extremely Popular 2A and 2AT Even More Popular!



CONTESTS



Robert Baker WB2GFE 15 Windsor Dr. Atco NJ 08004

ARRL INTERNATIONAL DX CONTEST—PHONE 0000 GMT March 7 to 2400 GMT March 8

The ARRL-sponsored contest is open to all amateurs worldwide. Note that the basic contest format has been returned to that of 1979, with W/VE stations working the world and everybody else working W/VE stations only. The changes to single-band categories and the expanded awards program proved very popular and remain

unchanged. Use all bands, 1.8 to 30 MHz.

Operating categories include single operator allband and single-band; multi-operator single transmitter or multi-transmitter; QRP single transmitter only with 10 Watts input or less (5 Watts output or less).

Your callsign must indicate your DXCC country (KL7XYZ/2 in NJ. FGØAAA/FS on St. Martin, etc.). One operator may not use more than one callsign from any given location during the contest period. The same station may be worked only once per band. No crossmode, crossband, or repeater contacts. Aeronautical and maritime mobile stations outside the USA and Canada may be worked for QSO credit only by W/VE stations. All transmitters and receivers must be located within a 500-meter-diameter circle, excluding directly-connected antennas. This prohibits the use of remote receiving installations. However, multi-operator stations may use spotting nets for multiplier hunting only.

EXCHANGE

W/VE stations (includes 48 contiguous United States and does not include Canadian islands of St. Paul and Sable) send RS and state/province. DX stations send RS and transmitting power as a 3-digit number.

SCORING

W/VE stations count 3 points per DX QSO. The multiplier is the sum of DXCC countries (except US and Canada) worked per band, DX stations score 3 points per W/VE QSO. The multiplier is the US states (except KL7 and KH6) and VE1-7, VO, and VE8/VY1 worked per band. Maximum of 57 per band. Final score is total QSO points times the total multiplier.

AWARDS

Various plaques and certificates to top scorers. Certificates to each DX entrant making more than 500 QSOs. ARRL-affillated clubs compete for gavels on three levels: unlimited, medium, and local clubs. Details should have appeared in the January, 1981, QST.

ENTRIES:

All entrants are encouraged to use forms available from ARRL (include an SASE or one IRC). Logs should indicate times in GMT, bands, calls, and exchanges. Multipliers should be clearly marked in the log the first time worked. Entries with more than 500 QSOs must include cross-check sheets. All operators of multi-operator stations must be listed. Entries must be postmarked by April 7, 1981, and addressed to ARRL, 225 Main Street, Newington CT 06111, Any entries received after mid-July may not make QST listings. Usual entry conditions and disqualification criteria.

BOY SCOUT EXHIBITION STATION

The Playground Amateur Radio Club (PARC) of Fort Walton Beach, Florida, will operate a special event station at the 1981 Boy Scouts of America Choctawhatchee District Scout Exhibition. PARC members will operate station WB4SFU (Scouts For Unity) from 0000 to 2400 GMT on March 14, 1981. The station will be operating on 14290, 21370,

and 28600 kHz on SSB. A special commemorative QSL card will be sent to those who QSL with an SASE. The QSL manager is PARC, c/o Joe Giarrgrosso WD4JZG, PO Box 3075, Fort Walton Beach FL 32548.

OCWA OSO PARTY-PHONE 0001 GMT March 14 to 2400 GMT March 15

Contacts with the same station on more than one band can be scored only once. Contacts made with "captive" stations, such as when operating in local nets, are not valid.

EXCHANGE:

QSO number, operator's name, and QCWA chapter identification (official number or name). Members not affiliated with a chapter should use "AL." If a member belongs to several chapters, then one must be chosen and used for the QSO Party. If desired, you may use one chapter for the CW Party and another one that you belong to for the Phone Party.

FREQUENCIES:

Any authorized amateur frequency is permissible. The following suggested frequencies have been selected to minimize interference to others:

3900-3930, 7230-7260, 14280-14310, 21350-21380, 28600-28630.

SCORING:

Each contact made with another QCWA member will count as a single point. Add up the contacts with QCWA members and then multiply this number by the number of chapters represented.

AWARDS:

Plaques for the top scorers; certificates will be given for the 2nd through 5th runners up. Standings and scores will be published in the QCWA NEWS, summer, 1981, issue.


ENTRIES:

Logs should include the following information: time (GMT), call, QSO numbers, name, chapter number or name, state or country. It is the responsibility of each contestant to provide a legible log (no carbon copies) and to list all claimed contacts. The total contacts for each page will be recorded at the bottom of each page. The total contacts for the Party should be recorded

CALENDAR

Mar 7-8	1981 SSTV Contest
Mar 7-8	ARRL DX Contest—Phone
Mar 14	Boy Scout Exhibition Station
Mar 14	DARC Corona 10-meter RTTY Contest
Mar 14-15	QCWA QSO Party—Phone
Mar 14-15	ERAA QSO Party
Mar 14-15	South Carolina QSO Party
Mar 21-22	Bermuda Contest
Mar 21-22	CARF Phone Commonwealth Contest
Mar 21-22	Tennessee QSO Party
Mar 21-23	BARTG Spring RTTY Contest
Mar 28-29	Spring VHF QSO Party
Mar 28-29	CQ World Wide WPX—SSB
Mar 28-29	YL ISSB QSO Party—CW
Mar 28-29	NA/SA RTTY Flash
Apr 18-19	YL ISSB QSO Party—Phone
Apr 18-20	QRP QSO Party
Apr 25-26	Helvetia Contest
May 10	DARC Corona 10-Meter RTTY Contest
May 23-24	Europe and Africa Giant RTTY Flash
Aug 8-9	European DX Contest—CW
Sep 12-13	European DX Contest—Phone
Sep 12-13	G-QRP-Club CW Activity Weekend
Sep 12-14	Washington State QSO Party
Sep 26	DARC Corona 10-Meter RTTY Contest
Nov 8	DARC Corona 10-Meter RTTY Contest
Nov 14-15	European DX Contest—RTTY
Dec 26-31	G-QRP-Club Winter Sports

A superb frequency counter is frequently not counted-just because it doesn't have a high price-tag.



The truth is, our 8000B 1Gigahertz is an excellent counter. In fact, it's preferred by many engineers, technicians, and electronic enthusiasts. Not a single competitor on the market today can surpass our price/ performance ratio.

And we've deliberately kept our prices down. First, we've refused to join everybody else in their high mark ups. Instead of "charge what the market will bear," for us it's "charge a fair price." Second, we sell what we manufacture, directly to you. So extra costs of extra steps are automatically eliminated. Third, we have to build a lot of frequency counters to meet the demand. Because we do sell so many, we don't have to charge a high price to make a profit.

And about quality . . . Sabtronics frequency counters always have the most innovative features available. For example, our 8000B 1 Gigahertz Frequency Counter has a 10 Megahertz precision crystal timebase. But most important, the 8000B, using the most advanced LSI circuitry, has a guaranteed sensitivity of 30 millivolts up to 1 Gigahertz, with 20 millivolts typical. The three-stage differential amplifier IC makes this possible. Altogether, the 8000B uses only 6 IC's, making the chance of failure virtually nonexistent.



Three selectable gate times provide the measurement speed you need and greater resolution. The resolution is further enhanced by our counter's 9-digit display.

Like the 8000B, Sabtronics' 8610B is a high-quality precision frequency counter. It features only 4 IC's, and offers a frequency range up to 600 Megahertz.

The cases of both counters are high strength impact-resistant ABS plastic. Elegant but very rugged. Sabtronics doesn't believe in skimping on the high quality construction that brings excellent performance. But we're not about to charge a high price just because we could get it!

Send in the coupon and order your new frequency counter now. Credit card holders may call.

BRIEF SPECIFICATIONS:

Frequency Range: 10 Hz to 1 GHz (Model 8000B), 10 Hz to 600 MHz (Model 8610B); Timebase: Frequency: 10 MHz, Stability: ± 1 ppm (20 to 40°C.), Aging Rate: < 1 ppm/year; Sensitivity (adjustable): Input A < 15 mV to 100 MHz, Input B < 30 mV, 100 MHz to 1 GHz (Model 8000B), < 30 mV, 100 MHz to 600MHz (Model 8610B); Gate Times: .1 sec., 1 sec., 10 sec.; Resolution: 0.1 Hz to 10MHz, 1 Hz to 100 MHz, 10 Hz to 1 GHz; Display: 9-digit LED 0.4"; Power Requirements: 4.5 to 6.5 VDC (4 C-cells) or optional AC adapter; Dimensions: 8" wide X 6.5" deep X 3" high (203 X 165 X 76 mm), 1.3 pounds (590 g) excluding battery.

Making Performance Affordable

sabtronics	
Saud VI IICS	47
INTERNATIONAL INC.	

	INTERNATIONAL INC.
Sabtronics International, Inc., 5709 N. 50th Street, Tampa, i Please send me the following: Model 8000B 1 GHz Frequency Counter(s), Assembled @ \$199.00	
Model 8610B 600 MHz Frequency Counter(s), Assembled @ \$129.	00 each \$
Shipping and handling, \$6.00 per unit* 10% deposit for C.O.D. orders Florida residents add 4% Sales Tax Lenclose check conney order. (Allow two to three weeks for personal Charge: Visa Master Charge Account No.	\$
Name	
Address	
CityState *U.S. only. Canada \$7.50; overseas air mall \$25.00.	ZIP





Food for thought.

Our new Universal Tone Encoder lends it's versatility to all tastes. The menu includes all CTCSS, as well as Burst Tones, Touch Tones, and Test Tones. No counter or test equipment required to set frequency-just dial it in. While traveling, use it on your Amateur transceiver to access tone operated systems, or in your service van to check out your customers repeaters; also, as a piece of test equipment to

or signal generator. It can even operate off an internal nine volt battery, and is available for one day delivery, backed by our one year warranty.



- All tones in Group A and Group B are included.
- Output level flat to within 1.5db over entire range selected.
- · Separate level adjust pots and output connections for each tone Group.
- · Immune to RF
- Powered by 6-30vdc, unregulated at 8 ma.
- Low impedance, low distortion, adjustable sinewave output, 5v peak-to-peak.
- · Instant start-up.
- Off position for no tone output.
- Reverse polarity protection built-in.

Group A

1	67.0 XZ	91.5 ZZ	118.8 2B	156.7 5A
1	71.9 XA	94.8 ZA	123.0 3Z	162.2 5B
	74.4 WA	97.4 ZB	127.3 3A	167.9 6Z
	77.0 XB	100.0 1Z	131.8 3B	173.8 6A
	79.7 SP	103.5 1A	136.5 4Z	179.9 6B
	82.5 YZ	107.2 1B	141.3 4A	186.2 7Z
	85.4 YA	110.9 2Z	146.2 4B	192.8 7A
	88.5 YB	114.8 2A	151.4 5Z	203.5 M1

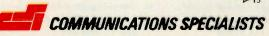
- Frequency accuracy, ± .1 Hz maximum 40°C to + 85°C
- Frequencies to 250 Hz available on special order
- · Continuous tone

Group B

TEST-TONES:	TOUCH-TONES	BURST TONES:
600	697 1209	1600 1850 2150 2400
1000	770 1336	1650 1900 2200 2450
1500	852 1477	1700 1950 2250 2500
2175	941 1633	1750 2000 2300 2550
2805		1800 2100 2350

- Frequency accuracy, ± 1 Hz maximum 40°C to + 85°C
- Tone length approximately 300 ms. May be lengthened, shortened or eliminated by changing value of resistor

Wired and tested: \$79.95



426 West Taft Avenue, Orange, California 92667 (800) 854-0547/ California: (714) 998-3021

at the top-right of the first page of the log. Log sheets will not be returned. Make sure you have correct postage when you mail your logs. Send logs no later than March 31, 1981, to: Pelican Chapter QCWA, Arthur M. Monsees W4BK, 1407 48th Avenue NE, St. Petersburg FL 33703. Separate logs and scores must be submitted for both the CW and Phone Parties. The decision of the Pelican Chapter of QCWA will be final with respect to scores and rules. In the event of errors or a disagreement, keep all details off the air and write either the Pelican Chapter or QCWA Headquarters.

Work as many QCWA mem-

bers as possible and apply for the several Special QCWA Certificates which you have qualified for in the QCWA Parties: Worked 50 States, Worked 60 Chapters, Worked 100 Members, and Worked 500 Members.

DARC CORONA 10-METER RTTY CONTEST

1100 to 1700 GMT March 14

This is the first of four tests during the year sponsored by the DARC eV to promote RTTY activity on the 10-meter band. Each of the four tests is scored separately. Use the recommended portions of the 10-meter band.

EXCHANGE:

RST, QSO number, and name.

SCORING:

Each station can be contacted only once. Each completed two-way RTTY QSO is worth 1 point. Multipliers include the WAE and DXCC lists and each district in W/K, VE/VO, and VK. The final score is the total number of QSOs times the total multiplier.

AWARDS:

Plaques will be awarded to the leading stations in each class with a reasonable score present. Operating classes include: (1) class-A for single or multi-op and (2) class-B for SWLs.

ENTRIES:

Logs must contain name, call, and full address of participant. Also show class, times in GMT, exchange, and final score. SWLs apply to the rules accordingly. Logs must be received within 30 days after each test. Send all entries to: Klaus K. Zielski DF7FB, PO Box 1147, D-6455 Erlensee, West Germany.

The other contest periods are on May 10, September 26, and November 8, 1981.

SOUTH CAROLINA QSO PARTY

1700 GMT March 14 to 0500 GMT March 15 1500 to 2400 GMT March 15

The QSO party is again sponsored by the Colleton County Contestors. The same station may be worked on each band and mode. SC stations may work other in-state stations. Novice and Technician stations must sign /N or /T for identification purposes.

EXCHANGE:

RS(T) and state, province,

country, or SC county.

SCORING:

SC stations score two points per QSO; SC Novice and Technicians score five points per QSO. Multiply QSO points by the number of SC countles + states + provinces + countries. All others score two points for each SC contact, five points if with a Novice or Technician in SC. Multiply total QSO points by the number of SC counties worked (46 max.).

FREQUENCIES:

PHONE-3900, 7260, 14300, 21360, 28600, 50.110, 144.2 (simplex-no repeaters!).

CW-1810, 3550, 3710, 7050, 7110, 14050, 21050, 21110, 28050, 28110.

AWARDS:

Certificates to top-scoring station in each SC county, state, province, and DX country. Also to top-scoring Novice and Technician in each SC county and each state.

ENTRIES:

Include a summary sheet with your entry showing scoring and other information. Mailing deadline is April 18, 1981, to: Colleton County Contestors, c/o Elliott Farrell, Jr. WA4YUU, PO Box 994, Walterboro SC 29488. Include a large SASE for a copy of the results.

ERAA QSO PARTY 1400 GMT March 14 to 0200 GMT March 15

The Edison Radio Amateurs' Association (ERAA) WA8SVA of southeastern Michigan will host a QSO party to commemorate ERRA's 40th anniversary. Those wishing to participate should exchange signal report and state with the ERAA QSO Party group. Phone operation only; suggested frequencies are 3930, 7240, 14300, 21400, 28800, 146.52 simplex, and 144.73/ 145.33 (ERRA repeater). The ERAA QSO Party group will be operating from Thomas Edison's first power station, Station A, in historic Greenfield Village, Dearborn, Michigan. QSL via WA8SVA, 12806 Royal Grand, Detroit MI 48239. Participants will receive a certificate by enclosing a business-sized SASE.

Continued on page 98

1981 INTERNATIONAL **SSTV CONTEST**

Saturday, March 7, 1500 to 2300 GMT Sunday, March 8, 1500 to 2400 GMT

SPONSOR

73 Magazine, Peterborough NH 03458 USA

OBJECT

To exchange SSTV pictures with as many stations in as many parts of the world as possible during the contest periods.

FREQUENCIES

All amateur frequencies between 3.5 and 29.7 MHz where SSTV is permitted.

EXCHANGE

Exchange of pictures must include callsign, RST report, and consecutive contact number starting with 001. FCC rules require a verbal exchange of callsigns for US stations. Do not include the contact number in the verbal exchange.

CREDITS

One (1) point for each station worked. A station may be worked once on each band for credit. One (1) point for each US state or Canadian province worked. Five (5) points for each country worked. Five (5) points for each continent worked. Each state, province, country, and continent may be counted only once for credit. Total score is the sum of all credits.

ENTRIES

Activity sheets should show station worked, state or province, country, continent, and band (80, 40, 20, 15, 10). Summary sheets should show number of stations worked, number of states and provinces worked, number of countries worked, number of continents worked, and total score. Entries become the property of the contest committee. Excessive discrepancies in a contest entry may cause disqualification. Contest entries must be postmarked no later than April 30, 1981. The decisions of the contest committee are final.

AWARDS

The top scorer will receive a certificate and a one year subscription to 73 Magazine. Certificates will also be awarded to the station working the most countries and to the station working the most continents.

Send all entries to: R. Brooks Kendall W1JKF 10 Stocker St. Saugus MA 01906

or David Ingram K4TWJ Eastwood Village, #1201 South Rte. 11, Box 499 Birmingham AL 35210

The first personal computer for under \$200.

The Sinclair ZX80. A complete computer only \$199.95 plus \$5.00 shipping.

Now, for just \$199.95, you can get a complete, powerful, full-function computer, matching or surpassing other personal computers costing several times more.

It's the Sinclair ZX80. The computer that "Personal Computer World" gave 5 stars for 'excellent value.'

The ZX80 cuts away computer jargon and mystique. It takes you straight into BASIC, the most common, easy-to-use computer language.

You simply take it out of the box, connect it to your TV, and turn it on. And if you want, you can use an ordinary cassette recorder to store programs. With the manual in your hand, you'll be running programs in an hour. Within a week, you'll be writing complex programs with confidence.

All for under \$200.

Sophisticated design makes the ZX80 easy to learn, easy to use.

We've packed the conventional computer onto fewer, more powerful LSI chipsincluding the Z80A microprocessor, the faster version of the famous Z80. This makes the ZX80 the world's first truly portable computer $(6\frac{1}{2}" \times 8\frac{1}{2}" \times 1\frac{1}{2}"$ and a mere 12 oz.). The ZX80 also features a touch sensitive, wipe-clean keyboard and a 32-character by 24-line display.

Yet, with all this power, the ZX80 is easy to use, even for beginners.



Your course in computing.

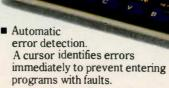
The ZX80 comes complete with its own 128-page guide to computing. The manual is perfect for both novice and expert. For every chapter of theory, there's a chapter of practice. So you learn by doing-not just by reading. It makes learning easy, exciting and enjoyable.

You'll also receive a catalog packed with items that can make your ZX80 even more useful. Including 27 program cassettes, from games and home budgeting for just \$6.95, to Sinclair's unique Computer Learning Lab. And books, hardware options and other accessories.

ZX80's advanced design features.

Sinclair's 4K integer BASIC has performance features you'd expect only on much larger and more expensive computers.

■ Unique 'one touch' entry. Key words (RUN, PRINT, LIST, etc.) have their own single-key entry to reduce typing and save memory space.



Powerful text editing facilities.

Also programmable in machine code.

Excellent string handling capability—up to 26 string variables of any length.

Graphics, with 22 standard symbols.

 Built-in random number generator for games and simulations.

Sinclair's BASIC places no arbitrary restrictions on you-with many other flexible features, such as variable names of any

And the computer that can do so much for you now will do even more in the future. Options will include expansion of 1K user memory to 16K, a plug-in 8K floatingpoint BASIC chip, applications software, and other peripherals.

Order your ZX80 now!

The ZX80 is available only by mail from Sinclair, a leading manufacturer of consumer electronics worldwide.

To order by mail, use the coupon below. But for fastest delivery, order by phone and charge to your Master Charge or VISA. The ZX80 is backed by a 30-day moneyback guarantee, a 90-day limited warranty with a national service-by-mail facility, and extended service contracts are available for a minimal charge.

Price includes TV and cassette connectors,

AC adaptor, and 128-page manual.

All you need to use your ZX80 is a standard TV (color or black and white). The ZX80 comes complete with connectors that easily hook up to the antenna terminals of your TV. Also included is a connector for a portable cassette recorder, if you choose to store programs. (You use an ordinary blank cassette.)



The ZX80 is a family learning aid. Children 10 and above will quickly understand the principles of computing-and have fun learning.

Master Charge or VISA orders call: (203) 265-9171. We'll refund the cost of your call. Information: General and technical—(617) 367-1988, 367-1909, 367-1898, 367-2555 Phones open Monday-Friday from 8 AM to

و و حصیت	سو وسم	نتهب و مي	ستسميل ۾ ويد
	and from		

Sinclair Research Ltd., 475 Main St.,

To: Sinclair Research	Ltd., 475 Main St., P.O. Box 30	27, Wallingford, CT 06492.
shipping. (Your ZX80 m.	ZX80 personal computer(s) at \$19 ay be tax deductible.) y order payable to Sinclair Research I	and the second second second second second
Name		
Address	NA PERSONAL PROPERTY.	
City	State	Zip
Occupation:		Age:
Intended use of ZX80: _	Belleville of the second second	
Have you ever used a co Do you own another per	omputer?	Conn. deliveries, add sales tax. TH-3-1

SUPER RIG



OMNI-C 9 Band Transceiver + HERCULES Solid-State KW Linear

TEN-TEC SUPER RIG IS READY. For every band, every band condition. With the latest in solid-state hf technology, the latest in features. To make communications easier, more reliable — super.

OMNI-C

The new model in this famous series. With new coverage and new features to make it better than ever!

All 9 HF Bands. From 160 through 10 meters, including the new 10, 18 and 24.5 MHz bands. Coverage you can live with—for years and years.

3-Mode, 2-Range Offset Tuning. Offset the receiver section or the transmitter section or the entire transceiver! In 2 ranges: ± 500 Hz or ± 4 kHz. For complete flexibility in fine tuning, a DX work, or net operations.

Seven Response Curves. Four for SSB, three for CW. With new switching to select the standard 2.4 kHz filter, optional 1.8 kHz SSB filter, 500 Hz or 250 Hz CW filters, and standard 450 and 150 Hz CW active audio filters. Up to 16 poles of i-f filtering plus audio filtering to handle any situation.

Built-In Notch Filter and Noise Blanker. Notch is variable from 200 Hz to 3.5 kHz with a depth of more than 50 dB. New noise blanker reduces ignition and line noise. Both standard equipment.

"Hang" AGC. New, smoother operation.

Super Specs. Optimized sensitivity—a balance between dynamic range and sensitivity (2 μ V on 160 to 0.3 μ V on 10 meters) Greater dynamic range: better than 90 dB. And a PIN diode switchable 18 dB attenuator. 200 watts input on all bands! 100% duty cycle on all bands for up to 20 minutes.

Super Convenient. Built-In VOX with 3 up-front controls. Built-In PTT control at front and rear jacks. Built-In Zero-Beat switch puts you on exact frequency. Built-In Adjustable Sidetone with variable pitch and level. Adjustable ALC for full control from low power to full output. 2-Speed Break-In, fast or slow speeds to fit operating conditions. Built-In Speaker eliminates desk clutter. Automatic Sideband Selection—reversible.

Super Design. All Solid-State and Broadbanded—from the pioneer, Ten-Tec. Modular plug-in circuit boards. Functional Styling with convenient controls, full shielding, easy-to-use size (5\%"h x 14\%"w x 14"d).

Super Hercules Companion. Styled to match, plus separate receiving antenna capability, plus transceiver front panel control of linear's bandswitching (one knob does it all).

Full Accessory Line including filters, remote VFO, power supplies, keyers, microphones, speech processors, antenna tuners—all in matching color.

Model 546 OMNI-Series C.... \$1289

HERCULES

Amateur Radio's first full break-in solid-state kW linear amplifier. With the reliability you'd expect from the pioneer in high-power solid-state technology—TEN-TEC.

All Solid-State. No tubes. Instead, HERCULES uses two 500-watt push-pull solid-state amplifier modules with an output combiner. Super solid.

Broadband Design. No knobs, no tuning. From the pioneer, TEN-TEC. For fast, effortless changing of bands. Super easy.

Automatic Bandswitching when used with OMNI (the OMNI bandswitch also controls HERCULES bandswitching through a motor driven stepping switch). Super convenient

Full Break-In. HERCULES puts the conversation back into high power CW operation—you can hear between every character you send.

Full Coverage. 160 through 15 meters plus four "AUX" positions for 10-meter conversion by owner and future band additions.

Full Gallon. 1000 watts input on all bands, 600 watts output, typical. Built-in forced-air cooling. Driving power: 50 watts, typical. Adjustable negative ALC voltage. 100% duty cycle for SSB voice modulation; 50% duty cycle for CWRTTY (keydown time: 5 minutes max.) Continuous carrier operation at reduced output.

Full Protection. Six LED status indicators continuously monitor operating conditions and shut down the amplifier whenever any one exceeds set limits (the exciter automatically bypasses the amplifier under amplifier shut-down for barefcot operation). The six parameters monitored are: 1) overdrive; 2) improper control switch setting; 3) heat sink temp; 4) SWR; 5) overvoltage/overcurrent; 6) if output balance. Two meters monitor collector current, voltage, and forward/reverse power. And a highly efficient automatic line voltage correction circuit (patent applied for) eliminates the need for selecting transformer taps, prevents applying too high a voltage to final amplifier devices, becomes operative under low line conditions.

Super Power Supply. Provides approximately 45 VDC @ 24 amperes, operates on 105/125 VAC or 210/250 VAC. Tape wound transformer and choke reduce weight (50 lbs.) and size (7½"h x 15¾"w x 13½"d). Separate enclosure.

Super Styling. Designed to match OMNI, the HERCULES has the same height as OMNI, plus matching bail and matching colors. The front panel is simplicity in itself with two push-button switches (power and mode) plus two knobs (meter and bandswitch), and a "black-out" monitor panel (when unit is off, meters are unobtrusive). Amplifier size is 5¾"h x 16"w x 15½"d.

Model 444, HERCULES amplifier & power supply.... \$1575.





Collins equipment or parts. We Pay freight. Call collect for high of fer. (201) 440-8787. 35 Ruta Court S. Hackensack, N.J. 07606

SPACE ELECTRONICS CO

this publication is available in microform



University Microfilms International

300 North Zeeb Road Dept. P.R. Ann Arbor, MI 48106 U.S.A.

18 Bedford Row Dept. P.R. London, WC1R 4EJ England

Subscription Problem?

73 Magazine does not keep subscription records on the premises, therefore calling us only adds time and doesn't solve the problem.

Please send a description of the problem and your most recent address label to:

> 73 Magazine Subscription Dept. PO Box 931 Farmingdale, NY 11737

Thank you and enjoy your subscription.

Signalcrafters Presents The Most Advanced Automatic Computing Power Meters In Amateur Radio!



MODELS 31 and 32*

Our portable Models 31 and 32 feature the same state-of-the-art technology that is incorporated in their Big Brother, the Model 30. Never again will you have to bother with SWR "calibrate" controls and switches! Signalcrafters' custom integrated circuit makes power and SWR measurement a "handsoff" operation by automatically computing SWR. The result is unparalleled accuracy and ease of operation.

FEATURES:

- CUSTOM IC-Computes SWR from the level sensed on the transmission line independent of the power level. This analog computer operates over a range of only one watt to the full scale of the meter with unequaled accuracy.
- RUGGED TAUT-BAND METERS-Provide accuracy and readability that must be seen to be appreciated.
- HEAVY DUTY CABINETS-Handsome heavy duty metal cabinets complement virtually every transceiver on the market today.
- TWO MODES—PEAK OR AVER-AGE—The amateur may choose between either peak or average power readings.
- POWER REQUIREMENTS—Due to the advanced low current design, battery life is truly outstanding, making this meter a natural for portable or field day operation. Uses standard 9 volt battery or 120V AC with optional AC adaptor.
- ATTRACTIVE AFFORDABLE PRICING *Model 31A (0 to 200w) 31B (0 to 20w)

only \$149.00

Model 32A (0 to 200w, 0 to 2000w) 32B (0 to 20w,

0 to 200w)

...only \$169.00 SIGNALCRAFTERS, INC.

5460 BUENA VISTA DRIVE SHAWNEE MISSION, KANSAS 66205 913/262-6565; TELEX 42-4171

All Signatorafters products are designed, engineered and produced in the U.S.A. Prices include shipping to all U.S.A. VISA and Master Charge accepted. Kansas Residents please add 3½ percent.

HI-Q BALUN

- For dipoles, yagis, inverted vees & doublets
- · Replaces center insulator
- · Puts power in antenna
- · Broadbanded 3-40 MHz · Small, lightweight and
- weatherproof
- 1:1 Impedance ratio
- · For full legal power and more
- · Helps eliminate TVI
- With SO 239 connector

\$10.95

HI-Q ANTENNA CENTER INSULATOR



Small, rugged, lightweight weatherproof

HI-Q

Balun

Replaces center insulator Handles full legal power and more

\$5.95 With SO 239 connector

HI-Q ANTENNA **END INSULATORS**



Rugged, lightweight, injec-tion moided of top quality material, with high dielec tric qualities and excellent weatherability. End insulators are constructed in a spiral unending fashion to permit winding of loading coils or partial winding for tuned traps.

May be used for

- Guy wire strain insulators
 End or center insulators for
- Construction of antenna loading coils or multiband traps

DIPOLES

		himme		E WITH	WITH HI-Q
Dipoles	BANDS	LENGTH	HI-O	BALUN	INSULATOR
D-80	80),75	130	\$28.95	\$24.95
D-40	40	,15	66	25.95	21.95
D-20		20	33	24,95	20.95
D-15	103	15	22	23.95	19.95
D-10		10	16	22.95	18.95
Shortened d	ipoles				
SD-80	80	,75	90	31.95	27.95
SD-40		40	45	28.95	24.95
Parallel dipo	ies				
PD-8010	80,40.	20,10,15	130	39.95	35.95
PD-4010	40,20	10,15	66	33.95	29.95
PD-8040	80,	40,15	130	35,95	31.95
PD-4020	40,	20,15	66	29.95	25.95
Dinois short	eners - only		alice and 6	- 60	

80.75 \$11.95 pr \$10.95 pr

All antennas are complete with a HI-Q Balun or HI-Q Antenna Center Insulator, No. 14 antenna wire, ceramic insulators, 100 nylon antenna support rope (SD models only 50) rated for full legal power. Antennas may be used as an inverted V and may also be used by MARS or SWLs.

Antenna accessories—available with antenna orders Nylon guy rope 450# test 100 feet \$3.49 Ceramic (Dogbone Type) antenna insulators .70 pr SO-239 coax connectors

All prices are postpaid USA 48 Available at your favorite dealer or order direct from

Dealer Inquiries Invited Van Gorden Engineering

BOX 21305, S. EUCLID, OHIO 44121

× 373

RTTY LOOP

Marc I. Leavey, M.D. WA3AJR 4006 Winlee Road Randalistown MD 21133

Last month we took a look at the Microlog ATR-6800, one of the new breed of RTTY stations. This month shall be an examination of what it takes to put a unit like this on the air, and what operation itself is like.

To begin with, let me take a moment to describe the situation in the station when the ATR-6800 arrived. The station here is nothing fancy, consisting of basic equipment which may be found at many a ham's shack (see Flg. 1). The transmitter is a Heathklt® SB-401, with an SB-303 receiver. A SB-650 digital display makes readout of the receive frequency easy, although when in the RTTY mode the display is offset by the BFO frequency, in the 3-kHz range-makes things tough! Incoming RTTY signals are demodulated by a HAL ST-6, and normal printing is on an old Teletype® Model 15. Paper-tape equipment is in the loop, but not used too much. Keying of the transmitter is by the circuit described some time ago in 73, off a magnetic reed relay in the loop.

In the interests of modernization. I will add that a 6800-based computer resides in the shack. By cabinet it is an SWTPC, but the guts are an amalgam of SWTPC, Smoke Signal Broadcasting, GIMIX, and Leavey Labs. A versatile RTTY program is often booted in to interface with the ST-6, and take the chores away from the Model 15.

Enter the ATR-6800! The unit is provided with an assortment of cables which already have the special connectors required attached to one end, and several common plugs to mate with many types of amateur equipment. In order to receive signals, the ATR-6800 must, of course. be provided with receiver output. Unlike many other units which only accept speaker audio, albeit the most common input provided, the Microlog will accept digital (TTL), RS-232, or audio, depending on the mode, and with Morse will even accept a hand key. Now, that's versatility. Nevertheless, I connected the audio output of the SB-303 to the ATR-6800. Connecting the RCA-type plug, which was provided, to the prewlred cable was all of a five-minute job.

Again, a great variety of outputs is available, from grid-block compatible keying for Morse to RS-232 on Baudot and ASCII. I selected the standard AFSK tones, which I fed to the SB-401 through another phono plug. Connection to a scope is optional; the input and output are enough to get you on the air.

Turning the transmitter on produced an unpleasant surprise: The transmitter keyed and stayed on, no matter what the status of the ATR-6800. Some quick diagnostics revealed the problem. I was feeding the audio directly into the SB-401, and depending on the presence or absence of AFSK out to activate the transmitter through the VOX circuit in the transmitter. Unfortunately, the AFSK was always present, transmit or receive. The designers thought of this, however, and one guick cut and jump was done to set the unit up for the correct mode of opera-

I recommend that if you are purchasing one you should specify whether you want to use the audio out to key a VOX circuit. The change is not difficult-if you have a factory representative there to do it, as I

Now we scanned the dial looking for stations. Several were noted in the eighty- and twenty-meter bands, and most could be tuned with little difficulty. Lacking an external scope, the method of tuning is a bit primitive, at best. One light is provided, labeled as a "Tuning Indicator." This light goes on and off with FSK signals, only it takes guite a bit of practice to get it to flicker just right.

As another aid, a "reference tone" is available. This is an onboard speaker that sounds a tone when you are tuned fairly closely. Only problems are that in a noisy shack, with the speaker blaring, the low level from the small internal speaker Is a bit hard to hear, and the triggering is again somewhat ambiguous. Certainly, using an inexpensive scope on the provided outputs makes tuning in signals much easier.

Prior to initiating a call, several memory buffers are available to be filled with callsigns, CW identifier, etc. Using the SHIFT, CONTROL, and ID keys, this can be done relatively quickly. It, again, takes some practice to remember some of the function codes, but they are well detalled in the manual. The end result is a closing Identifier that gives the station call in RTTY and Morse, then automatically switches to receive.

After an hour or so of receiv-Ing and fooling around, we try to make a few contacts. Problems with the transmitter and receiver aside (it's not the Microlog's fault that the Heathkit RTTY position prevents linking the units together for transceive operation), we set up on frequency and call CQ. After a few calls, an answer sweeps across the ether-and ol' fumble fingers strikes.

You see, there is no button marked "transmit" or "receive" on the Microlog. To transmit, you send a SHIFT-KN; to receive, a CONTROL-SK (the key is actually marked SK/RTN). Now, if you send a CONTROL/KN, instead of a SHIFT-KN, you go to receive, instead of transmit, and clear the buffers. SHIFT-AR, on the other hand, will also go to receive, but only when the text buffer empties out, useful for typing ahead, and SHIFT-BT will switch to RTTY mode from, say, Morse, again when the text buffer is empty. I don't think a SHIFT-SK does anything spe-

Confused? Well I was, and when I relaved some of this to Microlog the answer I got was in the, "it makes mistakes harder" vein. It also makes smooth operation harder, guys! To illustrate. Fig. 2 is a summary of functions and their commands. One of the most obvious suggestions would be to label keytops with the SHIFTed or CONTROL function, just as they are now labeled with special Morse characters.

One of the advertised features of the ATR-6800 is that it can be hooked up to a computer to act as a terminal. It can be, but there are some problems. First of all, the normal 40- character-by-24-line display is a bit small for most work. Further, the system is set up so that lowercase is displayed when the shift key is depressed, backwards from most true terminals (modified TRS-80s excepted). Moreover, several of the commonly used symbols, such as brackets, up-arrow, and backslash, are not represented, and lowercase letters are a bit abnormal, with raised "p", "q", "g", and

What is more intriguing is to use the ATR-6800 as a standalone computer itself, a possibility that is on the horizon. Several programs are currently available which allow the unit to output SSTV as three lines of six characters per line, function as a mailbox, autostart/WRU, or several other modes. All of these programs are available on tape, and load from a conven-

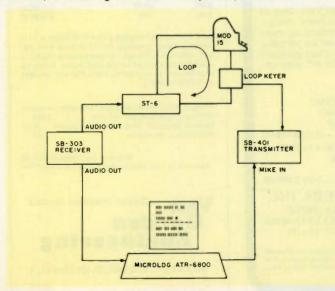


Fig. 1. Station wiring.

SOMETIMES THE BEST COSTS A LITTLE MORE...

BUT you get a LOT more for your money. For instance:

- Full length.72 character line and 24 line screen
- True "ASR" operation—type into 50 line on-screen buffer while receiving
- 150 line receive buffer and power off EAROM storage
- Ten HERE IS messages plus CWID, WRU, and SEL-CAL
- Original split-screen plus bright/dim display of RX/TX text
- Control Functions clearly marked on the keytops
- On screen status indicators and time
- P31 eye-ease green screen phosphor (white also available)
- All three modes—CW, Baudot RTTY, and ASCII Computer code
- Upper/lower case ASCII with all control characters;
 110-9600 baud
- ST6000 multiple active filters and detectors for super reception
- Crystal controlled TX tones matched to RX filters for true transceive
- Interface LOOP, RS232, MIL188 and CMOS with no extra options to buy
- Full RS232 Modem connector and full or half-duplex for computer use
- HAL one year warranty and ten years' experience with RTTY



COMPARE with other similarly priced systems—note these extra features and better performance for fewer dollars:

- Full length 72 character lines and 24 line screen
- "Semi-ASR" operation by typing into 255 character buffer while receiving
- Pretype the entire 1728 character screen
- Two programmable HERE IS messages plus CW ID
- Keyboard Operated Switch (KOS) for automatic TX/RX control
- Bright/dim display of RX/TX text
- Labeled controlled keys plus on-screen status line for easy operation
- All three modes—CW, Baudot RTTY, and ASCII Computer code
- 1-175 wpm CW; 60, 66, 75, 100, 133 wpm Baudot; 110, 300 baud ASCII
- Word wrap-around, Unshift On Space, Synchronous Idle
- Edit as you type with Word Mode
- High performance external demodulator rather than built-in compromise
- Internal Loop Supply and Motor control for full TTY machine compatibility
- Solid state RTTY Loop interface; both cathode and grid-block CW outputs
- OHAL one year warranty and ten years' experience in RTTY





LOOK FOR THE BEST or THE MOST ECONOMICAL ... WE HAVE BOTH!

* Prices for U.S. customers purchasing complete systems as specified in our catalog. Write for our complete catalog for detailed specifications and other system combinations. Prices and specifications subject to change without notice.

AL

HAL COMMUNICATIONS CORP. Box 365 Urbana, Illinois 61801

For our European customers, contact: Richter & Co. D3000 Hannover 1 • Transradio SA, 6816 Bissone/Lugano • Radio Shack Ltd., London NW6 3AY • Erik Torpdahl Telecom, DK 3660 Stenlose Denmark

LETTERS

R/CERS UNITE

I wish to express some opinions in regard to the recent FCC deregulation of the 6-meter band.

In a band use proposal, in Looking West, I was shocked to note the complete lack of consideration given to the radiocontrol enthusiast.

As I am sure you know, 53.1, 53.2, 53.3, 53.4, and 53.5 MHz are actively used by amateur radio operators for R/C purposes. Commercial as well as kit equipment is manufactured using these standard R/C frequencies.

Bill Pasternak WA6ITF mentioned in one of his follow-up reports that few if any negative comments were received by him regarding the 6-meter band proposal. Since these 6-meter frequencies are used by amateurs in R/C clubs throughout the United States, a change of this sort would not be welcome.

Further, the Academy of Model Aeronautics, the major R/C organization in the United States, also recognizes the present 6-meter frequencies as standard amateur assignment. I recommend that amateurs not interested in R/C work at least consider those that are.

It is unfortunate that many amateurs interested in R/C do not have interests in other modes of emission. This being the case, it is difficult to find out what is going on and what is being proposed. But, when we think about it for a minute: When was the last time any major amateur publication had any coverage on radio control?

Norman W. Pedersen KB6KQ **Bellflower CA**

HAVE A STROKE!

This letter is addressed to all the kooks who have nothing better to do than QRM the traffic

On August 21, 1980, my OM, W1GMA, suffered a massive stroke at 6:00 am Costa Rica time. Living way out in the country, we do not have a telephone.

None of our near neighbors has a phone. It is four miles by road to the nearest phone.

My husband, "Doc," is a large man and I was unable to move him from the bathroom floor where he was unconscious. I hastily threw blankets over him to keep him warm and ran to the ham shack, I called in a triple break on 14313 where Dick KV4IJ was net control.

Dick said, "The person calling break break break...Do you have an emergency?"

I said, "You better believe it, Dick."

I identified and said that I thought my husband had just had a stroke and I had no phone. Could he raise someone in Costa Rica to get an ambulance for me? I gave instructions for the way to my home and within a half hour TI4FHC arrived followed by an ambulance.

This, my friends, is what ham radio is all about! Talk about service? I probably couldn't have done so well with a phone with my lousy Spanish.

I regret that the stroke was so massive that there has been little hope that I will ever regain the beautiful man I had the day before, but he is now at Walter Reed Army Medical Center and getting the best possible therapy. I have returned to Costa Rica temporarily, after a month in Washington. I will return to the states from time to time to check on his progress. When he is well enough, we will both return here to live the lovely life we have.

My profound gratitude to the 14313 nets, to TI4FHC, and to all who assisted in this ordeal. To the K4 who insists on operating 1/2 kHz above the net: HAVE A STROKE!

> Kayla Hale W1EMV/TI5 Alajuela, Costa Rica

APPLIANCE USERS

With regard to the letter from Alan Davis KB7HM and Wayne's reply, "Let's hear it for the codefree, theory-free license,' December, 1980, 73 Magazine, I must agree that most modern day hams are appliance users.

With the state-of-the-art what it is, how many hams have the laboratory test equipment to produce commercial-quality ham equipment? It is cheaper to purchase the store-bought equipment, even if one could locate the components to build good ham equipment.

However, I cannot quite go along with the idea of the codefree, theory-free ham license. Eleven meters speaks against such a concept. Throughout the years, hams have been admired and respected for the effort that they were willing to put forth in order to obtain a ham license. Most hams do not regret having expended that time and effort. Of course, there always has been, and always will be those who want something for nothing, and this type of person keeps on demanding more. As a compromise to these something-for-nothing demands, I would like to offer the following suggestions.

Leave the frequency allocations for both CW and phone exactly as they stand at the present time. Those who wish to operate nothing but phone could be granted a code-free! theory-free license, which would allow them full phone privileges in all presently established phone bands. This could be handled in the same manner CB licenses are handled.

Those people who desire to upgrade their status from appliance user to radio operator and still retain full phone privileges would be required to pass the following code tests:

5-wpm code speed for operation in the Novice class CW bands.

13-wpm code speed for operation in the General class CW bands.

15-wpm code speed for operation in the Advanced class CW

20-wpm code speed for operation in the Extra class CW

All code tests except the 20-wpm test to be given by a certified volunteer examiner, being at least one grade above the person being examined. The 20-wpm code test should be administered only at a field office of the FCC. This proposition would take a lot of the work load off of the FCC and give them more time and money to chase rule violators, jammers, bootleggers, etc.

Many people who would like to become hams but have never been willing to buckle down and earn the license will probably find this stupid idea very appealing. However, I doubt that very many already licensed hams will find much appeal in this idea.

I know that if this proposal was to be carried out, it would not cure 100% of ham radio's ailments. However, it would give the freeloaders something for nothing and still leave something to be gained for those who were willing to expend a little bit of time and effort. Regardless of what a few people may try to lead us to believe, CW is by no means dead, and it still has its place in the radio hobby.

> Verle D. Francis W6SZF McCook NE

TREASURE ISLAND

Wayne, I enjoy your magazine now as I have for 15 years. No, your editorials are not too long for some of us, the mixture of nostalgia and modern topics blends into an interesting few minutes of reading.

Yes, at Treasure Isle in 1942-43, I did carve W6ECB into one of the desks that you apparently sat in at a later date and I was amazed that you copied several of the calls to remember 30 or so years later in one of your writings.

Like you, I joined the Navy in early 1942, took an accelerated EE (without calculus) course at the University of Houston, on to T.I., then to New London for sub school where I was detained for 18 months to teach code to some of the "90-day wonders"! I went to the South Pacific on the Green Hornet AS-23 sub tender. and had a few rides on the USS Archer Fish before ending the war In the Subic Bay! We heard stories about the USS Drum but we also had our hands full in the China Seas and I can't remember feeling necessarily sorry for

Amateur radio (W6ECB, licensed in 1934) has given me many friends, a Navy way of life, many hours of pleasure, many dollars spent, and many (40) years of married bliss (because I was home).

I agree that we must get more

DEN® PCS

AZING THE FRONTIER OF



CROCOMPUT **MMUNICATIONS**



2-METER FM TRANSCEIVER

COMMERCIAL GRADE





INTRODUCTORY PRICE

EE TOUCH-TONE®

COMPARE THESE FEATURES WITH ANY UNIT AT ANY PRICE

SUPERIOR

- · 8 MHZ FREQUENCY COVERAGE, INCLUDING CAP/MARS BUILT IN: Receive and transmit 142.000 to 149.995 MHz in selectable steps of 5 or 10 kHz.
- COMPARE

 SIZE: Unbelievable! Only 6¾" by 2¾" by 9¾". COMPARE!

 MICROCOMPUTER CONTROL: All frequency control is carried out by a microcomputer
- MUSICAL TONE ACCOMPANIES KEYBOARD ENTRIES: When a key is pressed, a brief musical tone indicates positive entry into the microcomputer.
- · PUSHBUTTON FREQUENCY CONTROL FROM MICROPHONE OR
- PANEL: Frequency is selected by buttons on the front panel or microphone. 8 CHANNEL MEMORY: Each memory channel is reprogrammable and stores the frequency and offset. Memory is backed up by a NICAD battery when power is removed
- power is removed.

 INSTANT MEMORY 1 RECALL: By pressing a button on the microphone or front panel, memory channel 1 may be accessed immediately.

 MEMORY SCAN: Memory channels may be continuously scanned for quick location of a busy or vacant frequency.

 PROGRAMMABLE BAND SCAN: Any section of the band may be scanned in the scannel band has been supported by the scannel in the scannel band has been supported by the scannel in the scannel band has been supported by the scannel in the scannel band has been supported by the scannel band by the scannel band band by the scannel band by the sc

- DISCRIMINATOR SCAN CONTROL (AZDEN EXCLUSIVE PATENT): The scanner stops by sensing the channel center, so the unit always lands on the correct frequency. COMPARE this with other units that claim to scan in 5-kHz stops.
- steps!

 THREE SCAN MODES WITH AUTO RESUME: "Sampling" mode pauses at busy channels, then resumes. "Busy mode stops at a busy channel, then resumes shortly after frequency clears. "Vacant" mode stops at a vacant when signal appears. If desired, auto resume may be
- prevented by pressing one button COMPARE!
 REMOTABLE HEAD: The control head may be located as much as 15 feet away from the main unit using the optional connecting cable COMPARE!

- · PL TONE OSCILLATOR BUILT IN: Frequency is adjustable to access PL
- · MICROPHONE VOLUME/FREQ. CONTROL: Both functions may be
- adjusted from either the microphone or front panel.

 NON-STANDARD OFFSETS: Three accessory offsets can be obtained for CAP/MARS or unusual repeater splits. CAP and Air Force MARS splits are
- 25 WATTS OUTPUT: Also 5 watts low power to conserve batteries in portable
- GREEN FREQUENCY DISPLAY: Frequency numerals are green LEDs for
- superior visibility.

 RECEIVER OFFSET: A channel lock switch allows monitoring of the repeater
- · SUPERIOR RECEIVER: Sensitivity is better than 0.28 uV for 20-dB quieting and 0.19 uV for 12-dB SINAD. The squelch sensitivity is superb, requiring less than 0.1 uV to open. The receiver audio circuits are designed for maximum intelligibility and fidelity. COMPAREI

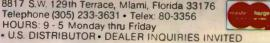
 ILLUMINATED KEYBOARD: Keyboard backlighting allows it to be seen at
- · TRUE FM, NOT PHASE MODULATION: Transmitted audio quality is optimized by the same high standard of design and construction as is found in the receiver. The microphone amplifier and compression circuits offer intelligibility
- second to none.

 OTHER FEATURES: Dynamic microphone, built-in speaker, mobile mounting bracket, external remote speaker jack (head and radio) and much, much more. All cords, plugs, fuses, microphone hanger etc. included. Weight: 6 lbs.

 ACCESSORIES: CS-ECK 15-foot remote cable... \$35.00. CS-6R 6-amp accesser supply... \$59.95. CS-AS remote speaker... \$18.00. CS-TTK touchpower supply . . . \$59.95. CS-AS remote speaker . . tone* microphone kit (wired and tested) . . . \$39.95.

AMATEUR-WHOLESAL **FRONICS** ORDER NOW TOLL FREE

8817 S.W. 129th Terrace, Mlami, Florida 33176 Telephone (305) 233-3631 • Telex: 80-3356 HOURS: 9 - 5 Monday thru Friday



CREDIT CARD HOLDERS MAY USE OUR TOLL FREE ORDERING NUMBER.

AWARDS

Bill Gosney WB7BFK Micro-80, Inc. 2665 North Busby Road Oak Harbor WA 98277

This week I received a very nice letter from Lynn Hansen KAOCLQ who represents the Central Iowa Radio Amateur Club. In her letter Lynn provided me with the details of their new award entitled the Tallcorn DX Award.

TALLCORN DX AWARD

Applicants wishing to meet the requirements of this DX award program must confirm contact with three or more members of the Central Iowa Radio Amateur Club. While there are no band or mode restrictions. there is the need for complete and accurate logbook information for each contact made. This DX award is issued free, but, applicants are asked to submit a large business-sized SASE and 50 cents to defray cost of postage.

The members of the Central Iowa Radio Amateur Club are active in various modes of operation. You may find them on CW, phone, RTTY, and SSTV. Should you wish a single-band or specific mode qualification, I suggest you write the club directly and arrange a roster of the membership and at the same time arrange a schedule with a few of the operators.

Inquiries may be directed to the Central Iowa Radio Amateur Club, PO Box 39, Marshalltown IA 50158.

WORKED ALL LYNCHBURG LADIES AWARD

The Lynchburg Amateur Radio Club announces the availability of a new piece of "wall paper." This award, the Worked All Lynchburg Ladies Award, may be earned by working three YL members of the Lynchburg Amateur Radio Club. If you think that's difficult, sympathize with Lynchburg area amateurs. They must work five Lynchburg Ladies on modes other than repeater operation.

This award is available at no charge. The applicant should submit the usual logbook information and it would be advisable to enclose a small donation to offset any postage expense. Submit your entry to Rachel

Bush, 1109 Dandridge Drive, Lynchburg VA 24501.

73 MAGAZINE AWARDS PORTFOLIO

If readers are still seeking copies of our detailed awards program, find your September and October, 1980, back issues, as all nineteen award incentives for both the domestic and DX award hunters are listed there. Each was designed to be the ultimate In operating achievement. Back issues of the September and October, 1980, editions are available by writing or calling our Bookstore.

SWISS BEAR AWARD

The New Bern Amateur Radio Club is sponsoring the Swiss Bear Award. This award will be given for working 3 different amateur stations in the New Bern area within the period of October 23, 1980, and October 23, 1981.

Extracts from logs for QSOs during this period, along with an SASE, or in case of DX stations two IRCs, should be sent to: New Bern Amateur Radio Club, Inc., PO Box 2483, New Bern NC 28560.

The Award consists of a certificate depicting the Swiss Bear, symbol of both Bern, Switzerland, and New Bern, North Carolina, and stating that the station has met the requirements for this award.

Glancing at my wall full of DX awards, it's staggering how much investment is represented just in postage costs to gather the required QSL cards to qualify for these achievements. Just as a quesstimate, I must have spent well over a thousand dollars in IRCs and greenbacks over the past three or four years. Well, the expenses for stateside confirmation aren't much better. Finally, however, we are pleased to learn of a new stateside QSL service that promises to relieve much of the formal expense in getting the job done. Known as the US QSL Service, it is founded and managed by N7BMY and KB7JW, both of Mulino, Oregon.

US QSL SERVICE

Can you believe it? One address for all your domestic QSLing, both incoming and outgoing, for all ten call districts, including Alaska and Hawali? Unbelievable, you say!

Available now to all licensed amateurs in all fifty states, the service uses professional file clerks to ensure accurate. speedy, and ongoing QSL handling. Emphasis is placed on hiring the disabled, people who want to be self-sufficient but need an opportunity to do so. The service asks for a very minimal 25¢ for each incoming batch of up to 20 QSL cards. This covers wages and operating costs incurred in processing the correspondence.

In comparison, to show how the service can be of benefit to all of us, consider the present cost of sending twenty QSL cards. At 10¢ each, you'd spend \$2.00 in postage alone. In addition, you have to look up all twenty addresses, which can be difficult, expensive, and more or less frustrating after you go through a stack of cards. Chances are some of the contacts were new calls, not yet listed in the Callbooks, or perhaps a new address has not yet been inserted in the present address listing. Need we say more? Now, to send these same QSL cards to the US QSL Service costs you up to 85¢ (30¢ postage, 30¢ on two SASEs, and 25¢ handling charge). Think of it this way: You have to only lick three or four stamps instead of 20!

Who are the founders and



Switch it...
tune it...
load it...
measure it...
send it...with
Heathkit
amateur
gear



Low SWR and maximum radiation are yours with the SA-2040 2 kW Antenna Tuner.

Measure power and SWR with the HM-2141 Dual Meter VHF Wattmeter you build yourself.

No matter what you are doing to your signal, Heath has the amateur gear to help you do it better....and to save you money, too. Heath is your onestop headquarters for accessories, antennas and complete, build-it-yourself rigs. And they're all backed by the more than 200 hams at Heath.

The new Heathkit Catalog describes one of the most complete selections of ham gear anywhere. You'll also find the latest in home computers, fine stereo components, color TV's, precision test instruments and innovative electronics for your home...all in easy-to-build, money-saving kits.

It's one catalog you don't want to be without. Write for your free copy today or pick one up at your nearest Heathkit Electronic Center.

The easy-to-build Cantenna™ Dummy Load reduces QRM during tune-up.



Send smooth, easy-to-read CW with the Heathkit HD-1410 Electronic Code Keyer.



Write to Heath Company, Dept. 011-754 Benton Harbor, MI 49022. In Canada, write Heath Co., 1480 Dundas Highway East, Mississauga, Ontario L4X 2R7.

VISIT YOUR HEATHKIT STORE

In the U.S. and Canada, visit your nearby Heathkit Electronic Center where Heathkit Products are displayed, sold and serviced. See the white pages of your phone book. In the U.S., Heathkit Electronic Centers are units of Veritechnology Electronics Corporation.



Switching antennas is easy with the low-priced SA-1480 Remote Coax Switch.

Heathkit

REVIEW

YAESU FT-707 HF TRANSCEIVER

Checked any equipment prices lately? When it comes to equipment, hams have never been able to get so much quality and performance for so little money. The new Yaesu FT-707 HF transceiver is a good example. It offers features and performance equal or superior to top-dollar rigs of a few years ago. Today, the FT-707 is one of Yaesu's least expensive rigs. It says a lot for the state of the art when a relatively inexpensive transceiver offers the features this new Yaesu does. Let's take a good look at it.

The FT-707 is similar in size to rigs like the Kenwood TS-120S, the Icom IC-701, and the Atlas 150. It covers all present and planned bands between 80 and

10 meters, including the new WARC bands. The bandswitch itself has a very precise feel, clicking smoothly into place, rather than thunking noisily as do bandswitches on many other rigs. Just to the right of the bandswitch is the vfo knob which also seems to have been engineered for the proper feel.

Yes, the 707 has the digital frequency readout that we now take for granted on high quality gear, but it also offers a well-calibrated and easy-to-read analog display, useful when the companion external vfo and memory unit is in use. Just above the vfo knob are four status LEDs, telling which vfo is in use, if the marker generator is switched on or off, and whether a crystal-controlled frequency has been selected.



The Yaesu 707 line.

The display that attracts the most attention is the front-panel meter, which is a multi-segment bar-type LED display. The lower-value segments glow green, higher readings are yellow, and the highest readings show red. This display does more than impress your friends. It allows you to keep tabs on signal strength, relative power output, and alc level.

Whether LED displays are really better than regular meters has been a subject of much debate lately. For the purposes it serves on the 707, the LED display works admirably, particulary in mobile installations where a traditional meter would be difficult to read while maintaining safe operation of a vehicle.

Other goodles on the front panel include an effective noise blanker, an i-f shift control, a 25-kHz marker generator, VOX controls, an RIT control, and an eight-conductor microphone plug that permits scanning from the mike if the rig is equipped with the FV-707DM external vfo. Also worth mentioning are the rf gain control, fast/slow ago switch, and fixed-channel operation switch. Along with the usual antenna, key, and power connectors, the rear panel sports an rf output jack for use with transverters, and sockets for the external vfo and accessories. Yaesu has managed to squeeze a lot into a small package!

Hands-On

Unpacking a new rig and wiring it into the ham station is an activity that most hams enjoy, and the hams at 73 are no exception! We had the 707 and its accessories wired to ground, power, and our Alpha 374 amplifier in no time at all. The human engineering that went into this rig is obvious; few other rigs we've seen have interfaced with such ease. Like the Icom 701, this rig has a relay box that is necessary if you plan to use both an amplifier and the external vfo. Even if you will only use an amplifier, this accessory is worth purchasing; it makes interfacing much simpler.

As soon as the rig was in place, the manual read, and basic operating parameters checked, we put the rig through the infamous 73 wringer. We connected the 707 to our Drake DL-1000 dummy load and


checked the power output in the CW mode. A Bird wattmeter confirmed Yaesu's claim of full output on all bands. Our sample put out 100 Watts ±10%, with highest output on 80 and 20 meters, and lowest on 40 and 10 meters. Several other rigs we have tested have dropped by as much as 50% on 10 meters. The Yaesu's performance is admirable.

While we had the 707 on the dummy load, we checked out Yaesu's protection circuits. Like most of its solid-state brethren, the FT-707 finals are protected with a high swr shutdown device. As the swr climbs, the rig automatically reduces power to protect itself. Many rigs carry this to a fault, and almost any swr at all on the line causes a significant reduction in power output.

Yaesu's engineers seem well acquainted with the real world, and they designed the 707 to shut down only slightly at 2:1 or lower. Limiting action is heavy at 3:1 or higher, shutting the output down to a small percentage of its capabilities. This is a sensible arrangement, since many hams operate their equipment into transmission lines with moderate standing wave ratios. Further, a defect in the feedline or an improperly set coax switch will probably cause the swr to go much higher than 2:1. In short, the FT-707's ability to protect its expensive output devices is hardly curtailed, yet the annoying side effects of such protection have been mercifully banished.

Other protection circuits include a temperature-controlled fan and a thermal shutdown circuit. The instruction manual recommends a key-down period of no longer than 30 seconds, but we wanted to see how well the 707 protects itself, so we left it key-down for several minutes. Sure enough, the fan came on after a minute or so, and continued to run after switching over to receive. Having the fan run until the finals cool off is an excellent idea. Unfortunately, our unit was cursed with a noisy fan which rattled in a most aggravating manner. This was a problem peculiar to our sample, and it shouldn't be encountered in other 707s.

During normal operation the fan never came on at all, confirming that the fan is only a safety feature; the rig has



Thanks for your interest in our KT-34A. We're glad to have tickled your curiosity. The KT-34A is a very special antenna, representing the first significant step forward for tribander design in 20 or more years. It is made for the amateur and the equipment of today, and advanced enough to meet the challenges of the future.

What makes the KT-34A so different from a conventional tribander? Basically, the traps, coils, and capacitors have been discarded in favor of lossless linear-loading and Hi-Q air capacitors, all composed of aluminum tubing! These allow the KT-34A to handle 4KW PEP at an unusually high level of efficiency. The linear loading also makes full 1/4-wave elements possible on 10 and 15 meters, and brings 20 meters much closer to the desireable 1/4-wave than any conventional tribander (the sketch below shows the remarkable metamorphosis of the KT-34A design).

Two driven elements are employed to make the KT-34A unusually broadbanded (a concept applied to most KLM antennas). VSWR and performance remain nearly constant across each of the three bands (see the VSWR charts). A KLM balun is supplied to allow direct feed from your 50 ohm coax.

Structurally, the KT-34A is built tough. No boom support is required. All the aluminum, including the boom, is strong weather resistant 6063-T832 alloy. All the hardware is stainless steel except for the mounting U-bolts. Virtually indestructable Lexan insulators support the elements and insulate them from the boom. Rotation is possible by most any ham rotor. Wind balance and wind survival are excellent. Boom length is only 16 feet.

To meet your future needs, the KT-34A is easily expandable. The KT-34XA Upgrade Kit, which adds two new elements and doubles the boom length, produces substantial increases in performance. Your KT-34A cannot become obsolete!

A great deal of thought and care has gone into the design of this antenna. It's not just another "me too" tribander, but one developed from modern techniques, materials and engineering. We hope you will give it a try.

We know you won't be disappointed . . .

KT-34A SPECIFICATIONS

Frequencies of operation:

14.0-14.350 MHz

21.0-21.450

28-29.750

Gain: 7 dBd ± .3 dB across each band

F/S: 30 dB F/B: 20 dB

Feed impedance: 50 ohms with balun supplied

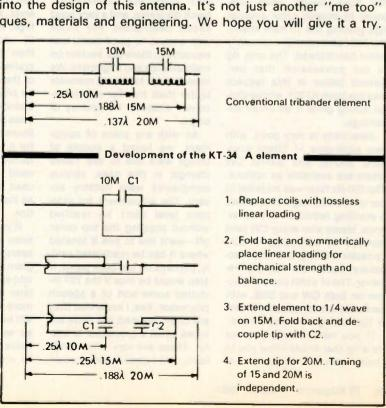
Power rating: 4KW PEP Boom: 16 ft. x 3" O.D. Mast: for 2" O.D. (standard) Element length: 24 ft. average

Turning radius: 16 ft. Wind area: 6 sq. ft. Wind survival: 100 MPH

Suitable Rotors: TR-44, Ham "M", HD-73,

KR-400, etc. Price: \$389.95

KLM P. O. Box 816, Morgan Hill, CA 95037





The FRB-707 relay box.

enough heat-sink area to dissipate the heat produced in normal operation. We never pushed the finals hard enough during any of our tests to cycle the thermal shutdown device.

On the Air

Operating the 707 is a pleasant and rewarding experience. Its no-tune-up design permits instant operation. Adjust the mike gain on SSB or the carrier level for CW to proper levels as indicated on the front-panel meter, and you are ready to go! Hams who have never operated a solid-state rig are in for an agreeable surprise.

While searching for DX on 20 meters one night, I noticed that tuning in individual signals seemed relatively easy with the 707. Sure enough, when compared to several other popular rigs gracing the 73 ham shack, the 707 came up with noticeably wider bandspread. The only rig in our possession that performed better in this respect was the Icom IC-701, whose digital tuning gives it an unfair advantage

Selectivity Is very good, with two eight-pole i-f filters standard, 600-Hz and 300-Hz CW filters are available as options. The 350-Hz filter was installed in our unit; switching it in provides a startling reduction in interference. Hams who enjoy CW (and Novices in particular) should consider a sharp CW filter necessary equipment for any receiver. The i-f width control is active on both CW and SSB, with performance comparable to other rigs having a similar control.

If you have always yearned for a rig that would allow you to check into an 80-meter AM phone net, or check out the action on 10-meter AM, you are reading the right review! Seriously, with the high level of Interest in converted CB equipment, the AM feature allows entry into a world that is denied to owners of many other modern transceivers.

The quality of the manual also bears mention. For whatever reason, manuals for Japanese ham gear do not enjoy a particularly good reputation among hams in the USA. Well, I'm pleased to report that this is one of the good ones. While obviously written by someone for whom English is a second language, the instructions are perfectly clear and understandable.

Servicing information is pretty good, too. We are provided with complete schematics, block diagrams, and a very good circuit description. For those with access to good basic test equipment, there is a section on maintenance and alignment. We haven't seen too many manuals better than this for any transceiver, whatever its country of origin.

As with any piece of equipment, we found a couple of things we'd like to see Yaesu change; in this case, serious complaints were notably absent. The adjustment for sidetone level can't be reached without popping the top cover off-we'd like to see it located where it can be readjusted easily, perhaps on the back panel. It also would be nice if the 707 included some sort of a speech processor. Yes, I know that they are often misused, but there are times when a processor is useful. These are very minor problems, and I almost wish I could find more to gripe about, but I can't!

Power Supply

The matching FP-707 12-volt power supply would be a welcome addition to any shack. Regulation is very tight even under full load and the supply runs quite cool. (Except when testing the rig's protection circuits!) There is one feature of this supply that I was very pleased to discover. When you spend \$150 on a power supply, you want to be able to get a lot of use out of it. Most supplies designed to match a specific rig have a special cable permanently attached and there is no way to use the supply to power anything else unless you tear into the case and add your own connectors. Yaesu has solved this aggravating problem by putting two multi-way connectors on the back of the supply, in addition to the cable that goes to the FT-707. These connectors are in the main output circuit and can provide the full supply current output, which is 20 Amps intermittent. Thanks, Yaesu! The power supply is also provided with a front-facing speaker, which performs well for a speaker of its size.

FV-707DM External Vfo

The FV-707 is a truly unique accessory; it changes the whole character of the rig. It resembles a traditional remote vfo in that it allows split-frequency operation, but there the resemblance ends. Measuring only one inch high, the FV-707 is designed to fit underneath the rig rather than beside it, and once installed it seems to become part of the rig itself. The FV-707 can be programmed to store 12 frequencies in its internal memories. Install two AA cells and those frequencies will be held for a year, even when power is turned off! This eliminates the need to buy crystals for oftenused frequencies, and it allows an incredible flexibility of operation

If you are a DX hound, you can scan up and down the band, searching for pileups, and program the frequency of a pileup into each memory, to be recalled later at your whim. If nets are more your cup of tea, the FV-707 will help you keep track of those as well, Indeed, the uses for these memories are limited only by your imagination!

The FV-707 also allows you to scan up and down the band electronically. On the front of the unit are three buttons, marked Up. Down, and Fast. The first two are self-explanatory, and the Fast button works in conjunction with the other two. Normal scan rate is one kHz per second; push the Fast button at the same time as the Up or Down button and the rate increases to 10 kHz per second. With the optional YM-35 microphone, frequency scanning can be accomplished in the same manner using switches mounted on top of the microphone.

FC-707 Antenna Tuner

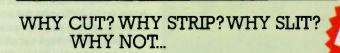
Designed specifically to complement the FT-707, the matching antenna tuner is a compelling little box. Once you have an FT-707 in your possession, the matching tuner is hard to resist. It sports a lighted meter that keeps track of power output with reasonable accuracy, as well as serving as an swr meter. An unusual but extremely handy feature of this tuner is the builtin dummy load, switch-selectable from the front panel.

As far as the actual tuning circuit goes, it is important to real-Ize from the start that this tuner doesn't Intend to compete with the larger and much more expensive tuners on the market. Maximum power-handling capability is 150 Watts, and the tuner will only tune coax lines; there is no provision for randomwire tuning.

Still, the tuner performs its intended job well, which is reducing swr on coax lines. Just for fun, we tried tuning up a 15-meter dipole on 40 and 10 meters, and the FC-707 handled the job easily. Naturally, such a lash-up didn't work very well, but it did show off the tuner's capabilities! This little tuner should serve well in both mobile and home installations.

Conclusions

Either on its own, or with its accessories, the Yaesu FT-707 is a truly competent piece of equipment. If you are a compulsive knob twirler, you'll find the digital features of the external vfo impossible to resist. If your quest is for solid performance on both SSB and CW, the 707 offers that, too. Its extremely compact dimensions make it an obvious choice for mobile installations, yet the front-panel layout



AWG 30 Wire

• .025" Square Posts

• Daisy Chain or Point To Point

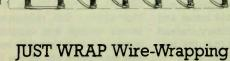
 No Stripping or Slitting Required ...JUST WRAP TM...

• Built In Cut Off

• Easy Loading of Wire

• Available Wire Colors: Blue, White, Red & Yellow

U.S.A., FOREIGN PATENTS PENDING



traditional Wire-Wrapping



I	JUST WRAP TOOL WITH ONE 50 FT. ROLL OF WIRE						
ı	COLOR	U.S. LIST PRICE					
ı	BLUE	JW-1-B	\$14.95				
۱	WHITE	JW-1-W	14.95				
ı	YELLOW	JW·1·Y	14.95				
1	RED	JW·1·R	14.95				
ı	REPLACEMENT ROLL OF WIRE 50 FT.						
ı	BLUE	R·JW·B	\$ 2.98				
1	WHITE	R·JW·W	2.98				
	YELLOW	R.JW.Y	2.98				
	RED	R-JW-R	2.98				
	JUST WRAP-UNWRAPPING TOOL						
		TUW-1	\$ 3.49				





OK MACHINE & TOOL CORPORATION 3455 CONNER ST., BRONX, N.Y. 10475 (212) 994-6600/TELEX 125091

MINIMUM BILLING \$ 25.00/ADD SHIPPING CHARGE \$ 2.00/NEW YORK CITY/STATE RESIDENTS ADD APPLICABLE TAX.



Heathkit's IM-5228 VTVM.

is such that it will be just as comfortable in a home station. If you have any interest in the new generation of compact, solidstate transceivers, this new Yaesu deserves your attention.

For further information, contact Yaesu Electronics Corp., 6851 Walthall Way, Paramount CA 90723. Reader Service number 485.

> Paul Grupp KA1LR 73 Staff

HEATHKIT® MODEL **IM-5228 VTVM**

When I talk to hams who are thinking of buying a test meter, they invariably seem determined to get one of the fancy new digital meters. Now don't get me wrong, I don't have anything against digital meters; it's just that they aren't necessarily the best meter for everybody, particularly if the budget only allows for one meter. Digital meters are not much help when you are trying to interpret a fluctuating reading, and, of course, they tend to be more expensive then a comparable analog meter.

Recently, while shopping for a new meter for the 73 ham shack, I came across an old friend, the Heathkit IM-5228 VTVM. This VTVM is hardly new to the market; in fact, I think it has been around a lot longer than I have! But that's just what makes it interesting. After all these years, it's still one of the best test equipment values on

The 5228 is a bench-type VTVM. It comes with a gimbled swivel mount that allows easy reading of the meter, no matter where you place the VTVM. A slightly more compact version of the same VTVM is available from Heath for 10 dollars less. Since the bench unit has all its controls on the front panel and also has a larger meter movement, we opted for that model.

The 5228 measures dc and ac volts and Ohms, and does so on enough scales to allow easy interpretation of any reading. I won't bore you by repeating all the specs here, since they're available in any Heathkit catalog, but I'll list a few to give you an Idea of this meter's parameters

The voltmeter section's ranges extend from 1.5 volts fullscale up to 1500 volts full-scale In seven ranges each for ac and dc. Maximum voltage capability can be extended to 30 kV with an Inexpensive accessory probe. Input resistance is 11 megohms on all ranges, permitting accurate in-circuit tests without loading things down. The ohmmeter section will measure 0.1 Ohm to 1000 megohms in six different

The IM-5228 is capable of extremely accurate measurements, but final accuracy depends on how carefully the kit-bullder calibrates his unit. Any test instrument will need recalibration from time to time, and the Heathkit people are quick to point out that one of the advantages of kit-built instruments is the owner's familiarity with the unit. This familiarity encourages the owner to periodically check the accuracy of his meter and align it when necessary, Instead of blindly hoping that the factory calibration is still good.

The basic \$69.95 kit uses two tubes, which means that the VTVM must be warmed up before use. A conversion kit is available which replaces the vacuum tubes with solid-state devices. We couldn't resist that convenience, so we ordered the conversion kit at the same time as the VTVM.

Construction

Assembly was straightforward and enjoyable. As is usual with Heathkit products, the instructions were clear and easy to follow. Parts identification was easy with the life-sized pictorial provided. The VTVM took about fourteen and a half hours to put together, working at a leisurely pace.

A few minor points should be kept in mind during assembly. Be aware that when directions indicate that a certain number of wires must be present at a soldering point, any wire passing through that point is counted twice: once entering and once leaving. Realizing this may save you a frantic search for something else to add to that connection!

The hookup wire provided was only just enough to do the job. If you cut your leads too long, you may run out. Also, the wire provided was all the same color. Different colors would have made it easier to check connections. Only one error was discovered in our assembly manual: On page 18, wires from lug 4, not lug 3, are to be left free.

It was extremely satisfying to find the VTVM working perfectly the first time it was plugged in. However, the solid-state modification was yet to come. If you plan to Install this modification. It is simplest to do it during the inItial assembly. The installation is not complicated, but it does require the desoldering and removal of several components. The modification took only a few minutes and the VTVM acquired no problems along with its new solid-state devices. Again, the unit worked immediately upon being plugged in! Construction was easy and the instructions were good. Even a novice kit-builder should have no problems with this one!

The Heathkit IM-5228 VTVM Is an old friend in an attractive new cablnet. Hams looking for a high-quality but reasonablypriced voltage and resistance meter will find that this meter still represents one of the best values on the market.

Additional information is available from the Heath Company, Benton Harbor MI 49022. Reader Service number 486.

> Alyson Grupp N1BEJ 73 Staff

KANTRONICS VARIFILTER

If you've never used an active audio filter to ald reception of signals, you ought to try the Kantronics Varifilter to improve your listening pleasure. What is a Varifilter? Good question. It's a variable filter with variable frequency and bandwidth, and it allows you to select a peak or a notch mode.

Suppose you are an avid CW operator who likes to dig out the weak ones in a pileup. Maybe your receiver is not quite up to par in terms of its i-f selectivity, and you're limited to a minimum bandwidth of, say, 800 cycles. If the big guns also happen to be trying to work the same station you are and their S9+ signals



Kantronics' Varifilter.

AMATEUR RADIO QSL's ...



NOW READY!

ONLY BOOK!

US or DX Listings

Here they are! The latest editions. Worldfamous Radio Amateur Callbooks, the most respected and complete listing of radio amateurs. Lists calls, license classes, address information. Loaded with special features such as call changes, prefixes of the world, standard time charts, worldwide QSL bureaus, and more. The U.S. Edition features over 400,000 listings, with over 100,000 changes from last year. The Foreign Edition has over 300,000 listings, over 90,000 changes. Place your order for the new 1981 Radio Amateur Calibooks, available now.

	Each	Shipping	Total
☐ US Callbook	\$17.95	\$2.55	\$20.50
□ Foreign Callbook	\$16.95	\$2.55	\$19.50

Order both books at the same time for \$37.45 including shipping.

Order from your dealer or directly from the publisher. All direct orders add \$2.55 for shipping. Illinois residents add 5%



SPECIAL LIMITED OFFER! **Amateur Radio Emblem Patch** only \$2.50 postpaid

Pegasus on blue field, red lettering, 3" wide x 3" high. Great on jackets and caps. Sorry, no call letters.

ORDER TODAY!

V 61

RADIO AMATEUR II BOOK INC.



Dept. B 925 Sherwood Drive Lake Bluff, IL 60044, USA

Alaska Microwave Labs

PANSISTORS

BFR90	FT5.OGHZ	\$3.00
BFR91	FT5.OGHZ	\$3.50
NEC 02135	FT4.5GHZ	1000
TYP NF 2.7DB N	MAG	1117 500
2DB @2.0GHZ		\$5.00
NEC 64535	FT8.5GHZ	
NF 2.0 DB MAG		ALCOHOL: NAME OF THE OWNER, WHEN
15DB @2.0GHZ		\$14.00
HOTCA	RRIER DIC	DES

MBD 101	UHF	\$1.50			
ND4131	4GHZ NF—5.75DB	\$19.00			
	4GHZ NF-6.5 DB	\$2.00			
CHIRCARACITORS					

1.2,	2.2.	5.3, 4	1.7, 0	. 8
10,	18, 22	2, 27	, 47,	
100,	120,	180,	220,	270,
330,	390,	470,	560,	680,
820,	1000,	1200), 180	00,
3900	8200)		

Approx. 3.5"x5.0"x.010	\$5.50
Approx. 3.5"x5.0x.0312	\$6.50
Approx. 3.25"x5.0"x.0625	\$10.50

FEED-THRU CAPACITORS

1000 Pf Solder Type	\$.50
470 Pf Solder Type	\$.50

DUAL GATE MOSFET

RCA 40673	\$1.

GaAs FETS

MGF1400 NF 2.0DB	
@ 4GH MAG 15DB	\$28.50
MGF1402 NF .8DB	
@ 4GH MAG 18DB	\$75.00

RF-IFI.C.

MWA-110	
111111111111111111111111111111111111111	
RF-IF Amplifier I.C.	
.1 To 400 MC 14 DB Gain Typ	
-2.5 out @ 1DB Gain Compression	
3 Terminal In, Out & Ground	\$7.95
MWA-120	
Same as 110 But 8.2DBM	
Out at 1DB Gain Compression	\$8.40
MWA-130	
Same as 110 But 18DBM	
Out at 1DB Gain Compression	\$8.90
MWA-320	
.1 To 1000 MC 8DB Gain Type	
11.5 Out @ 1DB Gain Compression	
/— 1DB Response Flatness	\$9.70
NE564 PLL	\$7.65
NE592 Video Amp	\$1.75

CHIP RESISTORS

COAX CONNECTORS

BNC Chassis Mount Sq. Flange	\$1.95
BNC Plug for RG-58	\$1.95
SMA Chassis Mount Sq. Flange	\$6.10
SMA 5Chassis Mount Tab Terminal	\$6.75
SMA Plug for RG-58	\$6.75
SMA Plug for RG-174	\$6.75
Type N Chassis Mt. Sq. Flange	\$3.25
Type N Plug For RG-9/RG-8	\$3.75
Type N Double Male	\$7.25

PISTON TRIMMERS

Triko 201-01M .5-3Pf, 1-8Pf, .3-1.8Pf \$2.50



WHAT YOU WANT ASK

ORDERS ARE POSTAGE PAID OD-VISA-MASTERCHARGE

CALL

For the best deal on

- · AEA · Alliance · Ameco · Apple · ASP
- · Avanti · Belden · Bencher · Bird · CDE
- •CES•Communications Specialists
- . Collins. Cushcraft. Daiwa. Den Tron.
- Drake Hustler Hy-Gain Icom IRL KLM
- Kenwood Larsen Macrotronics MFJ
- . Midland. Mini-Products. Mirage. Mosley
- NPC Newtronics Nye Panasonic
- · Palomar Engineers · Regency · Robot
- . Shure . Standard . Swan . Tempo
- •Ten-Tec•Transcom•Yaesu

MARCH SPECIALS

ETO Model 76A 2 kW

TenTec Delta 580 transceiver \$759

NEW YAESU FT-480R allmode 2-meters \$469

KENWOOD TS-830S

transceiver In stock! TEMPO S-1, only \$239 with touchtone \$269

APPLE Disk Based System: Apple II or II Plus with 48k RAM installed. Disk II with controller, RF Modulator; New DOS 3.3.... \$1799

Apple prices include prepaid shipping within continental United States

Erickson is accepting late model amateur radio equipment for service: full time technician on duty

CALL TOLL FREE (outside Illinois only)

(<mark>800) 621-5802</mark>

HOURS: 9:30-5:30 Mon., Tues., Wed. & Fri. 9:30-9:00 Thursday 9:00-3:00 Saturday

COMMUNICATIONS Chicago, IL 60630

5456 North Milwaukee Ave [312] 631-5181 (within Illinois)

OSCAR ORBITS

Courtesy of AMSAT

The OSCAR satellites are subject to atmospheric drag, of course, and the present period of intense solar activity has accentuated the problem. During this period, our sun has been expelling huge numbers of charged particles, some of which find their way into the Earth's upper atmosphere, increasing the density (and thus the drag) there. It is through this region that the OSCARs must pass. OSCAR 8, in a lower orbit than OSCAR 7, is the more seriously affected of the two.

If the drag factor is not considered when OSCAR calculations are performed, long-range orbital projections will be in error. For example, by the end of 1979, OSCAR 8 was more than 20 minutes ahead of some published schedules. The nature of orbital mechanics is such that extra drag on a satellite causes it to move into a lower orbit, resulting in a shorter orbital period. Thus, the satellite arrives above a given Earthbound location earlier than predicted.

Using data supplied to us by Dr. Thomas A. Clark W3IWI of AM-SAT, the equatorial crossing tables shown here were generated with the aid of a TRS-80TM microcomputer. The tables take Into account the effects of atmospheric drag and should be in error by a few seconds at most.

The listed data tells you the time and place that OSCAR 7 and OSCAR 8 cross the equator in an ascending orbit for the first time each day. To calculate successive OSCAR 7 orbits, make a list of the first orbit number and the next twelve orbits for that day. List the time of the first orbit. Each successive orbit is 115 minutes later (two hours less five minutes). The chart gives the longitude of the day's first ascending (northbound) equatorial crossing. Add 29° for each succeeding orbit. When OSCAR is ascending on the other side of the world from you, It will descend over you. To find the

equatorial descending longitude, subtract 166° from the ascending longitude. To find the time OSCAR 7 passes the North Pole, add 29 minutes to the time it passes the equator. You should be able to hear OSCAR 7 when it is within 45 degrees of you. The easlest way to determine if OSCAR is above the horizon (and thus within range) at your location is to take a globe and draw a circle with a radius of 2450 miles (4000 kilometers) from your QTH. If OSCAR passes above that circle, you should be able to hear it. If it passes right overhead, you should hear it for about 24 minutes total. OSCAR 7 will pass an imaginary line drawn from San Francisco to Norfolk about 12 minutes after passing the equator. Add about a minute for each 200 miles that you live north of this line. If OSCAR passes 15° east or west of you, add another minute; at 30°, three minutes; at 45°, ten minutes. Mode A: 145.85.95 MHz uplink, 29.4-29.5 MHz downlink, beacon at 29.502 MHz. Mode B: 432.125-.175 MHz uplink, 145.975-.925 MHz downlink, beacon at 145.972 MHz.

At press time, OSCAR 7 was scheduled to be in Mode A on odd numbered days of the year and in Mode B on even numbered days. Monday is QRP day on OSCAR 7, while Wednesdays are set aside

for experiments and are not available for use.

OSCAR 8 calculations are similar to those for OSCAR 7, with some important exceptions. Instead of making 13 orbits each day, OSCAR 8 makes 14 orbits during each 24-hour period. The orbital period of OSCAR 8 is therefore somewhat shorter: 103 minutes.

To calculate successive OSCAR 8 orbits, make a list of the first orbit number (from the OSCAR 8 chart) and the next thirteen orbits for that day. List the time of the first orbit. Each successive orbit is then 103 minutes later. The chart gives the longitude of the day's first ascending equatorial crossing. Add 26° for each succeeding orbit. To find the time OSCAR 8 passes the North Pole, add 26 minutes to the time it crosses the equator. OSCAR 8 will cross the imaginary San Francisco-to-Norfolk line about 11 minutes after crossing the equator. Mode A: 145.85-.95 MHz uplink, 29.4-29.50 MHz downlink, beacon at 29.40 MHz. Mode J: 145.90-146.00 MHz uplink, 435.20-435.10 MHz downlink, beacon on 435.090 MHz.

OSCAR 8 is in Mode A on Mondays and Thursdays, Mode J on Saturdays and Sundays, and both modes simultaneously on Tuesdays and Fridays. As with OSCAR 7, Wednesdays are reserved for

FREE

UPON

-313

			PORMATION	POR MARCH	OSCAR B	ORBITAL	INFORMATION	POR MARCH	OSCAR 7 O	RBITAL	INFORMATION	FOR APRIL	OSCAR 8	ORBITAL	INFORMATION	FOR APRIL
RBIT •	DAT	E	TIME (GMT)	EQ. CROSSING	ORBIT 0	DATE	TIME (GMT)	EQ. CROSSING (DEGREES WEST)	ORBIT .	DATE	TIME (GMT)	EQ. CROSSING	ORBIT 0	DATE		EQ. CROSSING
28781	1		8114:49	95.4	15225	1	0037:22	67.8	29169	,	0032:21	(DEGREES WEST)			(GMT)	(DEGREES WEST
28793	2		0014:08	80.2	15239	2	8842:89	68.3	29182	2	0126:36	85.4 99.8	15658	1	0122:17	78.8
28896	3		0108:22	93.8	15253	3	9846:56	69.5	29194	2	8825154	83.9	15672	2	0127:03	00.0
28818	4		8887:41	78.6	15267	4	0051:43	78.7	29207	4	0120:09	97.4	15686	3	0131:50	81.2
8831	5		8181:56	92.2	15281	5	8856:38	71.9	29219	-	0019:27	82.3	15700	4	0136:36	82.4
28843	6		0001:14	77.1	15295	6	0141:17	73.1	29232	6	0113:42	95.9	15714	5	0141:22	83.7
0856	7		0055:29	98.6	15369	7	01 06:04	74.3	29244	7	8813:88	80.7	15727	6	0002:57	59.1
8869	8		0149:44	104.2	15323	8	0110:51	75.5	29257	8	0107:15	94.3	15741	7	0007:43	60.3
8881	9		0049:82	89.1	15337	9	0115:38	76.7	29269	9	8886:33	79.2	15755	В	0012:29	61.5
8894	10		0143:17	102.7	15351	10	0120:24	78.0	29282	10	0100:48	92.7	15769	9	9917:15	62.7
8986	11		0042:35	87.5	15365	11	0125:11	79.2	29294	11	0000:06	77.6	15783	10	8822:02	63.9
8919	12		0136:50	101.1	15379	12	0129:58	80.4	29307	12	8854:21		15797	11	0026:48	65.1
B931	13		0036:08	85.9	15393	13	0134:45	81.6	29320	13	0148:36	91.2	15811	12	0031:34	66.3
8944	14		0130:23	99.5	15487	14	0139:31	82.8	29332	14	0947:54	104.8	15825	13	8036:20	67.5
8956	15		0029:42	84.4	15420	15	0001:06	58.2	29345	15	0142:09	89.6	15839	14	8041:86	68.7
8969	16		8123:56	98.0	15434	16	0005:53	59.4	29357	16	8841:27	103.2	15853	15	0045:52	78.8
8981	17		0023:15	82.8	15448	17	8010:48	60.6	29370	17		88.0	15867	16	0050:38	71.2
8994	18		@117:29	96.4	15462	18	0015:26	61.9	29382		P135:42	101.6	15881	17	8855:24	72.4
9006	19		0016:48	B1.2	15476	19	0020:13	63.1	29395	18	8835:88	86.5	15895	18	0100:10	73.6
9019	28		0111:03	94.8	15498	20	2024:59	64.3	29407	19	0129:15	100.1	15989	19	0104:56	74.8
9031	21		0010:21	79.7	15504	21	8029:46	65.5	29420	20	0028:33	B4.9	15923	20	0109:42	76.0
9844	22		0104:36	93.3	15518	22	0034:33			21	0122:48	98.5	15937	21	8114:2B	77.2
956	23		0003:54	78.1	15532	23	0039:19	66.7	29432	22	8022:86	83.3	15951	22	0119:14	78.4
069	24		8858:89	91.7	15546	24	0044:06	67.9	29445	23	0116:21	96.9	15965	23	0124:00	79.6
9882	25		0152:24	105.3	15560	25		69.1	29457	24	8815:39	91.8	15979	24	0128:46	80.8
094	26		0051:42	90.1	15574	26	8848:52	70.3	29478	25	8189:54	95.4	15993	25	0133:32	82.0
187	27		0145:57	103.7	15588	27	0053:39	71.6	29482	26	0009:12	BØ.2	16807	26	0138:18	83.2
9119	28		8845:15	88.6	15602		0058:25	72.B	29495	27	0103:27	93.8	16021	27	0143:04	84.4
9132	29		8139:38	102.1	15616	28	0103:12	74.8	29507	28	0002:45	78.6	16034	28	8004:38	59.9
9144	32		9638:4B	87.0	15630	29	0107:58	75.2	29520	29	0057:00	92.2	16848	29	0009:23	61.1
9157	31		0133:03	100.6		30	9112:44	76.4	29533	30	0151:15	105.8	16862	30	8814:89	62.3
2731	31		0133:03	100.0	15644	31	3117:31	77.6								



26-3001 4K Color

26-1160 Mini Disk.

CAT Modern

\$ DISCOUNT S TRS-80® DEALER A301

REQUEST COMPUTER SPECIALISTS \$360.00 26-1145 RS-232 Board. . 84.00 26-1140"O" K Interface 249 00 26-1171 Telephone Modem. Fast 100 CPS Centranics 730 Printer..... 577.00 Text Quality Centranics 737 Printer.....

1-800-841-0860 Toll Free Order Entry MICRO MANAGEMENT SYSTEMS, INC.

DOWNTOWN PLAZA SHOPPING CENTER 115 C SECOND AVE. S.W CAIRO, GEORGIA 31728 GA. PHONE NO. (912) 377-7120



26-1061 4K I.........\$630.00 26-1062 16K III...........888.00 26-1063 32K III 2-Drives. RS232......2225.00

Largest inventary in S.E. U.S.A.

Immediate Shipment On Most Items



"BRAND NEW"

CHAMPION MESSAGE MEMORY KEYER

Model TE-292

Features:

- State-of-the-Art-CMOS Circuitry
- Choice of Message Storage
- · A. Six 50 character messages
 - · B. Twelve 25 character messages
 - ·C. 27 combinations of message
 - C. programming.
- Records at any speed plays at any speed
- Memory operating LED
- Use for dally QSO or contests

- PLUS:
- Self-completing dots and dashes
- · Both dot and dash memory
- · lambic Keyling with any squeeze paddle
- 5-50 w.p.m.
- · Speed, volume, tone, tune and weight controls
- Sidetone and speake
- Low current drain CMOS battery operation—portable
- · Rear panel Jack for auxiliary power
- · Deluxe quarter-inch jacks for keying and output
- Keys grid block and solid rigs
- . WIRED AND TESTED FULLY GUARANTEED—LESS BATTERY

\$89.95

Features:

Model TE-284

- State-of-the-Art CMOS Circultry
- Three choices of Message Storage
 - -A. Two (50 character each) message storage
 - ·B. Four (25 character each) message storage
 - C. One 50 character and two 25 character message storage
- Records at any speed-plays at
- any speed Memory operating LED
- Use for daily QSO or contests



PLUS: Self-completing dots and dashes

- · Both dot and dash memory
- lambic Keying with any squeeze paddle
- 5-50 w.p.m.
- · Speed, volume, tone, tune and weight controls
- Sidetone and speaker
 Low current drain CMOS battery operation—portable
- Deluxe quarter-inch jacks for keying and output
- Keys grid block and solid rigs
 WIRED AND TESTED FULLY GUARANTEED—LESS BATTERY



MESSAGE **MEMORY KEYER**

Model # TE201

\$69.95

- Features: Advanced CMOS message memory
 Two (50 char each) message
- storage
 Repeat function
 Records at any speed—plays back
- at any speed

 Longer message capacity
 Example send CQ CQ CQ DX de
 W82YJM W82YJM K—then play second message on contact—de WB2YJM QSL NY NY 579 579 Paul
- Paul K Use for daily QSOs or contests

PLUS:

- State-of-the-art-CMOS keyer

 Self completing dots and dashes
 Both dot and dash memory
 lambic keying with any squeeze
 paddle

 5-50 wpm

 Speed, volume, tone, tune and
 weight controls
 Sidetone and speaker
 Low current drain CMOS battery
 operation—portable
 Defuse quarter-inch jacks for keying and output
 Keys grid block and solid state rigs
 WIRED AND TESTED FULLY
 GUARANTEED—LESS BATTERY



Model # TE144

Features: Deluxe CMOS

- **Electronic Keyer** State-of-the-art CMOS circultry
- Self completing dots and dashes
- Both dot and dash memory
- 5-50 wpm
- Speed, weight, tone, volume tune controls & sidetone and speaker
- Semi-automatic "bug" operation & straight keying—rear panel switch
- Low current drain CMOS battery operation-portable
- Deluxe quarter inch jacks for keying and output
 - Wired and tested—fully guaranteed—less battery

MODEL TE133 - same as TE144 with wgt and tone control internal, less semiautokeying MODEL TE122 - same as TE133 less wgt, tune, solid state keying

AT YOUR DEALER OR SEND CHECK OR MONEY ORDER.

Plus \$2.00 S/H NY Res add tax



ELECTRONICS, INC 1106 RAND BLDG. **BUFFALO NY 14203**

Preamplifiers





The famous Palomar Engineers preamplifier has been updated and packaged in an attractive new cahinet

For the SWL there is the P-305 (9-v DC powered) and the P-308 (115-v AC powered) featuring full shortwave coverage, selection of two antennas, 20 db attenuator, 15 db gain control and on-offbypass switch.

For transceivers, the P-310X features automatic bypass on transmit, adjustable delay for return to receive, and 350 watt transmit capability.

All models have these features:

- Up to 20 db gain.
- Covers 1.8 to 54 MHz in four bands.
- Low noise figure.
- Reduces image and spurious response.
- ·8" x 5" x 3". Brushed aluminum control panel. Black vinyl cover.
- SO-239 connectors.
- · LED pilot.

Order direct or from your favorite dealer, Model P-305 Receiver Preamplifier for 9-v DC \$99.95. Model P-308 for 115-v AC \$109.95. Transceiver Preamplifier Model P-310X \$129.95. Add \$3 shipping/handling. Calif. residents add sales tax.

Don't wait any longer to pull out weak, rare DX.

Palomar Engineers

Box 455, Escondido, CA. 92025 Phone: [714] 747-3343

FCC

Reprinted from the Federal Register

47 CFR Part 97 IFCC 80-6341

Petition for Reconsideration of Academy of Model Aeronautics Concerning Interpretation of Amateur Radio Service Rules To Allow a Nonlicensed Person To Operate an Amateur Radio Station To Control **Model Aircraft**

AGENCY: Federal Communications Commission.

ACTION: Interpretation of rule

SUMMARY: The Commission's staff was asked to rule on the question as to whether a person not holding an amateur radio license could operate an amateur radio station to control model aircraft. The staff ruled that § 97.79(d) did not permit an amateur radio station to be operated by an unlicensed person for the purpose of controlling model aircraft since such use constitutes one-way transmission. The basis for the ruling was an interpretation of § 97.79(d) which permits unlicensed persons to participate in two-way amateur radio communications under the supervision of a control operator, but not one-way communications. The Academy of Model Aeronautics petitioned for review of this ruling by the full Commission. The Commission en banc affirmed the staff's interpretation.

ACORESS: Pederal Communications Commission, Washington, D.C. 20554 FOR FURTHER INFORMATION CONTACT: Maurice J. DePont, (202) 254-6884 SUPPLEMENTARY INFORMATION:

Adopted: November 6, 1980 Released: November 21, 1980 By the Commission:

The Commission received a letter dated April 10, 1979, from Mr. Francis E. Morris of San Diego, California, inquiring whether a person not holding an amateur radio license could operate an amateur radio station to control model aircraft. By reply letter of May 18, 1979. Mr. Morris was advised that this was not permissible under Part 97 of our rules. The basis for the ruling was an interpretation of § 97.79(d) which permits unlicensed persons to participate in two-way amateur radio communications under the supervision of a control operator. The Commission's staff ruled that § 97.79(d) did not permit an amateur radio station to be operated by an unlicensed person for the purpose of controlling model aircraft since such

use constitutes one-way transmission.

2. The Academy of Model Aeronautics (AMA), the petitioner in this proceeding. learned of the staff's letter to Mr. Morris On August 27, 1979, AMA requested the Private Radio Bureau (Bureau) to reconsider its interpretation of Rule § 97.79(d). The staff did reconsider the ruling, and on October 15, 1979, advised AMA, through its attorney, Jack R. Smith, that the communications referred to in § 97.79(d) are meant to be two-way communications. The staff further advised AMA that the provisions of Part 97, unlike the Part 95 Radio Control Service Rules, did not extend operating privileges to non-licensed persons to control model aircraft. It is from this decision that the petitioner, AMA, now seeks review by the Commission en banc

3. In its Petition for Review, filed November 14, 1979, petitioner presents

three questions:
(a) Whether the Bureau erred in its construction of the term "third party"?
(b) Whether the Bureau improperly

interpreted the Part 97 Rules in holding that the radio control provisions were

not parallel in all respects to the Radio not paraller in all respects to the Radio Control (R/C) Service Rules? (c) Whether the Bureau's interpretation of "third party" is incomsistent with other Part 97 rules and

with long-recognized Amateur practice?

4. At the outset, it will be useful to restate the principal Issue in this proceeding. The question is whether or not a person, who is not a licensed amateur radio operator, should be permitted to operate an amateur radio station for the purpose of controlling a model aircraft. It is in this context that we believe that the matter should be addressed. It should also be noted that the Amateur Radio Service and the Radio Control Service are essentially different. The Amateur Radio Service is for technically-inclined persons who wish to learn about and experiment with radio communications equipment and operating techniques. On the other hand, the Radio Control Service is for anyone, whether technically inclined or not, who wishes to use radio for controlling a remote object.

5. One of the fundamental purposes of the Amateur radio service is the recognition and enhancement of the value of the service to the public a voluntary noncommercial communication service. In furtherance of this aim, a licensed amateur operator may permit a non-licensed person, i.e., a third party, to participate in amateur radio communications from his station provided that a control operator is present and continuously monitors and supervises the radio communication to insure compliance with the rules. An illustration of this type of third-party traffic is where United States military personnel stationed overseas, who are not amateur operators, are enabled to converse with their families back home via a two-way Amateur radio hook-up. To effect such communications, the countries involved must have assented to third-party traffic and licensed Amateur radio operators must be in control of the respective transmitting and receiving amateur radio stations. It is in this light that the the term "any third party" referred to in § 97.79(d) must be understood. The resultant communications then become the "thirdparty traffic" which we have defined in

Amateur radio communication by or under the supervision of the control operator at an amateur radia station to another amateur rudio station on behalf of anyone other than the control operator. (Emphasis supplied.)

Contrary to petitioner's assertion that § 97.79(d) is a broader section than § 97.3(v) and that it defines the scope of permissible participation by non-licensees in amateur communications. those two sections, as well as § 97.114 2 which specifies the conditions under which third-party traffic may be sent.

ection 97.79 Control operator requirements

(d) The licensee of an amateur radio station may

(d) The ficensee of an amateur radio station may permit any third party to participate in ameteur radio communication from his station, privided that a control operator is present and continuously monitors and supervises the radio communication to insure compliance with the rules.
*Section 97.114 Third party traffic.

"Section 97.114 Third party traffic (all International third party traffic except with countries which have assented thereto.

(b) Third party traffic involving material compensation, either tangible or intangible, direct or indirect, to a third party, a station Recensee, a control operator, or any other person.

(c) Except for an emergency communication as defined in this part, third party traffic consisting of business communications on behalf of any party. For the purpose of this section business communications shall mean any transmission or

communication shall mean any transmission or communication the purpose of which is to facilitate the regular business or commercial affairs of any

petitioner desires. To hold that the third person referred to in § 97.79(d) includes a non-licensed person engaging in oneway communications to control a remote object is to strain for an interpretation of the rule to fit the petitioner's wish. Worse, it is yet basic requirement that only licensed operators be permitted to operate amateur radio stations. In our view bona fide third-party communications, as described above, can be distinguished from one-way communications designed to control the movement of a remote object. Although an exception was made to the license requirement for two-way communications, we do not believe that it would be in the public interest to further extend this exception by interpretation of the rule to include oneway communications.

6. In its argument that the Bureau ignored the parallelism between the Amateur and the Radio Control Service Rules (which the petitioner insists exists) the petitioner misstates the basis and purpose of the proposed rule making in Docket No. 19572. That proceeding proposed amendment of Part 97 rules insofar as they pertain to the radio control of remote model craft and vehicles. The petitioner states that: "The purpose of the rules change, the Commission indicated, was to establish comparability between the rules governing like-type operations in the Amateur Radio Service and the Citizens Radio Service.'" However, a close reading of that Notice of Proposed Rule Making will reveal that it was the petitioner in that proceeding (also AMA) who "states a desire for comparability between the rules governing like-type operation in the Amateur Radio Service and the Citizens Radio Service." In fact, the objectives of the Commission's proposal allowing amateur radio stations to be used for control of remote models were simplification of station identification, logging, and portable operation; special provisions requiring the amateur transmitter to bear an identifying marker, and, provision for a maximum mean power output of one watt for transmitters qualifying for operation under these special provisions. In this connection, see Rock Creek etc. Dist. v. County of Calaveras 29 Cal. 2d. 7, 9, 172 P.2d. 863, where the court said "the objective sought to be achieved by a statute as well as the evil to be prevented is of prime consideration in its interpretation. Nowhere is it suggested in the Commission's Notice of Proposed Rule Making in Docket No. 19572 that all of the rules relating to operation of a radio station in the R/C Service for control of a remote object would be carried over into the Amateur Radio Service when an amateur radio station is so used. This is an important point because much of the petitioner's argument arises from the fact that the staff's decision holds that the provisions of § 95.265(b)(6) 3 are not implicitly contained in the Part 97 rules relating to the use of an amateur radio station to control models. We turn to a fundamental rule of statutory construction to support the staff's position. In People v. Valentine, 28 Cal 121, 142, 169 p.2d. 1, 14, the court held that where a statute, with reference to one subject contains a given provision, the omission of such a provision from a similar statute

are all inter-related and were in no way intended to provide for the non-licensed amateur communications which the another instance of chipping away at the

concerning a related subject is significant to show that a different *Section 95.265 Operation by, or on behalf of persons other than the licensee.

(b) Stations may be operated only by the following persons, except as provided in paragraph (c) of this section:

intention existed.

The transmission or delivery of the following amateur radio-communication is prohibited:

7. Finally, petitioner alleges that the Prinary, petitioner alleges that the Bureau erred in adopting an interpretation of "third-party" that is inconsistent with other provisions of the Amateur Radio Service Rules and with Commission-accepted Amateur practice. Specifically, petitloner cites §§ 97.89 and 97.91 as conflicting with § 97.79(d), if § 97.79(d) is read to apply to two-way amateur ratio communications. We do not subscribe to petitioner's theory relating to those sections. The definition of amateur radio communications is contained in § 97.3(b). There, such communication is defined as noncommercial radio communication by or among amateur radio stations solely with a personal aim and without pecuniary or business interest. In §§ 97.89 and 97.91, the uses of an amateur station are set forth. It may be used to communicate with other amateur radio stations (two-way communications) or to control remote objects (one-way communication) (see § 97.89); or, to engage in certain kinds of additional one-way transmissions such as sending information bulletins, or conducting a net operation, as in a "round-robin" discussion (see § 97.91). Petitioner says that § 97.79(d) should have the term "two-way" in its provisions, and that, since it does not, a non-licensed person should be able to engage in all the types of communications permitted by §§ 97.89 and 97.91. We do not agree. The provisions of § 97.79(d) clearly contemplate only two-way communications. For example, that section requires a control operator to be present and continuously monitor the radio communications. Monitoring in § 97.79(d) refers to message content. It would be ludicrous to believe that the Commission would require monitoring of a steady hum or tone-signal, which is the type of signal that is used in a typical one-way communication designed to control a remote object

8. Petitioner further states that, under the Bureau's interpretation, there must be two-way communications established between unlicensed amateur radio operators before a non-licensee may participate. Petitioner further argues that, if followed through, the Bureau's interpretation would prevent, for example, a non-licensee from sending an informational bulletin at a licensed station, addressed in general, to "all amateurs", since there is no contact with another station involved. We could not agree more. That is precisely what § 97.91 does. It requires that only licensed amateur radio operators send such general bulletins over the air. It is interesting to note that, in practice, it is the American Radio Relay League's station W1AW from which the bulk of such bulletins emanate. All of the persons at the League's headquarters who send such bulleting are duly licensed amateur radio operators.
Persons sending such bulletins from any other amateur radio station are likewise expected to be licensed operators. Moreover, in the "round-robin" discussions that § 97.91 allows, it is licensed operators, with an interest in such net operations, that the rule contemplates

9. Petitioner offers a hypothetical case where Licensee A operates a repeater equipped with "autopatch" (a way of connecting an amateur radio station to the telephone landline circuits). The station in repeater operation operates under A's call sign and A is the control operator. Given these facts, petitioner says that if A makes an autopatch call it would be unlawful under the staff's interpretation of § 97.79(d) because communications between amateur stations do not exist. Petitioner further says that another amateur station that uses the repeater to make an autopatch

⁽⁶⁾ Any person under the control or supervision of the licensee when the station is used solely for the sontrol of remote objects or devices, other than devices used only as a means of attracting attention; and



HIGHLY STABLE DECODER KIT. COMES WITH 2 SIDED, PLATED THRU AND SOLDER FLOWED G-10 PC BOARD, 7-567's, 2-7402, AND ALL ELECTRONIC COMPONENTS. BOARD MEASURES 31/2 x 51/2 INCHES. HAS 12 LINES OUT

DELUXE 12-BUTTON TOUCHTONE ENCODER KIT utilizing the new ICM 7206 chip. Provides both VISUAL AND AUDIO indications! Comes with its own two tone anodized aluminum cabinet. Measures only 2 3/4 × 3 3/4" Complete with one anodized aluminum cabinet. Measures only 2.34×3.34 Complete with ouch Tone pad, board, crystal, chip and all necessary components to finish

PRICED AT For those who wish to mount the encoder in a hand-held unit, the PC board measures only $9/16^{\circ}\times 1.3/4^{\circ}$. This partial kit with PC board, crystal, chip and PRICED AT.

ACCUKEYER MEMORY OFTION KIT THIS ACCUKEYER MEMORY KIT PRO-VIDES A SIMPLE, LOW COST METHOD OF ADDING MEMORY CAPABILITY TO THE WB4VVF ACCUKEYER. WHILE DESIGNED FOR DIRECT ATTACH-MENT TO THE ABOVE ACCUKEYER, IT CAN ALSO BE ATTACHED TO ANY STANDARD ACCUKEYER BOARD WITH LITTLE DIFFICULTY \$16.95

ACCUKEYER (KIT) THIS ACCUKEYER IS A REVISED VERSION OF THE VERY POPULAR WB4VVF ACCUKEYER ORIGINALLY DESCRIBED BY JAMES GARRETT, IN QST MAGAZINE AND THE 1975 RADIO AMATEURS HANDBOOK

ACCUKEYER-MEMORY OPTION KIT-TOGETHER ONLY \$32.00 6-DIGIT CLOCK • 12/24 HOUR

COMPLETE KIT CONSISTING OF 2 PC G10 PRE-DRILLED PC BOARDS, 1 CLOCK CHIP, 6 FND 359 READOUTS, 13 TRANSISTORS, 3 CAPS, 9 RESISTORS, 5 DIODES, 3 PUSH BUTTON SWITCHES, POWER TRANSFORMER AND INSTRUCTIONS.

DON'T BE FOOLED BY PARTIAL KITS WHERE YOU HAVE TO BUY EVERYTHING EXTRA.

PRICED AT

CLOCK CASE Available and will fit any one of the above clocks. Regular Price ... \$6.50 But Only \$4.50 when bought with clock

SIX-DIGIT ALARM CLOCK KIT for home, camper, RV, or field-day use. Operates on 12-volt AC or DC, and has its own 60-Hz time base on the board. Complete with all electronic components and two-piece, pre-drilled PC boards. Board size 4" x 3". Complete with speaker and switches. If operated on DC, there is nothing more to buy."

SHIPPING INFORMATION

ORDERS OVER \$20.00 WILL BE SHIPPED POSTPAID EXCEPT ON ITEMS WHERE ADDITIONAL CHARGES ARE REQUESTED. ON ORDERS LESS THAN \$20.00 PLEASE INCLUDE ADDITIONAL \$1.50 FOR HANDLING AND MAILING CHARGES. SEND SASE FOR FREE FLYER. VISA



HAL-TRONIX -31

P. O. BOX 1101 SOUTHGATE, MICH. 48195

WBZXH

PHONE (313) 285-1782 "HAL" HAROLD C. NOWLAND

The HD-73 Rotator by Alliance

A precision instrument built to last.

The HD-73 combines Dual-Speed rotation and a single 5-position switch with the clear visibility of a backlit D'Arsonval meter. So you get precise control for fast and fine tuning And the advanced technology of HD-73 is backed by quality construction. Heavy duty aluminum casings and hardened steel drive gears. Lifetime factory lubrication that



I want to	tune in on HD-	73.
☐ Send cor	mplete details	
☐ Give me	the name of my near	e st d ealer.
NAME	mangati Et la mani	countd with
ADDRESS_		ensel
CITY	STATE	ZIP
0	The Alliance Manuface, C	cturing Company, Inc., Ohio 44601

WHAT WILL YOUR RIG BE LIKE?

The magic of digital electronics is coming to ham gear...and you'll be able to read about these developments in 73. There probably will be more changes in ham equipment in the next few years than ever before in history. You'll see these changes coming in 73, where you'll read about the experiments and pioneering. 73 has more articles than any other ham magazine...often more than all the others combined.

When sideband got started it was moved along by the many pioneering articles in 73. In the 6Os it was solid state, with several times as many articles on the subject than in all the other magazines combined. When repeaters and FM got going about ten years ago there were over five times as many articles on the subject published in 73 as in all other ham magazines combined

...and you can see what changes that brought to hamming. Now we're looking at exciting developments such as narrow band sideband for repeaters...which might give us six times as many repeaters in our present bands. We're looking at automatic identification systems which may make it possible for us to read out the call letters of any station tuned in...and even the development of self-tuning receivers.

Will stereo double sideband techniques make it possible to have up to 30 times as many stations within a given HF band as is now possible? Hams will be experimenting and reporting on these developments in 73, 73 is an encyclopedia of hamming...present and future ... and just a bit of the past.


Without the endless fillers on station activities and club news, 73 is able to put more information. able information...on h ming and ham equipmen

You may or may not be pioneer, but you certainly will want to keep up with what is happening and what the new rigs are going to be like. And, frankly, your support of 73 is needed to keep this type of information coming.



γ (a) γ bill me for 1 year of 73 Magazine at γ 2	95.00		
Name			5 - 176
Address	East Village	mit and	
Capadian \$27/1 v	StateState	Zip	
Ple	ear only, US funds. Foreign \$35/1 year o	nly, US funds	

73 Magazine ● PO Box 931 ● Farmingdale, NY 11737



• JOIN THE FUN ON 10M FM! This new phase of Amateur Radio is growing every day and is one of the most exciting new modes of operation in years!

• 10M FM COMBINES ALL OF THE BENEFITS OF VHF FM OPERATION WITH HF "LOW BAND" OPERATION; i.e., the quiet, noise-free QSOs of 2M FM except better ground wave range, with less mobile fading and flutter due to hills and trees, etc. Plus—occasional "Skip" contacts all over the country and around the world . . . with all of the clarity, "solidness" and ease of cross-town chanalized 2M FM contacts!

• ON 10M FM, you can use low cost, cutdown CB antennas and accessories. And, low cost 10M FM Transceivers are now available from other manufacturers.

ON 10M FM, you can avoid the crowded conditions on other bands!

THE SPEC COMM 10M FM REPEATER SYSTEM IS COMPOSED OF 2-SCR1000 RE-PEATER/LINK UNITS. One unit includes the 10M receiver and a 10W 220 or 440 MHz link transmitter. The second unit (which should be operated a mile or more from the first) includes the 30 W 10M transmitter and a 220 or 440 MHz link receiver. Note that this system does not require a duplexer—which is impractical on 10M (over 8' high, and super expensive). Each of the 2 units is basically the same as our

tried and proven SCR1000 Repeater which includes all of the necessary Audio and Control circuitry, plus AC Power Supply with instant Battery Switchover, CW IDer, full front panel controls and metering, etc., We can also supply 10M commercial grade vertical antennas, "Hardline" cable, cabinets, etc.

Call or write for further details on this new system which is now under development at Spectrum. Estimated price is about the same as 2-SCR1000 VHF Repeaters.

SPECTRUM COMMUNICATIONS

NEW PRODUCTS

512-MHz FREQUENCY COUNTER FROM HEATH

The IM-2420 features four gate times and 8-digit resolution for precise readings and includes a period function to give cycle time in seconds and a frequency ratio function to provide the ratio between two input frequencies.

A standby power switch can keep the crystal oven warm for maximum frequency accuracy. The oven is proportionally-controlled to keep the internal timebase within 0.1 parts per million over a wide temperature range. with drift controlled to less than 1 ppm per year. The IM-2420 also has provisions for using external timebase signals.

Four gate times and an 0.43-Inch-high, 8-digit LED display provide the resolution necessary to measure UHF signals. The IM-2420's 4-15-mV typical sensitivity allows counting of low-level signals. Trigger level control assures stable counting when noise is present. and provides more accurate measurement of complicated waveforms. Frequency measurements can be made by direct connection or by using the optional SMA-2400-1 swiveling telescopic antenna. The IM-2420 frequency counter can be wired for either 120- or 240-V ac operation. Heath Company, Dept. 350-660, Benton Harbor MI

49022. Reader Service number

SQUELCH-TAIL ELIMINATOR

Circuit Electronics, Inc., of Salina, Kansas, is introducing three models of a repeater squelch-tail eliminator called the "tail-chopper." All models use temperature-compensated operational amplifiers and digital logic, feature 6-dB SINAD sensitivity, wide temperature range, LED to indicate squelching, and maintain normal hysteresis to 0.1 microvolt.

The TC-2100 is a universal module that can be connected to most repeaters to eliminate squelch tails. It has a squelch enable-disable function if needed for tone operation, simple hook-up for 12 V and discriminator, and transistor or relay

TC-2000 is a plug-in module to the rear of Regency's U10R UHF repeater. Simple one-wire hookup eliminates squelch temperature problems. The existing squelch can remain functional and it does not affect tone operation.

The TC-2200 is a PC board with instructions and may be mounted inside a receiver in a repeater or mobiles.

For further information, contact R. L. Hruska, 621 Bishop, Salina KS 67401; (913)-825-9463. Reader Service number 483.



Ten-Tec touts two tuners.

200-WATT ANTENNA TUNERS

Two new antenna tuners from Ten-Tec feature two-inch, 47-tap toroids with silver-plated 18-gauge wire and tape selectors. Used in a wide-range "T" network with variable capacitors, the toroids permit vernier tuning for easy, accurate adjust-

The tuners match dipoles, inverted vees, long random wires. windoms, beams, rhombics, mobile whips, Zepp, Hertz, and similar antenna types over a frequency range of 1.8 to 30 MHz.

A front-panel five-position antenna selector switch offers a choice of dummy load, one of three different antennas, or tuner bypass for one of the antennas. Also, one antenna may be a long-wire type.

The tuners will match conventional 50-75-Ohm unbalanced outputs to a variety of unbalanced or balanced load impedances. A built-in balun converts one antenna to a balanced con-

figuration if desired (maximum balanced load on 160 and 80 meters is 500 Ohms). Power ratings are 200 Watts, rf. intermittent. 100 Watts continuous (useful for any transceiver with input power up to 200 Watts).

Model 228 has a built-in swr bridge, forward/reverse switch, sensitivity control, and a meter which indicates swr ratios between 1:1 and 5:1. Size is 3-5/8"H x 10-1/2"W x 7-3/4"D: weight is 3-1/2 lbs. Model 227 is identical but without the swr bridge. Size is 3-5/8"H x 8-1/4" W x 7-3/4" D. Ten-Tec, Inc., Highway 411 East, Sevierville TN 37862; (615)-453-7172.

PACKAGING AND BREADBOARDING MATERIALS BROCHURE

A new 12-page brochure from Vector Electronic Company describes 109 professional electronic packaging and breadboarding products that are



The Heathkit® 512-MHz portable frequency counter.



Tail-Chopper squelch-tail eliminator from Circuit Electronics.

GOOD VERY!

on

- *YAESU
- *ICOM
- *TEN-TEC
- *TEMPO

- *DRAKE
- *DENTRON
- *COLLINS
- *INFO-TECH
- *SWAN

OUR PRICE IS RIGHT!

CALL TOLL-FREE





Destined to become an old friend

This is one piece of equipment you'll keep for a *long* time. We've designed *out* the obsolescence with our new plug-in application modules. These fully shielded modules, about the size of a business card, will keep your ATR-6800 as new as tomorrow with updates, and future program expansion. You'll be proud of its top "on-the-air" RTTY/CW performance, and of its versatility as your HAM COMPUTER/STA-

TION CONTROL. Make a permanent place in your station for the system that won't gather dust! ATR-6800 system with 10 practical programs in module number one, and nine inch video monitor . . . \$2495. Companion printer, add \$450. Module #1 separately, \$189. Get to know the *active* hams at MICROLOG Corp., 4 Professional Drive, Gaithersburg, MD. 20760. Tel.: (301) 948-5307.





RAPID MOBILE CHARGER



The DEB-TED Rapid Mobile Charger is a constant voltage charger that will charge your batteries off a 12 Volt source in 4-6 hours. You may use the charger at all times, this includes transmit and receive periods. It is equipped with a cigarette lighter plug on the input side and the appropriate charging plug on the output side. Models available now for the Kenwood TR2400, Yaesu 207R, Tempo S1, S2, S5, the Wilson Mark II and IV, and the Santec HT-1200. Other models available also please call or write ...\$34.95 for info

COMING SOON THE NEW AC VERSION

"SEE THE WORKS" CLOCK

OUR EASIEST CLOCK TO ASSEMBLE!

6 Digits 12 or 24 Hour Format Clock rests between two pieces of clear plexiglas A



GREAT CONVERSATION PIECE! Kit is complete including top quality PC board, all components, pre-cut and drilled plexiglas and all hardware\$29.95 Wired and Tested \$39.95

VEHICLE INTRUSION ALARM

An easy to assemble and install kit that offers options not normally found in other alarm systems. Hidden switch mounts under the dash. Kit has provisions for sensors and remote control switch. Programmable time delays for exit, entry and alarm periods. Basic hook-up utilizes dome light circuit activating when doors are opened. The alarm will drive a siren or pulse horn at a 1HZ rate. Not prone to false alarm do to reliable CMOS circuitry. No external switch required! Complete kit with easy to follow instructions and \$12.95 diagrams Wired and Tested\$19.95

P.O. BOX 9169 CINCINNATI, OHIO 45209 Phone:(513)531-4499

- Add 5% Shipping for U.S. & Canada
- All foreign orders add 10%
- * COD orders add \$1.25
- * Master Charge and Visa Welcome
- * Orders under \$20.00 add \$1.00 handling
- * Ohio residents add 4 1/2 % Tax

Dealer Inquiries Invited -330 - CALL OR WRITE FOR CATALOG-

CALL TOLL FREE

CALL US FOR VOLUME QUOTES. ALL MERCHANDISE 100% GUARANTEED. WE WILL BEAT ANY COMPETITORS PRICES. GIVE US A CALL AND WE'LL PROVE IT.

MA1012A CLOCK MODULE

Complete alarm clock module with special transformer and spec sheets included. Just add switches.

> 8.99 ea. 3/24

8038 INTERS!L **FUNCTION GENERATOR** 3.99ea 5/17.50

.43" Common Cathode LED Display These are first quality RED displays manufactured by H.P.

#5082-7760

.79ea

100/\$65

95H90 350MHz **ECL** PRESCALER CHIP 7.99ea 5/35.95

1.09

THE COMPLETE LS SERIES

T.V. DECODER CIRCUITS

MC1330 1.89 MC1350 1.29 MC1358 1.79 LM380 1.29 LM565 .99 LM1310 1.90 LM1800 1.99 LM1889 2.49

	AT	THE BEST	PRI	CES!
74LS00	.32	74LS85	1.23	74LS175
74LS02	.38	74LS86	.45	74LS191
74LS04	:35	74LS93	.71	74LS195

74LS02	.38	74LS86	.45	74LS191	1.31
74LS04	.35	74LS93	.71	74LS195	1.39
74LS08	.38	74LS95	1.11	74LS221	1.28
74LS10	.32	74LS109	.49	74LS240	1.89
74LS20	.35	74LS138	.79	74LS241	1.89
74LS30	.35	74LS139	.79	74LS244	1.79
74LS32	.39	74LS151	.79	74LS283	1.03
74LS38	.39	74LS153	.79	74LS298	1.24
74LS42	.79	74LS157	.79	74LS367	.99
74LS51	.35	74LS158	.82	74LS368	.99
74LS54	.35	74LS161	.99	74LS373	1.85
74LS73	.44	74LS163	.99	74LS374	1.81
74LS74	.48	74LS174	1.19	74LS377	1.48

POWER TRANSISTOR SALE

POPULAR 2N3055 TO-3 CASE **115 WATT**

10/6.99

DI	P SW	ITCHES	
4 position 5 position 6 position	1.02	7 position 8 position	1.09

VOLTAGE REG's				IC SO	CKETS
7805T	.89	7905T	.99	8 PIN	10/1.29
7812T	.89	7912T	.99	14 PIN	10/1,49
7815T	.99	7915T	1.19	16 PIN	10/1,69
7824T	.99	7924T	1.19	18 PIN	10/1.99
7805K	1.39	7905K	1.49	20 PIN	10/2.89
7812K	1.39	7912K	1.49	22 PIN	10/2.99
78L05	.69	79L05	.79	24 PIN	10/2.99
78L12		79L12	.79	28 PIN	10/3.99
78L15	.69	79L15	.79	40 PIN	10/4.99

LINEAR

FIAI 201 A	. 34	FIAIDOL A	1.29
LM309K	1.49	LM723	.49
LM311V	.64	LM741V	.29
LM317T	2.29	LM747	.79
LM323K	4.95	LM1310	1.90
LM324	.59	LM1414	1.59
LM339	.99	LM1458	.69
LM377	2.29	LM1488	1.39
LM380	1.29	LM1489	1.39
LM555V	.39	LM1800	1.99
LM556	.69	LM1889	2.49
LM565	.99	LM3900	.59
		75451V	

LED SALE RED 100/7.99

GREEN 50/6.99 YELLOW 50/6.99

TRANSISTORS 2N3904 10/1.00 2N3906 10/1.00 PN2222 10/1.00

MEMORY SPECIALS

2101	450ns	2.49	2708 450ns	6.25
2102-1	450ns	.99	2716, 450ns	10.95
21L02-1	450ns	1.29	2732 450ns	29.95
2112	450ns	2.99	2650	12.95
2114	450ns	4.35	Z-80	9.95
2114L-3	300ns	4.75	8080A	3.95

TTL 10/1.99 74153 7400 3/1.99 7404 10/1.99 3/1.99 7447 5/2.49 74161 5/3.99 74163 5/3.99 7490 5/1.99 5/1.99 74164 3/1.99 74192 5/3.79 74151

16K RAM SALE 4116 - 200NS 8 FOR 29.95

409

IDR MICRODEVICES, INC.

1101 South Winchester Blvd. San Jose, California 95128 408-247-4852 800-538-5000

TERMS:

TERMS: Include \$2 for master tharge without notice.

master tharge visa without notice.

master tharge visa without master tharge visa without notice.

master tharge visa without notice.

The ZL/DF Special

- your next T-hunt could be a hare-raising experience

Jane Rice AD6Z 3130 Morningside Drive Oceanside CA 92054 hen our local radio club formed a two-meter T-hunt group, my OM



The completed antenna is mounted through the wind-wing of a car.

and I decided, after tagging along a few pleasant Sunday afternoons, to put together some sort of simple antenna and join in on the fun of rabbit hunting. We noted that the most successful hunters in the group took up pursuit with fourelement quads or yagis. However, we also noted that a four-element quad or yagi has a boom length of about six feet and that the various home-brew devices used to attach this impressive but awkward length to a vehicle looked a bit tricky to construct.

Willing to put out a moderate amount of effort, we agreed that any antenna we built would require no complicated car mounting, that it would be light and small,

that it could be flung together cheaply and easily in a few spare hours, and that it would aim us generally in the direction of a hidden transmitter.

Since we had no experience building direction-finding equipment, we didn't realize that our specifications weren't easy to fill until we'd assembled several trial configurations. With most, we used up a lot of gasoline and the rabbits got away.

We tried loops, but had no luck getting a sensor to choose between the two major lobes in the loop's response pattern. Then we tried phased quarter-waves that stubbornly exhibited a radiation pattern reminiscent of a lace doily. Finally,

Mathematical premises used in this article

- A. λ in free space = 984 \div MHz (for feet) or 11808 \div MHz (inches).
- B. $\lambda/2$ in free space = 492 + MHz (for feet) or 5904 + MHz (inches).
- C. K-factor of 300-Ohm twinlead at two-meter frequencies = 965
- D. Velocity factor of 300-Ohm twinlead = .82.
- E. Length of $\lambda/2$ folded dipole made from 300-Ohm TV lead-in at 146.5 MHz is 5904 \times .965 \div MHz = 38-7/8".
- F. Velocity factor of RG-59/AU coax = .66.
- G. Electrical $\lambda/4$ of RG-59/AU at 146.5 MHz is: (11808 \div 4 \times .66) \div 146.5 MHz = 13-1/4".

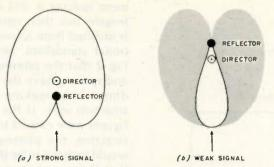


Fig. 1. Response pattern of ZL special. In (a), the director and reflector are positioned so that the null indicates the direction of a fairly strong transmitted signal. In (b), the antenna has been rotated 180 degrees to get a peak bearing on a very weak signal. Gray areas represent that part of the normal response pattern that is lost when receiving weak signals.

when we were on the verge of reconsidering quads and yagis with a less critical eye, one of the more knowledgeable old-timers in the area recounted his successful T-hunting experiences using a two-meter ZL Special and suggested we try one of those.

In an old edition of The ARRL Antenna Book and in further reading (see references), we found plans for low-band horizontal ZL Specials. Scaling one down to two meters and upending it to a vertical position seemed to present no problems, so we built it. Happily, it worked, more than fulfilling our original optimistic requirements. The completed antenna shown in the photograph weighs one pound, has a turning radius of thirteen inches, and is easily disassembled.

Car mounting is accomplished by setting a wooden closet pole through the wind-wing and into a five and one-half ounce juice can that is screwed to the car floor. Cost of materials is under ten dollars and construction time under two hours.

As for aiming us in the right direction, we can claim without modesty that we have ferreted out our fair share of hares.

Response Pattern

The modified ZL Special

presented here consists of two driven folded dipoles phased to produce a cardioid (heart-shaped) pattern. As seen in Fig. 1(a), this unidirectional pattern exhibits a very sharp null in received signal strength when the driven reflector is exactly between a transmitted signal and the driven director. This null gives a more precise indication of signal direction than the broader peak readings, so following the null makes best use of the antenna while DFing.

An exception occurs when the transmitted signal is extremely weak. In such cases, the sharp null pattern will be lost at the receiver, and it becomes necessary to rotate the antenna 180 degrees to follow peak readings. As the distance between hunter and rabbit narrows, the peak readings become broad and the antenna is again turned to utilize the null. The null will continue to indicate direction even when working extremely close to the hidden signal source.

Directivity and Gain

In addition to its compact size, the ZL Special has another unusual characteristic that makes it ideal for T-hunting: It combines excellent directivity with low gain. Front-to-back ratio is in the neighborhood

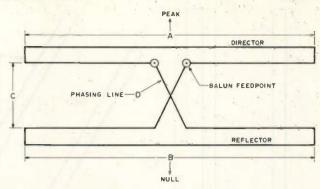


Fig. 2. The ZL Special is composed of two phased driven folded dipoles made from 300-Ohm twinlead. The driven director is 4.4% shorter than a half-wave element and the reflector 1.7% longer. Formulas for dimensions in inches: A $= 5446 \div MHz; B = 5794 \div MHz; C = 1266 \div MHz; D$ = 1266 ÷ MHz. Dimensions for 146.5 MHz are: A = 37-1/8"; B = 39-1/2"; C = 8-5/8"; D = 8-5/8".

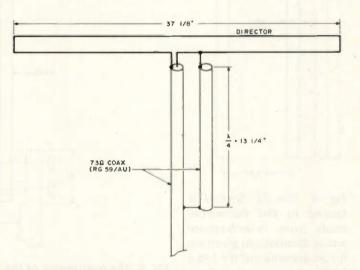


Fig. 3. Dimensions given for the 1-to-1 balun are for 146.5 MHz using coax with a velocity factor of .66. For other frequencies, balun length in inches is calculated from 2952 × .66 ÷ MHz.

of 22 dB while forward gain is only about 3 dB.

The low gain is an asset because, contrary to what is often assumed, it is more difficult to locate the source of a strong signal than that of a weak signal. A strong signal, when close enough, will saturate the receiver's front end and pin the signal strength meter regardless of the antenna's bearing, completely wiping out all DF capability.

One disadvantage of using quads or yagis for DFing is that each element that is added to sharpen directivity incidentally increases gain. Signal attenuators, an essential item with any T-hunt antenna, compensate for much of the problem; but given equal situations, a low-gain antenna such as the ZL Special will maintain its directivity closer to a signal source than a high-gain antenna.

Polarization

When first trying out the antenna, we assembled it so that polarization was vertical. Results were fairly good, but proximity to the car body caused some pattern distortion. This problem was greatly reduced by tilting the antenna framework 30 degrees from vertical. As a bonus, the array also seemed less apt to re-

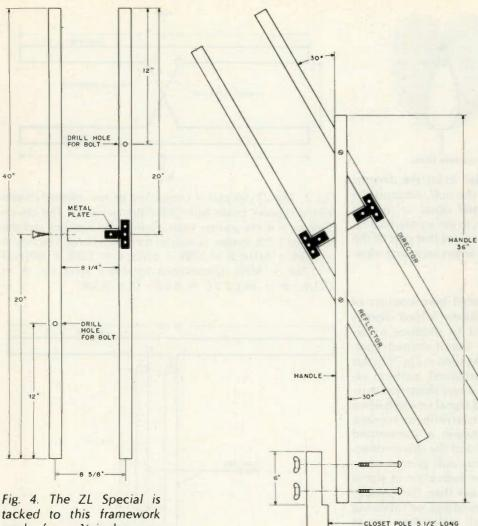


Fig. 4. The ZL Special is tacked to this framework made from 34-inch-square wood. Dimensions given are for an antenna cut for 146.5 MHz.

spond to signal reflections from nearby signposts, power poles, etc.

Spacing and Phasing

For the best front-to-back ratio, spacing between the two driven elements should be close to .123 wavelengths. Designs should never employ less than .1 wavelengths because pattern distortion and characteristic impedance changes will result.

In our antenna, .112 (oneninth) wavelengths was used because it happened to be the spacing needed to accommodate the phasing line section. In calculating spacing (as well as element lengths), a K-factor of .965 is assumed for the twinlead at two-meter frequencies.

Fig. 5. The positioning of the "H"-shaped framework on its handle determines the tilt of the antenna. The handle is then bolted to a 11/4" wooden closet pole.

The standard wavelength formula (984 × .965 ÷ MHz), with results divided by nine, is suitable. In Fig. 2, the formula given for spacing, although simplified, is identical except that the one-ninth wavelength will be in inches rather than feet.

The phasing line in the ZL Special acts as part of the transmission line. Its purpose is to provide, as closely as possible, the 135 electrical degree phase difference between director and reflector that is required for the cardioid pattern.

Assuming a velocity factor of .82 for the 300-Ohm twinlead, an electrical halfwave at 146.5 MHz is 492 × .82 ÷ MHz, or 2.75 feet. Then the 180 degrees

in the half wavelength divided by 2.75 feet equals 65.36 electrical degrees per foot. Therefore, a piece of 300-Ohm twinlead that is .72 feet long will yield (by .72 × 65.36) 47 electrical degrees. This figure, when combined with a 180-degree twist in the phasing section (shown in Fig. 2), comes close to ideal phasing. Actually, 360°-(180° $+47^{\circ}$)=133 degrees. The formula for phasing line length given in Fig. 2 was derived in the manner just described and will provide 133 electrical degrees at any chosen two-meter frequency

The fact that the phase shift is two degrees less than ideal and that the element spacing is .011 wavelengths less than optimum is justified from a constructional standpoint. Note in Fig. 2 that the phasing line and spacing have the same dimension, making construction easy. If the ideal figures were carried to construction, the phasing line would turn out to be shorter than the space between elements, and the elements would have to be bowed in to make ends meet.

Construction

For antenna elements and phasing line, the use of lightweight 300-Ohm twinlead is recommended as it is easier to work with than a heavily insulated type. Formulas for dimensions and their application to 146.5 MHz are given in Fig. 2. Especially note the twist in the phasing section. A quarter-wave 1-to-1 balun, made from the same coax as the transmission line, is added at the director feedpoint to prevent unwanted currents from flowing on the coax transmission line. Details are in Fig. 3. The balun will not affect the impedance at the antenna feedpoint, generally reported to be about 70 Ohms. 73-Ohm coaxial cable (RG-59/AU) will provide a suitable match to both the antenna and a 50-Ohm receiver. When used for transmitting, the antenna exhibits an swr of 1.5 to 1 at design frequency and, compared to a dipole, is relatively broad-banded.

After the antenna is completed and the transmission line and balun soldered in place, the assembly is attached to its wooden support by driving tacks through the center of the twinlead. Electrical tape will suffice to hold the feedline and balun to the wooden handle. Care must be taken to maintain even spacing between the transmission line and balun, and spacers (about 1/2") may be necessary.

Construction details of the support framework and dimensions for a 146.5-MHz antenna are shown in Figs.4 and 5. The framework is a wooden "H" made from 34-inch stock. The crossbar on the "H" is first screwed in place and then the joints are reinforced by adding narrow metal T-plates. The handle, of the same stock, is bolted to the framework at points that determine the 30-degree tilt. Make sure that the reflector, not the director, is bolted closest to the bottom of the handle. Finally, the handle is bolted to a 11/4"-diameter wooden closet pole that has one end rabbited to provide a flat surface.

After the juice can has been screwed to the car flooring and the antenna is in place, mark the pole at eye level to indicate the antenna's heading. A marker that can be felt as well as seen is convenient. We

used a small rubber screwin foot, like those found on the bases of radio gear, to indicate the direction of the null

Since the highest point of the antenna will be about six feet above the roof of the car, keep a sharp eye out for trees with low branches and you will greatly extend the life-span of your ZL Special! Good hunting!

References

- 1. American Radio Relay League, The ARRL Antenna Book, ARRL, Newington CT, Twelfth Edition, 1970, pages 214-215.
- 2. American Radio Relay League, The Radio Amateur's Handbook, ARRL, Newington CT, 48th Editlon, 1971, chapters
- 3. Jordan, Gary Blake WA6TKT. "Understanding the ZL Special," Ham Radio Magazine, Greenville NH, May, 1976, pages 38-40.
- 4. Kraus, John D., Antennas, McGraw-Hill, New York, 1950, chapter 11-4.

IMPROVE YOUR

LISTENING! FEDERAL FREQUENCY DIRECTORY 2 - 430 MHE INCLUSIVE

SCANNER BEAM

100,000 accurate frequencies, agencies and locations \$14.95 Plus \$3.00 U.P.S.

NEW MONITOR ANTENNA Up to 8dB gain, 108-512 MHz \$39.95 Plus \$4.00 U.P.S.

Send for FREE Catalog of accessories and publications

Shipping within

Order Desk Toll Free 1-800-438-8155

Payment must accompany order

48 hours

Identify those strange sounds Professional listening tips 60 minute cassette \$5.95 Plus \$1.00 shipping

. DEALER INQUIRY INVITED .

SEARCHING FOR THE SOUNDS OF TOMORROW." JROVE NTERPRISES. Dept. K 352



A 49-MHz Repeater

- fun project

ny experimenter who has ever pondered the potential of the new license-free 49-MHz band can't help but see freedoms from regulations to experiment here that are denied in ham radio. For instance, a transmitter operating here isn't required to identify by callsigns, nor is it limited to any particular emission. While most hams might not consider this a handicap, an experimenter who requires a radio transmission of short range, as in the case of telemetry, can avoid a lot of inconvenience and cost by using 49 MHz instead of a regular ham band.

I was playing around with several inexpensive 49-MHz transceivers (the two-for-\$20 variety) when the idea of a truly licenseand restriction-free repeater came to mind. Now, these transceivers run about 20-40 milliwatts of power and have a range of about one-quarter to half a mile, depending on terrain. They have regenerative receivers which don't help the range much, but any VHF ham will agree that 40 mW with a proper antenna and a good receiver will cover distances considerably greater than this. All one has to do is look at the hundreds-ofsquare-mile ranges of certain repeaters in this country that don't use much more power to see the possibilities

I didn't expect, or want, distances like this, but being an experimenter at heart, I took up the challenge of 49 MHz to see just what could be possible on this band.

Building the License-Free Repeater

The repeater transmitter was simple. One of the transceivers was sacrificed and altered to stay in transmit-only mode and modified to accept audio from a receiver instead of using its built-in mic. The original frequency of 49.86 MHz was changed by replacing the transmit crystal with one 30 kHz towards the band edge. A quarter-wave antenna was fashioned out of copper wire and the whole assembly enclosed within a six-foot piece of large-diameter PVC pipe. A waterproof connector allows power and audio to be fed to the transmitter through the pipe over a multiconductor cable. Rf chokes and capacitors at this connector bypass and keep down stray rf that could end up down at the receiver. This transmitter/ antenna can now be mounted at a reasonable height. The antenna attached to the transmitter is an apparent legal requirement on 49 MHz, but it works to an advantage here.

The receiver used for the repeater was located indoors and connected to a vertical half-wave dipole separated from the transmitter by one hundred feet. It consisted of an old surplus URR-22 receiver with an Ameco CN 50 converter. The repeater transmitter offset from 49.86 caused no desensitizing. That's all there is to it. Notice that since there is no requirement for identification. there is no CW identifier. Also, since there is no requirement against a continuous carrier, the transmitter is left on continuously. The receiver has an added squelch so that the carrier remains quiet except when rebroadcasting a received signal. How simple could it be? No COR, no ID, no timeout timers!

The transceivers all come set to operate on 49.86, so the repeater receiver is tuned to this frequency. Since the transceivers have regenerative receivers, a change of 30 kHz doesn't require much, if any, tweaking to bring them on the new repeater channel.

How Well Does It Work?

With the antennas thirty feet up, communications have been consistent to one-half mile between units and over a mile on numerous occasions. A halfsquare-mile coverage is about the expected range, which isn't bad when considering that this is supposed to be low-power, license-free radio.

An added bonus to this system is that the continuous repeater carrier quiets the rush noise from the inexpensive regenerative receivers and acts like a squelch. Also, as long as the receiver is quieting, the operator is sure he is within range of the repeater.

I haven't polished the system up any more than described. A better solidstate repeater receiver, more attention to the transmit/receive frequency offset, better transceivers, and so on would no doubt improve the system. It should be obvious that such a repeater could lend itself well to events covering small geographical areas like hamfests, county fairs, or Boy Scout jamborees. No one needs a license to operate, the equipment couldn't cost less, and 49 MHz is free (for now, anyway) of any interference.

If not a repeater, I hope that this article will spark other interesting ideas for using 49 MHz, an experimenter's delight.

MORE KEYER FEATURES FOR LESS COST

AEA Invites You to Compare the AEA Keyer Features to Other Popular Keyers on the Market.

MM-1



MT-1

CK-1

MK-1











MorseMatic™

Keyer Trainer Morse Trainer Contest Keyer

Morse Kever

IMPORTANT KEYER AND/OR TRAINER FEATURES	AEA MM-1	AEA KT-1	AEA MT-1	AEA CK-1	AEA MK-1	A	COMPI	ETITOR	D
Speed Range (WPM)	2-99	1-99	1-99	1-99	2-99	8-50	5-50+	?	8-50
Memory Capacity (Total Characters)	500	1200	19.46	500		400	100/400	400	
Message Partitioning	Soft	19/20		Soft		Hard	Hard	Hard	1200
Automatic Contest Serial Number	Yes	DEL ROY		Yes	863m.3	No	No	No	150
Selectable Dot and Dash Memory	Yes	Yes	E-318711	Yes	Yes	No	No	No	No
Independent Dot & Dash (Full) Weighting	Yes	Yes	Yes	Yes	Yes	No	No	No	No
Calibrated Speed, 1 WPM Resolution	Yes	Yes	Yes	Yes	Yes	No	No	Yes	No
Calibrated Beacon Mode	Yes	STATE SALES	SALE OF	No	14000	No	No	No	The Party
Repeat Message Mode	Yes	SP OF	CHES	No	WHEELS	Yes	Yes	Yes	
Front Panel Variable Monitor Frequency	Yes	Yes	Yes	Yes	Yes	Yes	No	Yes	Yes
Message Resume After Paddle Interrupt	Yes	DESCRIPTION OF THE PERSON OF T	20-1400	Yes	Eq. 2300	No	No	Yes	
Semi-Automatic (Bug) Mode	Yes	Yes	Se. 2 10	Yes	Yes	No	No	No	No
Real-Time Memory Loading Mode	Yes		Di Mari	Yes	0.00	Yes	Yes	No	10000
Automatic Word Space Memory Load	Yes			Yes	10000	No	No	Yes	The same
Instant Start From Memory	Yes		THE	Yes	171-5-1	No	No	Yes	125004
Message Editing	Yes	10000	1	Yes	100	No	No	No	
Automatic Stepped Variable Speed	No	No	No	Yes	No	No	No	No	No
2 Presettable Speeds, Instant Recall	No	No	No	Yes	No	No	No	No	No
Automatic Trainer Speed Increase	Yes	Yes	Yes	Market St.	STALE		30		No
Five Letter or Random Word Length	Yes	Yes	Yes	TO SHEET		204.0		ESPA-	No
Test Mode With Answers	Yes	Yes	Yes	RINDS!	56 3000				No
Random Practice Mode	Yes	Yes	Yes	HE TO AS		FEW CO.	16/9-1		Yes
Standard Letters, Numbers, Punctuation	Yes	Yes	Yes	19-10	946	BELL	ASSESSED BY	1000	Yes
All Morse Characters	Yes	Yes	Yes	E21923	1000	313	1000		No
Advertised Price	\$199.95	\$129.95	\$99.95	\$129.95	\$79.95	\$139.95	\$ 99.50/ \$139.50	\$229.00	\$129.95

OPTIONS:

MT-1P (portable version of MT-1) with batteries, charger, earphone \$139.95 ME-1 2000 character plug-in memory \$ 59.95 expansion for MM-1

AC-1 600 Ma. 12 Volt wall adaptor for MM-1 with ME-1 \$ 14.95

AC-2 350 Ma. 12 Volt wall adaptor for all AEA keyer and trainer products except MM-1 w/ ME-1

DC-1 Cigarette lighter cord for all AEA keyers and trainers except MT-1P

MT-1K Factory conversion of MT-1 to KT-1 \$ 40.00

9.95

5.95

PRICES AND SPECIFICATIONS SUBJECT TO CHANGE WITHOUT NOTICE OR OBLIGATION.

All our keyers (except the MT-1) will operate with any popular single lever or lambic squeeze paddle and will key any type of modern amateur transmitter with no external circuitry required. AEA keyers are as easy to operate as a four function calculator. The internal AEA computers are all pre-programmed for the features shown above. Each AEA product is fully RF protected and receives a complete elevated temperature burn-in and test before it is shipped from the factory.

Ask a friend how he likes his AEA keyer compared to anything else he has ever tried, then JUDGE FOR YOURSELF. See the AEA keyer and trainer family at your favorite dealer.

Advanced Electronic Applications, Inc., P.O. Box 2160, Lynnwood, WA 98036, Call 206/775-7373

Brings you the Breakthrough!

TR-7400 Behind Bars

— something new in S-meters

ne day while evaluating various LED bargraph displays at the workplace, my thoughts momentarily turned to ham radio.

"Hey," I thought. "This bar graph would make a terrific S-meter on my two-meter rig!"

But could it, and the cir-

cuitry, be made to fit? I was sure it could, as I have had the meter out of the TR-7400 to replace the lamp bulb. The only questions remaining were: (1) What is the drive level of the existing meter, and (2) could the drive level be used to drive the display without need of an extra amplifier?

Upon arriving home that evening, a little tinkering with the rig was in order to determine the needed circuitry and circuit-board configuration for the conversion. I have always been one of those who has to build everything on a printed circuit board.

I found that the resistance of the meter was around 600 Ohms and that a dc input of 0.3 V was developed across it at a fullscale reading. I also discovered that this voltage increased to nearly 6 volts if the meter was taken out of the circuit. A quick look at the TR-7400 schematic revealed that a simple diode rectifier and capacitor circuit was used to drive the meter.

The circuit appears twice in the Kenwood, as the meter also reads relative output power in the transmit




Photo A. Completed unit ready for installation. Note the two-board construction.

mode. Each circuit has an adjustment pot inside the rig for trimming the meter. This feature could come in handy later.

Some further experimentation indicated that with a higher resistance load (greater than 600 Ohms), I could get the 1.2 volts needed to drive the bar-graph IC to full scale. I now knew that all the major questions concerning the conversion were answered. I then quickly started design of a PC board. The PC board quickly evolved into a pair of boards.

Sometime in the wee hours, the boards were made, tested, and installed solidly within the TR-7400. The new indicator functioned perfectly and looked as if it had been designed in from the start. The moving bars added quite a touch to the old rig.

The response time of the bar graph is much quicker than that of the old mechanical meter due to the lack of mechanical damping.

Circuitry

The heart of the circuit is the National Semiconductor LM3914 dot/bar display driver. This is an amazing IC in an 18-pin DIP. The LM3914 senses an analog voltage and drives ten LEDs, providing a linear graph-type display. All drive for the LEDs is selfcontained within the IC. thus eliminating the need for external limiting resistors. LED drive control is provided, however, by selecting only one resistor value. Supply voltage may range from 3 to 15 volts without affecting display brightness. Some caution must be exercised at higher voltages, however, as dissipation in the IC may exceed the safe level. I used the regulated 5-volt source within the Kenwood to drive the display.




Photo B. The two boards joined using the rows of large pads. The IC is mounted underneath the board.

The schematic (Fig. 1) shows the circuit to be straightforward. The variable resistor and R1 allow

some scaling of the input voltage for calibration. The values may be changed to suit other installations.

Remember that 1.2 volts is needed at pin 5 of the LM3914 to drive it full scale. Resistor R3 deter-



Photo C. Completed circuit installed within the 7400. About 4/10" is needed between the board and bracket.

FAST SCAN ATV

WHY GET ON FAST SCAN ATV?

- You can send broadcast quality video of home movies, video tapes, computer games, etc, at a cost that is less than sloscan.
- Really Improves public service communications for parades, RACES, CAP searches, weather watch, etc.
- DX is about the same as 2 meter simplex 15 to 100 miles.

ALL IN ONE BOX



TC-1 Transmitter/Converter Plug in camera, ant., mic, and TV and you are on the air. Contains AC supply, T/R sw, 4 Modules \$ 399 ppd below

PUT YOUR OWN SYSTEM TOGETHER



TXA5 ATV Exciter contains video modulator and xtal on 434 All modules 439.25 mHz. wired and tested . PA5 10 Watt Linear matches exciter for good color and sound. This and all modules run on 13.8 vdc. \$ 79 ppd 13.8 vdc. . TVC-2 Downconverter tunes 420 to 450 mHz. Outputs TV ch 2 or 3. Contains low noise

PACKAGE SPECIAL all four modules \$ 239 ppd FMA5 Audio Subcarrier adds standard sound . \$ 29 ppd picture

....\$ 55 ppd

SEND SELF-ADDRESSED STAMPED ENVELOPE FOR OUR LATEST CATALOG INCLUDING

MRF901 preamp.

Info on how to best get on ATV, modules for the builder, complete units, b&w and color cameras, antennas, monitors, etc. and more. 20 years experience in ATV. Check, Money Credit card orders call (213) 447-4565. Order or Credit Card by mail



P.C. ELECTRONICS

2522 PAXSON ARCADIA, CA 91006

Tom W6ORG



mines the display brightness; ten times the current flowing in R3 will flow through an LED. The voltage at pins 6 and 7 is equal to 1.2 volts. LED current is $1.2 \text{ V/1k} = 1.2 \text{ mA} \times 10 \text{ or}$ 12 mA. R3 may be made larger if less current is desired. The jumper from pin 9 of the LM3914 to ground puts the display into the bar-graph mode.

Construction

As the circuit is uncomplicated, layout is not critical. I used the pair of small circuit boards shown in Photo A. The boards make a nice clean installation and ease the job of centering the display. In my unit, I mounted the IC on the nonfoil side of the board

The resistors and trimmer are mounted on the foil side. This makes adjustments readily accessible. Also, the Kenwood has very little room beneath the meter opening.

Photo B shows how the two boards are mated and soldered in place using the flat foil pads on the boards. Be sure the boards are perpendicular and straight when soldering in place. An alternative mounting would

be to use ribbon cable as an interconnect between the two boards. This would allow some freedom as to the location of the larger board.

Installation in the TR-7400

Before mounting the display into the rig, you should verify how far the old meter deflects for some reference input signal. Something that causes almost a fullscale reading is best. This will be used to adjust the new meter to compare with the old one. Remove the old meter, bracket, and connections to the meter. The hole in the center of the new meter will be used for mounting. A 4/10"-long spacer is needed between the board and the mounting bracket. One with a threaded #4 hole is ideal. The old meter bracket will need a hole drilled in it so the PC board can be attached using the spacer and screw. Take care in measuring the location of the mounting hole. You want the bargraph readout to come right up to the front glass in the rig.

Adjustment

After satisfying yourself that the unit is mounted and aligned correctly, connect the black wires from the old meter to the minus

pad on the circuit board. Connect the wire that was on the high side of the meter to the signal input on the board. A new wire must be run for the +5-volts connection. Connect a wire from the PC + input to the pin located on the left side of the rig behind the volume control marked "5 V". This is the internal regulated 5 volts. Trim off the old lamp wire so that it does not short out. Recheck all vour work

Turn on the rig and adjust the trimmer with your reference signal being received to obtain the same reading as you had on the old meter. Replace the cover, and that's it. Just one thought on the display. It is possible to insert ten small LEDs in place of the more expensive bar display. The appearance won't be as nice, but it's great for those on a budget.

Note: A kit of all components will be furnished for \$13.75 ppd. The kit includes: MV 57164 display, LM3914, trimmer, resistors and capacitors, set of printed boards (drilled), and spacer. A set of boards can be ordered for \$3.75 ppd

Order from: MTEC WB3ATP, Box 17133, Pittsburgh PA 15235. (Pennsylvania residents add 6% sales tax.)

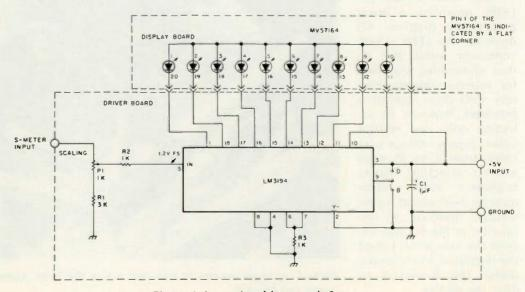


Fig. 1. Schematic of bar-graph S-meter.



MFJ Super Keyboard

For \$279.95 you get: CW, Baudot, ASCII, buffer, programmable and automatic messages. Morse code practice, full featured keyer, human engineering.

Sending CW has always been a task, especially when you get a little tired. Electronic keyers help, but it's still too much work.

Now MFJ has a Super Keyboard that makes sending perfect CW effortless. It also sends Baudot RTTY and ASCII.

"Big deal" you say. "What's so special about that. There are lots of keyboards." Yes, but this one is different.

HUMAN ENGINEERED

A lot of thought has gone into human engineering the MFJ-494 Super Keyboard.

For example, you press only a one or two key sequence to execute any command.

All controls and keys are positioned logically and labeled clearly for instant recognition.

Pots are used for speed, volume, tone, and weight because they are more human oriented than keystroke sequences and they remember your settings.

A meter gives continuous readout of buffer memory and speed. Two characters before full, the meter lights up red and the sidetone changes

PROGRAMMABLE, AUTOMATIC MESSAGES

Four automatic messages and two programmable message memories (A and B) are provided. Messages A and B can be a total of 30 characters. B starts where A ends.

When recalled, each message takes only one character of the buffer. They may be chained and/or repeated via the buffer.

"Well," you say, "that sure is not much memory." But it's more than it seems because of the built-in automatic messages.

For example, type your call into message A. Then by pressing the CO button you send CO CO DE (message A). Press twice to send twice, etc.

The other automatic messages work the same way: CO TEST DE (message A), DE (message A), ORZ (message A).

Special keys for KN, SK, BT, AS, AA, and AR.

TEXT BUFFER

The 50 character text buffer sends smooth perfect code even if you "hunt and peck."

Since each automatic or programmable message takes only one buffer character, this gives a far larger effective buffer.

You can preload a message into the buffer. Then when you are ready to transmit press the control key.

You can hold the buffer by pressing the shift key and space bar.

With the buffer in hold, you can send a comment with an external paddle as a keyer. To resume sending buffer, press the control key.

Simply backspace to delete errors.

RTTY: BAUDOT, ASCII

5 level Baudot is transmitted at 60 WPM. RTTY and CW ID are provided via message A.

Carriage return, line feed, and "LTRS" are sent automatically on the first space after 63 characters on a line. After 70 characters the function is inItlated without a space. This gives unbroken words at the receiving end and frees you from sending the carriage return.

All up and down shift is done automatically. A downshift occurs on every space to quickly clear any garbles in reception.

The buffer, programmable and automatic messages, backspace delete and PTT control (keys your rig) are included.

The ASCII mode includes all the features of baudot. Transmission speed is 110 baud. Both upper and lower case are generated.

MORSE CODE PRACTICE

There are two Morse code practice modes. Mode 1: random length groups of random characters. Mode 2: pseudo random 5 character groups in 8 separate repeatable list. With answer list.

Insert space between characters and groups to form high speed characters at slower speed for easy character recognition.

Select alphabetic only or alphanumeric plus punctuation. Pause function lets you stop and then resume.

IT'S A KEYER, TOO

Plug in a paddle to use it as a deluxe full feature keyer with automatic and programmable memories, lambic operation, dot-dash memories. and all the features of the CW mode.

MORE FEATURES

Tune switch with LED keys transmitter for tuning. Tune key provides continuous dots to save finals. Bullt-in sidetone and speaker.

PTT (push-to-talk) output keys transmitter for Baudot and ASCII modes.

Reliable solid state keying for CW: grid block, cathode, solid state transmitters (-300 V, 10 ma. Max, +300 V, 100 ma. Max). TTL and open collector outputs for RTTY and ASCII.

Fully shielded. RF proof. All aluminum cabinet. Black bottom, eggshell white top. 12"D x 7"W x 11/4"H (front) x 31/2"H (back).

9-12 VDC or 110 VAC with optional adapter.

OPTIONS

MFJ-53 AFSK PLUG-IN MODULE. 170 and 850 Hz shift. Output plugs into mic or phone patch jack for FSK with SSB rigs and AFSK with FM or AM rigs. \$39.95 (+\$3).

MFJ-54 LOOP KEYING PLUG-IN MODULE. 300 V. 60 ma. loop keying circuit drives your RTTY printer. Opto-isolated. TTL input for your computer

to drive your printer. \$29.95 (+ \$3).
BENCHER IAMBIC PADDLE. \$42.95 (+ \$4). 110 VAC ADAPTER. \$7.95 (+ \$3).

A PERSONAL TEST

Give the MFJ-494 Super Keyboard a personal test right in your own ham shack.

Order one from MFJ and try it - no obligation. See how easy it is to operate and how much more enjoyable CW and RTTY can be. If not delighted, return it within 30 days for refund (less shipping). One year unconditional guarantee.

To order, call toll free 800-647-1800, Charge VISA, MC or mail check or money order for \$279.95 for MFJ-494 Super Keyboard, \$39.95 for MFJ-53 AFSK module, \$29.95 for the MFJ-54 loop keying module, \$42.95 for Bencher Paddle, and \$7.95 for the 110 VAC adapter. Include \$5.00 shipping and handling per order or as indicated in parentheses if Items are ordered separately.

Why not really enjoy CW and RTTY? Order your MFJ Super Keyboard at no obligation today.

TO ORDER OR FOR YOUR NEAREST DEALER CALL TOLL FREE 800-647-1800

Call 601-323-5869 for technical information, order/repair status. Also call 601-323-5869 outside continental USA and in Mississippi

Write for FREE catalog, over 60 products

ENTERPRISES. INCORPORATED

Box 494, Mississippi State, MS 39762

The Last PL Generator

— this synthesized unit is the last one you'll ever need

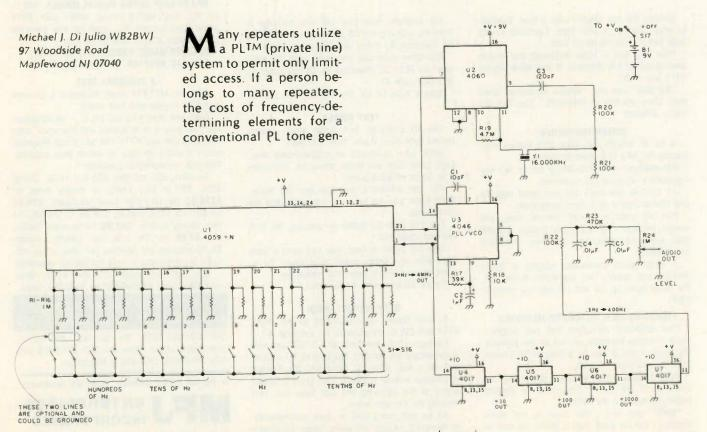


Fig. 1. Synthesized tone generator schematic.

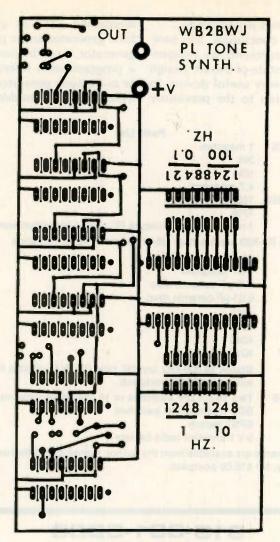


Fig. 2. PC board layout.

erator can quickly get out of hand. Additionally. some clubs change their access tone periodically, and it would be convenient to have a synthesized tone generator that could be programmed using thumbwheel or DIP switches.

My design reflects the need for an inexpensive device that is easily programmed and that can generate stable tones in the frequency range of about 60 to 200 Hz. Table 1 is a listing of the common PL tone frequencies and their designators. As it happened, when I had finished my design I had a more versatile instrument that generated signals from about 4 MHz down to 0.3 Hz.

Refer to the schematic in Fig. 1. The device works as

follows: The 4046 has an internal vco working in the range of about 600 kHz to 2 MHz. The 4060 is used as the reference source, starting with a 16-kHz crystal and dividing by 16 to generate a 1000-Hz reference which is fed to one input of the phase comparator of the 4046. The vco output of the 4046 goes to the input of the 4059 divide-by-n, and the output of the divider goes to the other input of the phase comparator. A phase-locked loop is thus formed, and the vco output is equal to (n) × 1000 Hz, where n is the number programmed into the 4059. As the 4059 is set up, any number from 3 to 9999 can be set on the four thumbwheels or DIP switches. Therefore, the vco could potentially vary from 3000

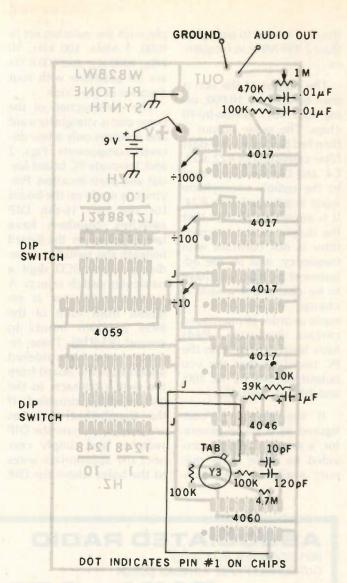


Fig. 3. Parts location.

Hz to 9.999 MHz. At 9 volts, most 4046 chips can work up to about 4 MHz. At higher voltages, frequencies up to about 6 MHz can be realized. If the device is to be used solely

as a PL tone generator, S1 and \$2 could be eliminated and pins 7 and 8 of the 4059 grounded, as the divide-byn number will never go over 2000. I have included S1 and S2 in the event that

Designation	Frequency (Hz)	Designation	Frequency (Hz)
L1 or XZ	67.0	2B	118.8
WZ	69.3	3Z	123.0
LZ or XA	71.9	3A	127.3
WA	74.4	3B	131.8
L3 or XB	77.0	4Z	136.5
WB	79.7	4A	141.3
L4	82.5	4B	146.2
YA	85.4	5 Z	151.4
L4A or YB	88.5	5A	156.7
ZZ	91.5	5B	162.2
L5 or ZB	94.8	6Z	167.9
1Z	100.0	6A	173.8
1A	103.5	6B	179.9
1B	107.2	7Z	186.2
2Z	110.9	7A	192.8
2A	114.8	M1	203.8

Table 1. Subaudible tones and designations.

the user wishes to go higher than 2.999 MHz in frequen-

The output of the vco is then divided by 10,000, using four 4017 divide-by-10 chips. The pulse output is then fed through a low-pass filter consisting of R22, R23, C4, and C5; the audio level to the radio's microphone input is adjusted with R24. It is important to note that the output of the low-pass filter is not constant with frequency, and so the adjustment of R24 may have to be changed if a radical change in frequency is made in order to maintain a certain deviation. Pads have been provided on the PC board so that the vco output divided by 10, 100, and 1000 is available.

If the device is configured as a pulse generator, a switch could be provided to make these outputs available. For example, with the switches set to 1000, 1 MHz, 100 kHz, 10 kHz, 1000 Hz, and 100.0 Hz are all available with four decades of precision.

The construction of the generator is straightforward and involves only a few discrete components. Figs. 2 and 3 provide PC board layout and parts location. Provision is made on the board for the two 16-pin DIP switches. Numbers have been etched on the board beneath the switches to indicate which BCD digit a particular switch selects. A 1-megohm resistor is reguired from each of the 4059 program inputs to ground (R1-R16). These resistors can be soldered underneath the board from the switch contacts to the ground buses provided. If the thumbwheel switches are used, eliminate the DIP switches and simply connect the appropriate wires to the holes where the DIP switches would reside.

In conclusion, this project represents an inexpensive state-of-the-art design of a very useful device. In addition to the previously mentioned uses as a PL tone generator and a pulse generator, it can be used as a programmable reference or as the tone generator for a multi-tone FSK modem.

Parts List

R1-R16 1 megohm **R17** 39k 10k **R18 R19** 4.7 megohm R20-R22 100k **R23** 470k

R24 1-megohm subminiature PC-mount potentiometer Note: R1-R23 are 1/4-W or 1/8-W resistors, 10% tolerance

C1 10-pF ceramic disc C2 1-uF tantalum .C3 120-pF ceramic disc C4,5 0.01-uF ceramic disc 4059 U1 4060

U2 4046 113 U4-U7 4017

Statek 16.000-kHz crystal, type SX-1V (available from Y1 author for \$6.00 postpaid).

Two 16-pin DIP switches or 16 toggle switches or four S1-S16 BCD thumbwheel switches

SPST switch S17 9-V transistor radio battery B1

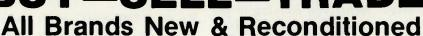
PC boards are available from the author, tinned and drilled on G-10 epoxy, for \$15.00 postpaid.

913-381-5900

ASSOCIATED RADIO

8012 CONSER BOX 4327 OVERLAND PARK, KANSAS 66204

BUY-SELL-TRADE







We Want to DEAL—Call Us—We'll Do It Your Way. **WE'RE #1**



NOTE: SEND \$1.00 FOR OUR CURRENT CATALOG OF NEW AND RECONDITIONED EQUIPMENT.

★ ALSO WE PERIODICALLY PUBLISH A LIST OF UNSERVICED EQUIPMENT AT GREAT SAVINGS. A BONANZA FOR THE EXPERIENCED OPERATOR.

TO OBTAIN THE NEXT UNSERVICED BARGAIN LIST SEND A SELF ADDRESSED STAMPED ENVELOPE

An End to Repeater Time-Outs

- with the IC-211

Anthony R. C. Green VP2EZ, A4XGR, VS6EZ, G4HRD Fai Hon Building 15, Ngan Mok Street Causeway Bay, Hong Kong

hen the Hong Kong Amateur Radio Transmitting Society installed our first professional 2-meter repeater recently, the transmission timer was set to two minutes. I decided that I didn't want the ignominy of timing out the repeater, so, after a little

thought, I evolved a circuit which fits snugly inside the IC-211 microphone and gives me a 10-to-15-second warning before time-out oc-

Very little modification needs to be done in the IC-211. All that is required is a 12-volt source attached to

pin 3 of the microphone socket. This is obtained from 15 of the power unit.

Some modifications are necessary in the microphone plug. There are three wires and a screen braid. The screen must now be wired to provide the only ground wire for the microphone. The now spare wire is used to carry the 12-volt supply to the time-out unit.

The values of R2 and C1 may need slight adjustment to compensate for variations in voltage and capacitance. It should only be necessary to select R2 to give a time-out alert 10-15 seconds before the repeater switches off.

The green LED is mounted on the top of the hand microphone and it is very noticeable when it starts to flash its warning.

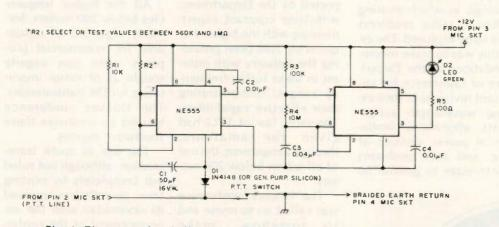


Fig. 1. Time-out circuit flashes LED after one minute, forty-five seconds.

For your TRS-80® send & receive CW / RTTY **FEATURES** ■ Morse practice-random 5 letter words ■M80 Software, PC Board, Manual \$149 ■ Auto Send & Receive RTTY & CW ■CM8O As above in Cabinet \$279 ■Auto numbering contest keyer ■Connects to TRS-80 User Port & Key / ■Interactive graphics custom PIX ■TM8O As above plus demodulator & AFSK \$499 head phone jacks ■ Autotransmitter control PTT ■ M800 Adds advanced RTTY to M80 / CM80 / TM80 \$99 ■ 10 message memories 255 char. ea. ■ Requires Level II Basic & 16K RAM ■ M8000 adds disk based RTTY including Mailbox \$150 ■Uses builtin PLL or external TU ■ Includes hardware, cassette & manual ■ Morse tutorial-10 lessons-corrects mistakes simplest, fastest way to learn the code MCROTRONICS, inc. 1125 N. Golden State Blvd. / Suite G Turlock, CA 95380 (S) Interface available CA residents (209) 667-2888 / 634-8888 Call for Information add 6 % tax We are experiencing telephone difficulties, please keep trying TRS-80 is a recognized trademark of Tandy Corporation.

The History of Ham Radio

-part XII

Reprinted from QCC News, a publication of the Chicago Area Chapter of the QCWA.

he assignment to radio amateurs of the short waves below 100 meters brought about a general awakening to the value of this spectrum. In 1924, the broadcasting industry exerted great effort toward the adaptation of short wavelengths to give their programs added coverage to distant listeners by interconnecting stations across the country.

The Hoover Conference

The Hoover conference was scheduled to meet in the fall of 1924. Invitations were directed to all radio groups interested in the hearings, in which existing technical radio problems were to be explored. The assembly was to make recommendations to the Department of Commerce for important revisions of then-existing wavelength assignments, allocations, limitation of power, division of time, and such problems which relate to general reduction of station interference. Of major importance, however, was the subject of shortwave usage by broadcasters and commercial stations. The amateurs, supported by the Department, with their constant experimenting with the higher frequencies, had been providing the industry with interest in these higher-frequency ranges, demonstrating their effective capabilities. The radio law of 1912 had given the amateurs, through assignment, the use of all waves below 200 me-

The Hoover conference was called on to revise and somehow 'make amends" to a region in the spectrum which proved to be not only large but of great future value.

The conference sessions continued from October 6 to 10, 1924. Although radio broadcasting held the center of the stage as far as the broadcasters and listeners were concerned, the radio amateur had by all odds top interest in the outcome of the deliberations. The situation, with about 600 broadcasting stations on the air, with foreign stations all over the world striving to be heard, with a wavelength revolution having set in, and with practically no worldwide rules and regulations to give direction, loomed chaotic in the radio broadcast world.

All the higher frequencies below 200 meters, formerly regarded as unsuitable for commercial purposes, were now eagerly sought as of major importance for DX transmissions. The Hoover conference was set to scrutinize these shortwave regions.

The use of spark transmission, although not ruled out completely by existing laws, nevertheless received its doomsday with the announcement at the conference that all spark should be discontinued by amateurs as well as the commercials. Spark discharges of whatever type and kind caused much of the interference encountered and should be avoided.

The conference gave the broadcasters five wavebands in the short-wavelength region for use primarily for relay broadcasting. All actions taken at the conference were recommendations to the Department, pending further outcome from future legisla-



Secretary of Commerce, Herbert Hoover.



CLUTTERFREE MODULAR CONSOLES

P.O. Box 5103 Tacoma, WA 98405 (206) 759-1611 89

NEW MFJ ALL BAND XCVR PRESELECTOR

Copy weak, barely readable signals. Reject images, out-ofband signals. 1.8 to 54 MHz. Up to 20 db gain. Automatic bypass. PTT. 20 db attenuator. Use 2 ant., 2 rigs.



Copy weak, barely readable signals. Automatic XCVR bypass.

NEW MFJ-1040 transceiver/receiver preselector lets you copy weak, barely readable signals.

Rejects out-of-band signals, images.

Strong signal ability reduces cross mod, overloading. Excellent signal-to-noise ratio.

Continuous 1.8 to 54 MHz: all HF amateur, shortwave bands. Up to 20 db gain. Gain control. Dual gate MOSFET, bipolar transistors for low noise, high gain, strong signal ability.

Push button switches for 20 db attenuator, ON/OFF BYPASS, 2 antennas, 2 receivers.

Dual coax and phono jacks for antennas, receivers. RF sensing relay automatically bypasses preselector when transmitting up to 350 watts input. Delay control, Jack for push-to-talk.

LED. 9-18 VDC or 110 VAC. 8x2x6 inches. MFJ-1045, \$69.95. Same as MFJ-1040, less attenuator, xcvr auto bypass, delay control, PTT.

Use 1 ant., 1 rcvr. 5x2x6 in. 9 V bat., 9-18 VDC or 110 VAC with optional AC adapter, \$7.95.

Order from MFJ and try it - no obligation. If not delighted, return It within 30 days for refund (less shipping). One year limited warranty by MFJ.

Order today. Call toll free 800-647-1800. Charge VISA, MC or mail check, money order for \$99.95 for MFJ-1040 or \$69.95 for MFJ-1045 plus \$4.00 shipping and handling.

Don't wait any longer to pull out weak, rare DX.

CALL TOLL FREE ... 800-647-1800

Call 601-323-5869 for technical information, order/repair status. Also call 601-323-5869 outside continental USA and in Mississippi.

MFJ ENTERPRISES, INC

BOX 494, MISSISSIPPI STATE, MS 39762



Dateline Dayton Hamvention . . .

To demonstrate the selectivity of our Mark 3CR repeater we keyed a transmitter 15 KHz off frequency and set it directly against the receiver input. Our Mark 3CR didn't even notice the close encounter.

Sure the Mark 3CR can withstand severe interference... it uses both crystal filtering and double conversion. And that's just the beginning. Its performance continues with a transmitter that meets commercial specs plus a microprocessor controller that gives you 39 functions and 13 Morse messages. For peak performance have your own close encounter with a Mark 3CR/ Repeater or Mark 3C Controller.



call or write for specifications ~49 MICRO CONTROL SPECIALTIES 23 Elm Park, Groveland, Ma. 01834 (617) 372-3442

1924 Hoover Conference Frequency Allocation

Meters	Kilocycles	Allocation
200-545	550-1,500	Broadcast
150-200	1,500-2,000	Amateur (160 meters)
137—150	2,000-2,200	Point to point
120-137	2,200-2,500	Aircraft
109.2—120	2,500—2,750	Mobile
103.3—109.2	2,750—2,900	Relay broadcasting
85.6—103.3	2,900—3,500	Public service
75—85.6	3,500-4,000	Amateur (80 meters)/Army mobile
66.7—75	4,000—4,500	Public service/mobile
60-66.7	4,500-5,000	Relay broadcasting
54.5—60	5,000—5,500	Public service
51.7—54.5	5,500—5,800	Relay broadcasting
42.8—51.7	5,800—7,000	Public service
37.5—42.8	7,000—8,000	Amateur (40 meters)/Army mobile
33.3—37.5	8,000—9,000	Public service/Mobile
30—33.3	-1	
27.8—30	10,000—10,800	
25.8—27.8	10,800—11,600	,
21.2—25.8	11,600—14,000	
18.7—21.2	14,000—16,000	
16.7—18.7	16,000—18,000	
5.3—16.7	18,000—56,000	
4.7—5.3		Amateur (5 meters)
0-4.7	64,000—	Beam transmission

The conference concluded by listing wavelengths in effect for one year. All wavelengths from zero (0) to 3158 meters were allocated. The radio amateurs retained the previously-assigned wavebands as confirmed, with minor changes. as shown in the box.

The government departments were authorized to work in the wavebands below 150 meters "with due regard to the authorized use given to other legitimate services."

To be noted was the method of allocating wavebands. Namely, the dovetailing of assigned ranges in such a manner that the frequencies in one band were octaves of those in the preceeding band. This manner of band distribution for all services receiving assignments would, therefore, cause disturbances only to the respective assignees operating from one band to the other. Note the distribution, for instance, for the radio amateurs, all being in harmonic relation:

> 1.5 MHz to 2.0 MHz 3.5 MHz to 4.0 MHz

7.0 MHz to 8.0 MHz 14.0 MHz to 16.0 MHz 56.0 MHz to 64.0 MHz

Theory of Frequency Propagation: Still a Mystery?

There existed an unanswered question in the minds of most. Why are 100-meter waves able to carry across oceans at night with little power? This problem baffled the scientists and radio experimenters in the field. Dr. A. E. Kennelly of Harvard University suggested that there must be conducting layers in the upper regions making possible the transmission of radio waves. The layers most likely represented ionizing action to accomplish such results at long distances. As Professor Kennelly theorized, the greater volume activity of the higher-frequency waves enabled them to cut a sharper conducting boundary surface in the upper air than was possible for the longer waves of the lower frequency. The longer waves had a greater tendency to follow the surface of the earth, thus restricting their efficiency.

The Hoover/White Bills

The changing conditions surrounding radio, especially in the field of broadcasting, definitely necessitated comprehensive legislation by Congress. Hoover had in mind a bill in the form of emergency legislation. He thought of the White Bills which had been pending as holdovers from the previous Congress. In communication with Congressman White, his proposal was submitted in the following form to satisfy the public interest until final legislative policy could be inacted in Congress:

"Be it enacted by the Senate and House of Representatives of the United States of America in Congress assembled, that it is hereby declared and re-affirmed that the ether within the limits of the United States, its territories and possessions, is the inalienable possession of the people thereof, and that the authority to regulate its use in interstate and/or foreign commerce is conferred upon the Congress of the United States by the Federal Constitution.

'That Section 1 of the act of Congress approved August 13, 1912, entitled, An Act to Regulate Radio Communication, is hereby amended by adding at the end of said section the following: The wavelength of every radio transmitting station for which a license is now required by law, its power, emitted wave, the character of its apparatus, and the time of transmission, shall be fixed by the Secretary of Commerce as in his judgment and discretion he shall deem expedient, and may be changed or modified from time to time in his discretion."

The pending White Bill was temporarily sidetracked. The National Association of Broadcasters could hardly disagree with witi

The State of the by state of bill by limiting by placing powers into some appoint mission to prov from unfair dec further suggestion be forthcoming.

A Memorable ARRL Undertaking

The evidence of the pa ularity and the splendid r sults obtained with short waves in the hands of amateurs was clearly exemplified through the experiences conducted jointly with the United States Navy and the ARRL in the summer of 1925

A shortwave station, call letters NRRL, was placed aboard the USS Seattle, flagship of the Navy fleet operating in the Pacific waters. ARRL traffic manager F. H. Schnell assembled the transmitter and receiver along customary amateur radio lines, typically breadboard but compact. Schnell was put in complete charge of the floating station, which was stashed in a small cubbyhole on the compass shack of the ship. There was no other vacant space on board. Schnell strung a single #12 wire vertical antenna up in the rigging of the ship. The Hartley circuit used operated in the 20, 40, and 80 meter bands. For a period of six months. Schnell, as sole operator, made almost daily contacts everywhere. He convinced the Navy personnel that long-range transmissions with low power could consistently outperform on short wavelengths, and had definite value over any of the long wave installations aboard ship.

Trap Dipole (80 thru



Power rated 2kW PEP, approx. 110-ft span

Complete with · wire · traps · end insulators • 50 ft RG-8/U. PL-259 connector · heavy duty cast aluminum and steatite center connector.

At your B&W dealer. 4-Band (40 thru 10M). 55 ft model 370-13 also available, preassembled only.



Made in Bristol, Pennsylvania, by

Barker & Williamson Inc.

10 Canal Street Bristol, PA 19007

This MFJ RF Noise Bridge

lets you adjust your antenna quickly for maximum performance. Measure resonant frequency, radiation resistance and reactance. Exclusive range extender and expanded capacitance range gives you much extended measuring range.



• Exclusive range extender • Expanded capacitance range . Series Bridge

This new MFJ-202 RF Noise Bridge lets you quickly adjust your single or multiband dipole, inverted Vee, beam, vertical, mobile whip or random system for maximum performance.

Tells resonant frequency and whether to shorten or lengthen your antenna for minimum SWR over any portion of a band.

MFJ's exclusive range extender, expanded capacitance range (± 150 pf) gives unparalleled impedance measurements, 1 to 100 MHz. Simple to use. Comprehensive computer proven manual.

Works with any receiver or transceiver. SO 239 connectors. 2 x 3 x 4 inches. 9 volt battery.

Other uses: tune transmatch; adjust tuned circuits; measure inductance, RF impedance of amplifiers, baluns, transformers; electrical length, velocity factor, impedance of coax; synthesize RF impedances with transmatch and dummy load.

Order from MFJ and try it - no obligation. If not delighted, return it within 30 days for a refund (less shipping). This bridge is unconditionally quaranteed for one year.

To order, simply call us toll free 800-647-1800 and charge it on your VISA or MasterCharge or mail us a check or money order for \$54.95 plus \$3.00 for shipping and handling.

Don't walt any longer to enjoy maximum antenna performance. Order today,

CALL TOLL FREE ... 800-647-1800

Call 601-323-5869 for technical information, order/repair status. Also call 601-323-5869 outside continental USA and In Mississippi.

MFJ ENTERPRISES, INC. BOX 494, MISSISSIPPI STATE, MS 39762



MARK 3 \$205

- 144-148 MHz
- 12 channels—crystal controlled • 15 watts
- Special modifications for CAP & MARS available



FM-88 \$299

- 143-149 MHz (synthesized)
 - 25 watt (variable)
 - .25 uv receiver
- Provisions for non-standard offsets (MARS, CAP, etc.)
 - 1 year warranty



- 220-225 MHz
- 12 channels—crystal controlled
 - 10 watts
- If you're not on 220, now is the time to try it with an FM-76

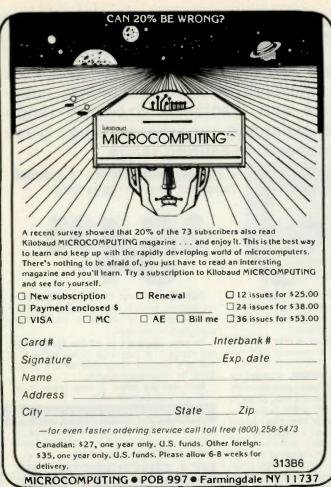
Communications Corp 1911 Old Homestead Lane

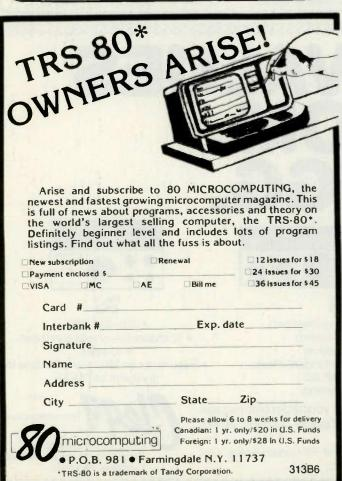
Greenfield Industrial Park East Lancaster, PA 17601

Phone 1 (800) 233-0250 (In PA (717) 299-7221) today to place your order or to request a detailed brochure describing these transceivers and related power supplies, antennas, amplifiers and other accessories.

*Special quantity pricing is available on the MARK 3 and FM-76 transceivers. Get your group together and call for a quote on your requirements.

▶ Reader Service—see page 130







Selling 73 Magazine, the ham radio magazine that offers quality and quantity, brings the ham into your store. Once through the door you can sell him anything.

Our dealers are telling us that "73" outsells them all...so call today and join the dealers who make money with 73 Magazine.

For information on selling 73 Magazine call 603-924-7296 and speak with Ginnie Boudrieau, our Bulk Sales Manager. Or write to her at:

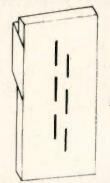
MAGAZINE
MAGAZINE

80 PINE STREET

PETERBOROUGH NH 03458

MICROWAVE

Down Converters



Slotted Array Antennas

> with Down Converter Enclosure

535 00

DOWN CONVERTERS

54500 \$8500 Pre-Assembled \$45°° Variable Power Supplies

Also Available: Microwave transistors, diodes, chip caps, etc.

P.B. RADIO SERVICE

1950 F. PARK ROW ARLINGTON, TEXAS 76010

(817) 460-7071 -404

NEW MFJ VHF Converter lets you

HEAR POLICE/FIRE CA

and more on 2 meter rigs. Receive 154-158 MHz. Direct freq. readout on synthesized, VFO 144-148 MHz FM rig. Covers nearly all FCC allocated police/fire VHF-hi frequencies.



Direct freg. readout on synthesized and VFO rigs. Scanning rigs become police/fire scanner.

Hear exciting police/fire calls and more on your 2 meter rig.

Scanning rigs become police/fire scanner. This ingenious MFJ VHF Converter turns your synthesized or VFO 144-148 MHz FM rig into a hot police/fire receiver (154-158 MHz) with direct frequency readout on your rig.

Enjoy all benefits of your rig such as squelch, excellent sensitivity, selectivity, stability, limiting, AM rejection. For handhelds, too.

Two MOSFETS (tuned RF amp, mixer), bipolar crystal oscillator gives excellent performance.

Bypass/off switch allows transmitting. Won't burn out if you transmit (up to 25 watts) with converter on. Low insertion SWR.

"On" LED. SO-239 coax connectors. 9 to 18 DC. Mobile mounting brackets. 3x4x1 inches

Aluminum cabinet. Black and eggshell white

Order from MFJ and try it - no obligation. If not delighted, return it within 30 days for refund (less shipping). One year unconditional guarantee.

Order today. Call toll free 800-647-1800. Charge VISA, MC or mail check, money order for \$49.95 plus \$4.00 shipping/handling for MFJ-311.

Don't walt any longer to enjoy exciting police and fire calls, order now. Call MFJ or see dealer

CALL TOLL FREE ... 800-647-1800

Call 601-323-5869 for technical information. order/repair status. Also call 601-323-5869 outside continental USA and in Mississippi.

Enterprises, Inc. BOX 494, MISS. STATE, MS 39762

HAM-KEY RADIO TELEGRAPH SENDING DEVICES





* Heavy base. No need to attach to desk

* Deluxe straight key

Anti-tip bracket. Can't tip

Model HK-3M

Now \$1595

Add \$2.00 Shipping & Handling.

- Navy type knob
- * Smooth action

Model AT-B anti-tip bracket only, to convert any HK-3 to HK-3M. \$1.50 Postpaid

CC-3P shielded cable & plug for HK-3M \$1.50°

Add \$.50 Shipping & Handling.



Add \$2.00 Shipping

- & Handling.
- Dual lever squeeze paddle For use with all electronic keyers
- * Heavy base with non-slip rubber feet
- * Paddles reversible for wide or close finger spacing

Model HK-2, same as HK-1 but less base for incorporation in your own keyer, \$16.95

Add \$1.00 Shipping & Handling

CC-1P shielded cable & plug for HK-1 \$2.00 Add \$.50 Shipping & Handling.



Model HK-4

Now \$3795

Add \$2.00 Shipping & Handling.

- Combination HK-1 & HK-3 on same base
- * Straight key may be used conventionally or as a switch to trigger a memory

CC-1/3P Shielded cable with plugs for HK-4 \$3.50

Add \$1.00 Shipping & Handling



Model HK-5A Electronic Keyer

Now \$5495

Add \$2.00 Shipping & Handling.

- lambic circuit for squeeze keying
- * Self completing dots & dashes
- Dot & dash memory
- **Built-in sidetone**
- * Battery operated with provisions for external power
- * Uses Curtis 8044 keyer chip
- * Grid block or direct keying * Speed, volume, tone & weight controls on front panel
- * Use with HK-1 or HK-4





P.O. Box 2B271

Co. ~ 30 St. Louis, MO 63132

Half a Loaf

- charger for 6-volt batteries

ates 6-volt, sealed rechargeable batteries are available through hardware stores and other suppliers. One of these batteries has a 5 Ampere-hour (Ah) capacity. These can furnish standby power for small transceivers and

could be used on Field Days or for other remote applications. The sealed batteries do not have the explosive gas problems associated with ordinary lead-acid car batteries and, hence, can be used safely indoors. I use two 6-volt, 5-Ah batteries in

series to power a small transceiver.

Consider the battery charger circuit shown in Fig. 1. Two outputs are provided to charge two 6-volt, 5-Ah batteries at a time. One of these outputs can be left disconnected if only one battery needs to be charged. The two 12-volt transformers step down the line voltage to the proper battery charging voltage. Note the alternate primary connection for 220-volt operation. Diodes D1 and D2 change the ac to dc for battery charging. Resistors R1 and R2 limit current for proper fast-charging, Lamp L1 serves a dual function: It limits the current when trickle-charging and provides a visual indication that trickle-charging is occurring. The timer terminals short out the lamp for fast-charging.

Parts layout is not critical, except that R1 and R2 should have adequate room to dissipate their heat when fast-charging is used.


The batteries may be left on trickle-charge indefinitely. The timer setting should be reduced to about 4 hours when charging only one battery. Note that when the timer is timed out, the batteries are automatically placed on trickle-charge. A single battery also can be left on trickle-charge indefinitely.

Let us know 8 weeks in a miss a single issue of 73 M Attach old label where in dress in space provided. I label whenever you write tion. It helps us serve you	dvance so that you won't Magazine. dicated and print new ad- Also include your mailing concerning your subscrip-
73 magazine	Subscription Department P.O. Box 931 Farmingdale NY 11737
☐ Address change only ☐ Extend subscription ☐ Enter new subscription ☐ 1 year \$25.00	☐ Payment enclosed ☐ Bill me later
If you have no label handy	, print OLD address here.
	Call
AddressState	
Name	Call
AddressStat	eZip301B55

F1 3/8A	T1	DI IN4004	RI IΩ 5 w	TO POSITIVE TERMINAL OF BATTERY ONE
II5 VAC	I2V IA	D2 IN4004	R 2 I II S W	TO POSITIVE TERMINAL OF BATTERY TWO
1/4 A	72 72			TO NEGATIVE TERMINAL OF BOTH BATTERIES
230 VAC			\	TIMER
CONNECTION FOR 23	OVAC	Fig. 1.		

TENNA-TAPE

\$34.95



This is the best portable antenna we've seen anywhere, and check the low price

Fast and easy adjustment for any portion of 10-15-20-40 meter bands. Made from two 50 ft. steel tape measures coated with mylar, it can be used in-doors or outdoors as a dipole, inverted V, or sloper antenna. Perfect for traveling, camping, or anywhere!

Chart included showing exact tape measurement for each band. Tapes crank into compact, high impact, housing for convenient and lightweight storage.

Not a kit, ready for use with end insulators & center fitting for 52 ohm feedline with PL 259. Money-back guarantee.

Send SPENCER PRODUCTS

money order for \$34.95 & \$2.50 postage, & handling to

18 Reynolds Avenue Cortland, NY 13045



BEAT YOUR BATTERIES!

OPERATE your SYNTHESIZED MT from any 13-30v D.C. source- Auto, Truck, Light Aircraft (12 or 28v system), Home Power Supply!
STEWART's New BATTERY-BEATER provides the proper REGULATED voltage for your rig and plenty of current for CONTINUOUS FULL POWER TRANSMIT! All day travel, all evening Simplex Net with NO QRT

NOT a battery charger but a FULL POWER SOURCE with Fused Circuit to protect your rig!

RUGGED ALUMINUM CASE (except ICOM unit is built into IC-BP4 case for slide on/slide off power supply change!)

YOUR NICADS REMAIN IN PLACE (except ICOM). Simply unplug for INSTANT PORTABILITY!

DESIGNED by an engineer from NASA's Jet Propulsion Laboratory with components rated 50% beyond

requirements!

•PRE-WIRED JACK (except ICOM) and detailed installation instructions supplied!

•5 FT. power cord. VELCRO pads supplied to mount anywhere! 1 FULL YEAR WARRANTY!

•PRICE: All models- \$25,00 Post Paid. Ca. Res. add \$1.50 Tax. C.O.D.'s- You pay Postage and C.O.D. fees.

•NOW AVAILABLE for TEMPO S-1, S-2, S-5, KENWOOD TR-2400 (Retains Memory!), and ICOM IC-24/7!

•PHDNE: 1-213-357-7875 Collect for C.O.D.

PHDNE: 1-213-357-7875 Collect for C.O.D. STEWART QUADS P.O. Box 2335 Irwindale, Ca. 91706

RTTY/CW FOR THE TRS-80*

ROM-116

RTTY/CW Operating System



FEATURING:

- ASCII-BAUDOT-CW
- SPLIT-SCREEN VIDEO
- REAL TIME CLOCK

PLUS:

- Word-wrapping
- Two serial ports 45.45 to 9600 Baud



P O Box 892 Marysville, Washington 98270 (206) 659-4279

- Serial ports use USARTS
- Automatic CW/ID
- Program status continuously displayed
- Instantly change: program status Baud rates ASCII/Baudot modes
- Transmitter under program control
- Self tracking CW speed
- LLIST & LPRINT usable on any serial printer
- All software easily transferred to disk
- Requires LEVEL II 16K RAM Model I or Model III, external terminal unit
- Includes pc board, cabinet, software & manual
- Unconditionally guaranteed for 30 days
- Limited parts & labor warranty for 90 days
- ASSEMBLED & TESTED \$300 Washington residents add 5.3% sales tax



Copy RTTY, ASCII and Morse from the palm of your hand.



Have you waited to get into code reading until you found out what this latest fad was about? You can stop waiting. because it's no longer a fad.

Amateurs everywhere are tossing the gigantic clanking monsters of yesteryear that once performed Job Of reading radioteletype. They are trading them in for state-of-theart code-reading devices that are incredibly small, noiseless if desired and infinitely more versatile than their antique predecessors.

Kantronics, the leader in code-reading development, has just introduced the latest and most-advanced breakthrough in the copyling of Morse code, radioteletype and ASCII computer language.

The Kantronics Mini-Reader reads all three types of code, displays code speed, keeps a 24-hour clock, acts as a radioteletype demodulator and reads all of its decoded information out on a traveling display of 10 easy-to-read characters. It is so compact that it fits in a hand-held, calculator-size enclosure.

At \$314.95, the Mini-Reader outperforms anything within another \$400 of its price range

Call or visit your Authorized Kantronics Dealer now to find out what the latest in technology has done to code-reading.

K Kantronics

(913) 842-7745 1202 E. 23rd Street Lawrence, Kansas 66044

The Great Aluminum Cover-Up

-how to paint the stuff

Editors' Note. Various potentially dangerous chemicals are used in cleaning and preparing aluminum for painting. Along with the author's suggestions, remember to provide proper ventilation of your work area and that many chemicals can damage skin and eyes. Also, acetone and lacquer thinner are highly flammable. 1-1-1 trichloroethylene may be more difficult to obtain in hobbyist quantities but is one of the non-flammable "safety solvents." Above all, if you are not sure of a chemical's risks, assume the worst. Either find out how to use them safely or don't use them!

et's face it, aluminum is hard to paint. Sometimes we'd rather switch than fight.

Wood cabinets are great if you want the antique look, but it doesn't fit in well with the rest of your modern gear-and the shielding properties are not the best. Steel takes paint easily, but the material is hard to work with. Drilling is okay, but the stuff sure dulls a nibbling tool fast. Also, bending a fair-sized piece is more than my small brake can hack. Sheet steel is not the most readily available material for the home hobbyist, anyway. Aluminum is the ideal material to work with, if only it could be finished easier.

There is, of course, the trend toward plastic covering materials. Although dry transfers will adhere reasonably well to plastics, decals can be a problem. Also, the available textures and colors may not suit your needs.

There is the old standby of etching in a lye bath, but I get tired of all the satin aluminum panels staring me in the face, and sometimes gray stains which are not removable appear during the process. A good etch involves many of the same steps I'm going to

cover below, so why not paint? The fact is, it is possible to paint aluminum reliably.

I began to understand the secrets of painting aluminum when I started construction of a home-built airplane. Aircraft people worship aluminum for its structural properties, so they had to learn to put on finishes that would not come right off. The primary secret of this process is that cleanliness is next to godliness! You will not get paint to stick to aluminum if any grease or oil is left on the surface.

There are two types of cleaning agents useful for cleaning aluminum. One is a solvent cleaner, such as acetone or trichloroethylene. The other is a detergent cleaner. Although the latter is generally a more powerful degreasing agent, it does react with aluminum and it has other problems. The more powerful detergents are quite caustic and combine chemically with aluminum. This is not always bad, but you may not want that action. Also, whereas solvents will evaporate completely from a surface, the detergent may leave a soapy residue. (You may clean off this residue with a solvent.)

As a general rule, keep the aluminum panel or piece reasonably clean as you work with it. Of course, fingerprints are inevitable, but don't plop the piece in a grease smudge when you set it down, and never leave a piece of aluminum sitting on a concrete floor because concrete and aluminum react strongly.

When all the drilling, cutting, and filing are done, you are ready for finishing. Clean the part in a mild detergent. Rinse thoroughly with plenty of water. Wait —don't pick up that piece! Even if you think your hands are clean, oil will appear on your skin very rapidly. From this point until the piece is primed, it must not be handled with bare fingers. Although paper towels can be used if you are careful, I recommend wearing plastic or rubber gloves.

The next step is called chemical conversion. The idea is to replace the surface layer of aluminum with some chemical to which the pain will adhere better. Although there are special mixtures sold for this purpose, they are not usually easy to come by. The easiest and cheapest way I have found is to use a

product called Aluminum Jelly (although Naval Jelly also will work). This stuff is found in most hardware stores.

Brush the goop on, let it sit for a few minutes, and then rinse it off, using lots of water. You won't notice any change of appearance at this point. Next is a twostep cleaning process. Again use the mild detergent, followed again by a thorough rinse. Now, clean it with a solvent cleaner. such as lacquer thinner or trichloroethylene. Unfortunately, this immediately raises a problem. These solvents will probably dissolve your gloves! For this step you must use your bare hands, handling the aluminum part with a paper towel. Now we are ready to paint.

Aluminum must be primed with a zinc chromate primer. Don't settle for anything else. There are two kinds of zinc chromate primer. One is yellow, the other is green. The green stuff is recommended for aluminum, but unfortunately it is hard to get. The yellow kind is found in most hardware and paint stores, and will work, although it should be your second choice. Try to find the green primer at aircraft supply

stores. It is available in spray cans

Applying the primer calls for a good spraying technique. The primer dries pretty fast, so you can give the piece a quick, light coat, wait one or two minutes, and then give it a heavy coat. This helps to prevent runs. If after the piece dries you have any runs, "orange peel," or dust in the finish, sand carefully with number 600 sandpaper. If you have to sand, remember to wear gloves, and do a follow-up by cleaning with isopropyl alcohol. This solvent will remove a reasonable amount of crud, while not dissolving the primer.

Now you are ready for painting. If spraying, I recommend that you buy the type sold for painting plastic model airplanes. There is a tremendous selection of colors available, both matte and glossy. More important, however, is the spray head. These spray cans have heads with tiny holes which give an extremely fine spray, producing a very smooth finish. After spraying, allow at least twenty-four hours for drying, especially if you are dealing with more than one


Next, letter the panels with dry transfers or decals. Whichever you use, they should be protected by a clear finish. So, again from the model paint counter, use either a clear matte or clear gloss spray. Be careful when spraying a clear finish, because it is very easy to put it on too thick. Use very thin coats, especially on the matte. The matte will dry in a few hours. The gloss should be put on until it first begins to look shiny, and then it should not be handled for twenty-four hours.

There, that wasn't hard, was it? It was? Yes, but aren't the results worth











Contest Keyer

Brings you the Breakthrough!

All AEA in stock for quick delivery Call for quote on Morsematic, Contest Keyer, Keyers & Trainers. Special Package Deals available with Bencher Paddles CALL NOW!!! TOLL FREE!!!



DELTA and OMNI-C

IN STOCK - CALL FOR YOUR PRICE TOLL FREE!!!

We have the lowest prices, fast delivery, free shipping most items, & TOLL FREE Orderline.

Also Stocking: AZDEN-ICOM-BENCHER-HYGAIN-KANTRONICS-LARSEN-MIRAGE-AVANTI & MORE

Pecos Valley Amateur Radio Supply

OPEN 10-5 M-F & 10-4 Sat MC & VISA Welcome

112 W. First St., Roswell, NM 88201 • (505) 623-7388 in New Mexico, Evenings, & Sundays

Home-Brew X-Band Wavemeter

- indispensable test gear for microwave mavens

he need to know the operating frequency of an amateur signal in the X-band assignment can be met with an adjustable cavity wavemeter and a detector. The cavity can be adjusted so that it accepts a small amount of power from the transmitter, and the detector, which is coupled loosely to the cavity. "sees" this energy and converts it to a small current that will operate a microammeter, which serves as a resonance indicator.

The wavemeter must

Band Cavity
have Meter

12475 - 10.10
- 0.53
- 70.612

Photo A. Cavity wavemeter for X-band.

have some sort of dial which can be calibrated in frequency. The accuracy of this calibration will depend upon many factors, such as the temperature stability of the cavity, the resettability of the adjusting system, and the exactness of the calibration reference. There are others, but these are the three which will concern us while constructing a suitable unit. The other problems will become evident as we move along.

A cavity wavemeter is a parallel resonant circuit (see Fig. 1). You have used these devices as traps in the output of your transmitters on the lower frequencies and in many other circuits of your equipment. The operation of a microwave unit isn't different from those. The Q of the circuit in

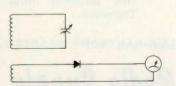


Fig. 1. Parallel resonant equivalent circuit of wave-meter.

which it is used and the Q of the wavemeter itself make the difference for a calibrated frequency reference. A microwave cavity such as the device we are about to construct can have a working Q of nearly 3000. The working Q will depend upon the loading of the cavity and several other factors.

An important limitation to recognize is that the device we are making will put you within the band limits, but it is not an absolute frequency meter.

A cavity wavemeter circuit diagram might look like the circuit shown in Fig. 2. A difference in the circuit when using waveguide for the transmission line will be, for example, that the coupling loop in Fig. 1 is a

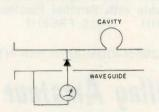


Fig. 2. Cavity wavemeter circuit diagram.

one-turn link to the tank coil. In the microwave configuration we will use, this is simply a small hole in the E-plane wall of the waveguide. The diameter of the hole determines how much coupling there is to the tank circuit, which, in our case, is the cavity. The diameter of the hole controls coupling and many other factors. It must be placed carefully so that the match to the transmission line will not be upset

Now, let us examine the construction of a cavity wavemeter for X-band. (See Fig. 3.) The cavity we will construct is, in microwave parlance, a right circular cylinder cavity operating in the TE₀₁₁ mode. It is mounted on the E-plane of an X-band waveguide, off center so that the center of the cavity will sit directly centered over a hole in the waveguide. This hole is called an iris hole. The remainder of the cavity bottom, which hangs over the waveguide, is covered with a brass half-circle soldered in place. This is shown in

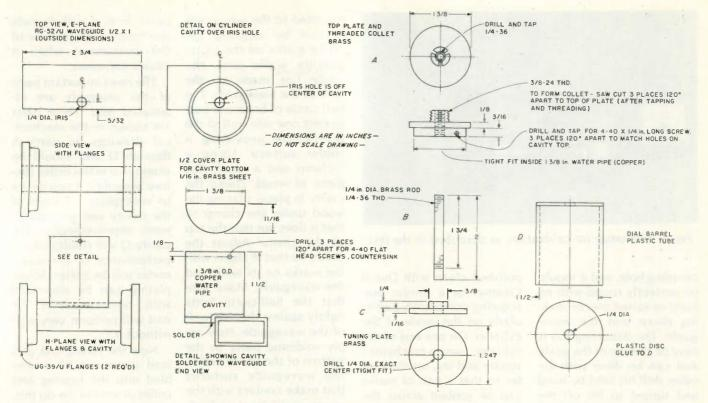


Fig. 3. Construction details for cavity wavemeter.

the photos and drawings accompanying this article.

Tuning of the cavity is accomplished by varying its length. This is done by moving a circular plate longitudinally within the cavity cylinder. A lead screw fastened to the circular plate serves as the device to move it into the cavity. The lead screw must have very fine threads, and the bushing which guides it also must have threads that fit well. A set of three cuts equally spaced around the diameter of the bushing will serve as a collet-threaded bushing when fitted with a small compression nut and lock. This particular part of the construction should be given great care since it directly affects the resettability of the wavemeter. In a commercial unit, a micrometer barrel often is used to control the circular plate motion, giving a high order of accuracy.

In the design shown, a barrel similar to a micrometer was used. It is larger, however, allowing the calibration to be inscribed

more easily—and for me to read without my glasses

The disk is constructed from a piece of flat brass at least 1/16" thick. Dimensions of the disk shown in the drawings should be followed carefully. As you will note, the dimensions allow only .03-inch spacing between the wall and the disk edge. This means that the drive mechanism must also be placed in the center of the drive holder. In each case, it is best to have your friendly machinist fabricate these pieces on a lathe. This means that the top cover, the disk, and disk holder all must be centered exactly or the disk will rub on the cavity walls.

The disk must have some absorbing material added to the back of it. This is necessary because the back of the cavity—that is behind the disk-otherwise can support resonances which wll be coupled weakly from the waveguide and will produce unwanted responses which can mislead the user. The absorbers may be constructed from a disk made

of a piece of attenuator card. If you have access to powdered iron material. paper can be shaped around the periphery of the disk to make a form. Mix the powdered iron particles with some coil dope and pour in enough to make a level surface about 1/16" thick. Be sure that the surface is held level while the mix is hardening. (Powdered iron can be obtained from cup core manufacturers or, if you are really ambitious, you can make your own simply by crushing a cup core with a steel roller. Make sure that the particles are very small.) After the mix has hardened, be sure to remove all of the paper and glue from the edge of the disk.

Next, construct the waveguide section by mounting the two flanges, one on either end of the guide. This is done by cutting the waveguide ends square and then removing all burrs from them with a smooth file. Each end will have a flange soldered in place. This is done simply by sliding the

flanges on each end of the guide, after first applying a small amount of soldering paste (flux) to each end. Now heat the entire assembly until the flux runs and turns the copper waveguide a deeper color. Apply just enough solder so that it will run around the joint. When this operation is completed, lap the ends of the flanges against a piece of very fine emery paper. Now inspect the joint to be sure that there are no gaps in the solder around the face of the joint.

Next, measure the distance between the rear butts of the flange, and in the center of this distance, using a square, draw a line across the E-plane of the waveguide.

On one side of the guide lving on this line, place a centerpunch mark at the distance from the outside wall shown in the mechanical assembly drawing, Fig. 3. Now drill the hole also described in this detail. Deburr this hole inside and out of the guide so that it is smooth. This is the iris




Fig. 4. Test setup for calibration, as described in the text.

coupling hole, and it should be perfectly round with no burrs or raised pieces sticking down into the waveguide. The deburring job is easy on the top of the guide and can be done with another drill bit held by hand and turned to lift off the burr. The inside of the waveguide may be done with a very small bladed knife such as an X-acto® scalpel. This can also be done from the top of the waveguide by inserting the point into the hole against the burr.

Clean a piece of copper pipe (shown in the assembly drawing) as the cavity cylinder. It should be free from all burrs on each end and polished clean with Dutch Cleanser or a similar potscouring compound, particularly on the inside of the cylinder. On one end of the cylinder, using a machinist's square and try, set the center so that a pair of marks can be scribed across the open face of the cylinder and on the end of its side

Using flux here, too, solder the half-circle of brass in place so that it lies on the two scribe marks just made to the bottom edges of the cylinder. Now the bottom of the cavity will be half closed. Use acid-base soldering flux for this operation.

The cavity may now be

Photo B. Wavemeter parts and bottom view of the cavity, showing how it is offset from the waveguide.

mounted to the waveguide section by aligning the scribe marks on the cavity outside walls with the scribe line made on the face of the waveguide. The half circle of brass will butt against one side wall of the waveguide providing a solder surface. Using a C-clamp and a small, flat piece of wood, clamp the cayity in place, placing the wood under the clamp so that it does not mar the top of the cavity. Adjust the cavity so that it aligns with the marks on its walls and the waveguide. Make sure that the half-circle butts tightly against the side wall of the waveguide. Now apply soldering paste to the bottom of the cavity and to the waveguide surfaces that make contact with the cavity parts. Heat and solder, using just enough solder so that it will "run" when the assembly is hot enough. Let the assembly cool thoroughly before removing the clamp.

When the soldering is completed, the waveguide section should have the cavity mounted off-center on the guide with the iris hole off-center with the diameter of the cavity (see Fig. 3 details). The cavity should be in line with the scribe marks previously described as the alignment lines. If this is not the case, but the alignment marks are only a very few thousands of an inch off, do not rework to improve the alignment: this small deviation will not degrade the operation of the wavemeter too badly. Inspect the inside of the cavity where it mates with the waveguide and be sure that solder has completed the "run" around the entire cavity surface that is in contact with the waveguide.

When all soldering is complete on the waveguide and cavity body, wash off all soldering paste with very hot water. Any traces of the paste or acid will degrade the future performance of the instrument when it causes corrosion.

The most important parts of the assembly are attempted next. These parts are shown in the mechanical drawings as parts A through D and should be assembled in this order. (Before assembly, if you desire to silver-plate all parts of the cavity and waveguide, some improvement of the cavity Q will result and the performance of the wavemeter will be better. Silverplating can be dispensed with, however, since the unit will perform very well without it.)

Now the tuning disk and lead screw can be assembled into the bearing and collet assembly. To do this. place a lock nut of the compression type (as found on most screwdriver-adjust locking pots) on the collet-see A in Fig. 3. The locking nut is a device which has inside tapered threads, 3/8-24, and is about 1/4-inch thick. It will compress the collet against the lead screw threads causing it to move tightly in the collet bearing. Put the nut on so that it is loose.

Now, from the opposite side of the bearing plate (A). insert the threaded end of the brass 1/4-inch rod and screw it up through the collet until about an inch of it is exposed. This item is labeled B in Fig. 3. Now install piece C, the tuning disk, on the end of the brass-threaded rod. Gently heat this piece and solder it to the threaded rod, taking care not to get solder in the fine threads. When the piece is cooled, wash off all solder paste. Now, on the back of the tuning plate, add the powdered iron as described earlier.

When the three pieces have been assembled, insert the tuning plate into the cavity and align the top plate so that the three

screw holes in the cavity wall top mate with the three threaded holes for the three 4-40 flat-head screws, which can be found on the side of the top plate (A). Press the top plate down firmly into the cavity and install the screws to hold the plate firm.

Now screw in the tuning plate by adjusting the threaded rod; see that it moves in and out of the cavity easily, and adjust the collet lock nut so that the rod moves firmly but not hard. Now put a dab of Super Glue® on the lock nut, taking care not to get it in the cracks of the collet and on the lead screw threads. This will lock the collet lock nut in place.

Now the last piece, D, can be assembled. Simply glue the plastic disk to the top of the 1-1/2-inch diameter tube. This tube can be made from any available plastic or metal material. It fastens to the extended end of the threaded brass rod with two 1/2-36 nuts. Place one nut on the end of the rod and engage enough threads to allow about 1/4" to protrude through the assembled dial barrel (D). Then place another nut with the same threads on the rod and tighten until it is firm and the tube will not rotate. Now you have a micrometer barrel dial and a completed assembly. When rotated, it actuates the threaded lead screw and serves as a dial. It should move freely without touching the outside walls of the cavity. Cover the outside of this tube with a piece of paper. Also cover the cavity outside wall with white paper so that calibration marks can be added.

To calibrate the wavemeter you will need a signal source which can be tuned over at least the amateur assignment. Calibration points beyond the band on either end are a valuable asset and should be in-

cluded. The source can be your uncalibrated X-band transmitter, a signal generator, or simply a klystron and power supply. A calibrated wavemeter and an attenuator ending in a crystal detector mounted in a waveguide adapter make up the waveguide components required for calibration. A meter to register the crystal current will serve as the reaction indicator. Fig. 4 shows how to connect these devices for calibration.

Let's assume you are using a klystron and power supply to do the job. Be sure that the klystron is oscillating in a mode that will not stop or "squeg" during the operation. Once it is oscillating, adjust the attenuator to provide a threequarter scale reading on the current meter. Set the klystron so that it is in the range of 9.8 GHz to 12 GHz by adjusting its frequency control. Now adjust the calibrated wavemeter (which we will call the reference wavemeter from now on) until you see a pronounced dip in the output-current indicating meter. By adjusting the frequency control on the klystron and the reference wavemeter, you should be able to set up the starting calibration frequency of 9.8 GHz. When you have this frequency and you are sure of it, detune the reference wavemeter. Now tune the device you have just constructed until you get a similar reaction on the output-current meter. The dial barrel will be quite near the top of the wavemeter cavity. Now simply make a pencil or pen mark on the calibration dial paper, using the moving barrel edge as a guide for your pencil.

Continue the calibration process, setting the frequency changes in 50-MHz steps, for a start. Put the coarse calibrations on one side of the calibration line and fine steps on the other

Computer or Electronics

BUSINESS INVESTMENT

W9LYH is looking to <u>buy</u> a small electronics business based in the southeastern United States.

The business should be:

- Well, managed
- Profitable
- Have sales between \$500,000 and \$5,000,000
- And have growth potential

Be sure to contact me with your lead: Stew Siebens 1401 North Western Avenue Lake Forest, Illinois 60045 Telephone (312) 295-2010

side. If you decide to make the calibration steps at a finer set of divisions after you have done a coarse calibration, do not remove the coarse steps; they can be your check points to check out how well the device resets.

The drawings showing the mechanical construction of the wavemeter are supplemented by photographs so that you can verify how the assembly goes together. It is not difficult, and most amateurs who have had experience with hand tools should be able to complete the unit satisfactorily. It is hoped that the meter will be helpful to those amateurs who want to know that they are within the X-band confines.

To use the wavemeter in your rig, simply place it in the waveguide circuit, which is the output toward the antenna, then tune it until you get a reaction in

your power-output indicator, read off your frequency, and then detune the wavemeter. You may leave it in the line since it will cause very little loss to your output.

Materials for this device were obtained from Lectronic Research Labs, Inc., Atlantic and Ferry Ave., Camden, New Jersey. All of the materials for waveguide components are listed in their catalog. There are numerous other sources of material for this band and others, but this catalog should be in the hands of all microwave enthusiasts.

All letters with questions regarding this and other articles I have written will be answered if the writer includes an SASE. All telephone calls also will be answered, but please remember what your time zone is so that I don't get your call in the early hours of the morning.

The Real-World Connection

- add up to four I/O ports to your TRS-80

hen I recently acquired a TRS-80, the first device that I wanted to interface to it was my music

synthesizer (73 Magazine, November, 1978). It requires three output ports. Unfortunately, there is no

Photo A. Interconnect cable and top view of a wirewrapped I/O board. The 2 × 20 header at the left accepts one end of the interconnect cable. The other end of the cable attaches to the connector at the rear of the TRS-80 keyboard unit. The 2 × 8 (output) and 2 × 9 (input) headers provide connections to the I/O ports. ICs (starting at upper left, clockwise) are a 74LS138, 74LS155, 74LS374 (output), 74LS374 (input), 74LS368, and 74LS368. Empty sockets are for additional (subsequently added) output 74LS374s. Terminal strip provides connections to unregulated power supply. LM309K regulator and tantalum capacitor are at lower right.

inexpensive, commerciallyavailable way to provide I/O for the TRS-80, but a home-brew device is easy to build and not at all expensive. A version with one input port and one output port costs about \$22 (not including the unregulated power supply). Each additional port, up to a total of four of each kind, costs about \$2.50.

Fig. 1 is the schematic of

such a one-input/one-output device (easily expanded as described later).

The TRS-80 points to an I/O device by means of address lines A0-A7. The six more significant of these lines drive the select and enable inputs of a 74LS138 one-of-eight decoder. The YO output of the 138 is low whenever 1000 00XX appears on A7-A0. This output drives the enable inputs of




Photo B. Bottom view of the I/O board. The 2 × 20 header is at the right. The electrolytic and ceramic capacitors for the regulator circuit are at the left. Power buses are 1/8"-wide adhesive copper strips made by Circuit-StikTM. Small white spots are paint used to mark correct positions for the sockets and headers. Terminating resistors (input port) were added after the photograph was taken.

a 74LS155 dual two-line-tofour-line decoder, while address lines A0 and A1 drive the select inputs, and the IN and OUT lines each drive one of the data inputs of the 155. The IN line must be inverted since the 1C data input of the 155 is itself inverting. The net result at the outputs of the 155 is a set of four IN strobes and a set of four OUT strobes, each of which is completely decoded and which correspond to device numbers 80, 81, 82, and 83 (hexadecimal).

The 74LS374 is a good choice for the port functions proper. It is a positiveedge-triggered (CLK input) octal D flip-flop with tristate outputs that are enabled via the OC input. When the 374 is used as an output port, the data lines from the TRS-80 drive its D inputs (via buffers), one of the OUT lines from the 155 drives its CLK input, and its OC input is tied to ground. Note that data from the 74LS368 buffers is inverted. Using 74LS367 buffers avoids this since they are non-inverting, but at the expense of an extra IC to provide the inverter for the IN line

Adding another output port simply involves connecting another 374 to the buffer outputs and using one of the remaining OUT strobes to drive its CLK input

When the 374 is used as an input port, its outputs drive the data lines to the TRS-80 and one of the IN strobes from the 155 drives the OC input of the 374. The clock and data inputs of the 374 provide the port function. Substituting a 74LS373 for the 374 provides a tracking (rather than clocked) input. The outputs of the 373 track its inputs as long as its CLK input is held low.

Adding another input port simply involves connecting another 374 (or 373)

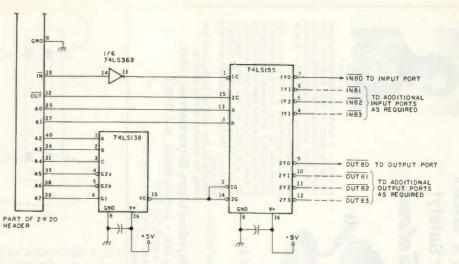


Fig. 1. Schematic of strobe generator circuit. Unmarked capacitors are 0.1-uF, 25-volt disc ceramic

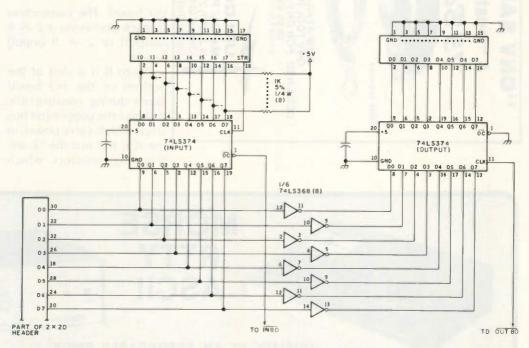


Fig. 2. Schematic of port function circuit. Unmarked capacitors are 0.1-uF, 25-volt disc ceramic. Tie enable inputs (pins 1 and 15), unused data inputs (pins 2, 4, and 6), and ground pin (8) of the 74LS368s to ground. Tie +5-volt pin (16) of each 74LS368 to +5 volts and bypass to ground via a 0.1-uF, 25-volt disc ceramic capacitor.

to the data lines and using one of the remaining IN strobes to drive its OC input

Photo A shows the connector cable and the top of a wire-wrapped I/O board which provides one input port and four output ports. The connector cable shown is made of junk-box parts. An AP Products 924005-6R socket/jumper (Jameco Electronics) and an AMP 88103-1 card edge connector (several sources) provide an easily-obtained al-

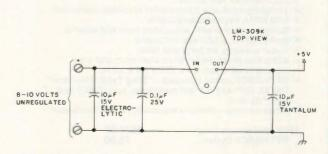


Fig. 3. Schematic of power-supply regulator. The 10-uf capacitors are tantalum and electrolytic; the 0.1-uF capacitor is disc ceramic.

ternative. The card edge connector mates with the PC fingers on the TRS-80

keyboard unit, while the socket/jumper connects to the 2 × 20 header on the



Bill Salorno

M

"ONV SAFETY BEL

"must" for Safety!

in workers, m

Ion body comfort pad is see, 9500 lb. test nylon wesin or latex treated for a The belt is adjustable up. 'is fitted with to Onto one is s afely Bell" is h. "7" rings. Onto c. "4" dameter n. "4" dameter n.

wide nylon body which i

BELT

JNV TOOL PULL FOR ONV SAFE

DESIGNED

Immediate UPS Del'y

Brook, N.J. Z • Saddle

Communication 7. P.O. Box 902 • Saddle B 1) 279-7528 • (800) 526-5277 481 Getty Ave. • Paterson, N Inipage Telex: 642597 481 Jnip

Mail To: N.J. (201) 2 (Office) 48 Cable: Uni

30 40 LINES TO TRS-80 TO I/O BOARD TOP VIEW

Fig. 4. Schematic of interface connector. Viewed from the rear of the TRS-80, pin 1 is the upper-left finger and pin 40 is the lower-right finger on the PC board.

I/O board. The connection to each port is via a 2 × 8 (output) or 2×9 (input)

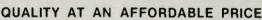
Photo B is a shot of the bottom of the I/O board taken during construction. It shows the copper-foil bus strips which carry power to the ICs, but not the 1k terminating resistors which were added later.

Building the board required only three evenings, including one just to set up the epoxy which holds the sockets and headers to the perfboard. In operation, the board has been glitch-free For the time and money involved, it can't be beaten.



OSHA Approved

MORSE ASCII



MKB-2000

- Complete set of alphanumeric, punctuation, and special function keys
- 512 character text buffer
- 10 reprogrammable 50 character message memorles
- 5-99 WPM, keyboard selectable
- Built-in sidetone with adjustable tone and volume Buffer/Memory fullness indicators

- 1 year warranty on parts and labor Attractive anodized brushed aluminum and gray wrinkle finish case, only 13.3 x 9.4 x 3.5 in.
- RTTY/ASCII option includes—"Brag Tape" Interface, CW ID, QBF and RY test messages, auto CR/LF and LTR/FIG shift
- Other options-Memory expansion, AFSK modulator

MKB-2000 (Morse Only) RTTY/ASCII Option

\$319.00 75.00

MVD-1000

- Copies Morse Code directly from your receiver
- Automatic speed tracking with self calibration
- 6-60 WPM speed range
- Manual speed tracking to give operator more
- Active filters and digital sampling for increased noise rejection
- Operates with any TV set, no expensive monitor needed Two page display with 16 lines of 32 characters per
- page Attractive anodized brushed aluminum and gray wrinkle
- finish case, only 3 x 10 x 10 in

RTTY/ASCII option includes demodulator

MVD-1000 (Morse Only) RTTY/ASCII Option

\$369.00

Send For

Free Information

ELECTRONICS, INC.

Add \$5.00 per unit for shipping U.S.A.



787 BRIAR LANE, BELOIT, WISCONSIN 53511 (608) 362-0410



... at last ... vour shack organized!

A beautiful piece of furniture - your XYL will love it!

\$16450 S-F RADIO DESK

Deluxe - Ready to Assemble

Designed with angled rear shelf for your viewing comfort and ease of operation.

FINISHES: Walnut or Teak Stain. Floor Space: 39" Wide by 30" Deep

Additional Information on Request. Checks, Money Orders, BankAmericard and Master Charge Accepted.

F.O.B. Culver City. (In Calif. Add 6% Sales Tax.) DEALER INQUIRIES INVITED

S-f Amaleur Radio Services

4384 KEYSTONE AVENUE . CULVER CITY, CALIF. 90230 - PHONE (213) 837-4870











Featuring Kenwood, Yaesu, Icom, Drake, Ten-Tec, Swan, Dentron, Alpha, Robot, MFJ, Tempo, Astron, KLM, Hy Galn, Mosley, Larsen, Cushcraft, Hustler, Mini Products, Bird, Mirage, Vibroplex, Bencher, Info-Tech, Universal Towers, Callbook, ARRL, Astatic, Shure. We service everything we sell!

Write or call for quote. You Won't Be Disappointed. We are just a few minutes off the NYS Thruway (I-90) Exit 32

CALL TOLL FREE

OUT OF STATE

ONEIDA COUNTY AIRPORT TERMINAL BUILDING
ORISKANY, NEW YORK 13424
ONLY, Res. Call (315) 337-0203 or 736-0470

Warren - K21XN Bob - WA2MSH





FOR ALL MAKES & MODELS OF AMATEUR TRANSCEIVERS - TRANSMITTERS -GUARANTEED FOR 2000 WATTS SSB 1000 WATTS CW. INPUT FOR NOVICE AND ALL CLASS AMATEURS!

COMPLETE AS SHOWN with 90 ft. RG58U-52 ohm teedline, and PL259 connector, insulators. 30 ft. 300 ib. test dacron end supports, center connector with built in lightning arrester and static discharge—molded, sealed, weatherproof, resonant traps ("X6"-you just switch to band desired for excellent worldwide operation - transmitting and recieving! Low SWR over all bands - Tuners usually NOT NEEDED! Can be used as inverted V's - slopers - in attics, on building tops or narrow lots. The ONLY ANTENNA YOU WILL EVER NEED FOR ALL DESIRED BANDS - WITH ANY TRANSCEIVER - NEW - EXCLUSIVE! NO BALUNS NEEDED!

FOR ALL DESIRED BANDS - WITH ANY TRANSCEIVER - NEW - EXCLUSIVEI NO BALUNS NEEDED!

80-40-20-15-10-6 meter - 2 trap --- 104 ft, with 90 ft. RG58U - connector - Model 998BUA ... \$69.95

40-20-15-10 meter --- 2 trap --- 54 ft, with 90 ft. RG58U - connector - Model 1001BUA ... \$68.95

20-15-10 meter --- 2 trap --- 26ft. with 90 ft. RG58U - connector - Model 1007BUA ... \$67.95

SEND FULL PRICE FOR POSTPAID INSURED. DEL. IN USA. (Canada is \$5.00 extra for postage - clerical-customs etc.) or order using VISA - MASTER CHARGE - CARD - AMER. EXPRESS. Give number and ex. date. Ph 1-308-236-5333 - 9AM - 6PM week days. We ship in 2-3 days. ALL PRICES WILL INCREASE .. SAVE - ORDER NOW! All antennas guaranteed for 1 year. 10 day money back trial if returned in new condition! Made in USA. FREE INFO. AVAILABLE ONLY FROM Dept. A7-3 - 80 Kearney, Nebraska, 68847

AFFORDABLE CW KEYBOARD



Transmits perfect Morse Code * Built-in 16 character buffer * Internal speaker and sidetone . Reed relay output eliminates keying problems * All solid state circuits and sockets for reliability * Speed range 5-45 WPM * Perfect companion to our MORSE-A-WORD CW code reader.

MORSE-A-KEYER KIT, model MAK-K, Complete kit of parts & manual \$159.95 (Essential parts kit for home-brewers consists of pc board, board parts and manual. You supply ASCII keyboard, cabinet, power supply & miscellaneous parts.)

Send check or money order. Use your VISA or MasterCard. Add \$5.00 shipping and handling for Continental U.S. Wisconsin residents add 4% Wisconsin State Sales Tax.

Corporation Telephone: (414) 241-8144 Post Office Box 513G, Thiensville, Wisconsin 53092

PEAK READING **WATT METER** WM-2000A reads power in 200, 1000, 2000 watt ranges. 3.5-30

MHz. Reads average or PEP power output. Includes expanded VSWR scale.



IN-LINE WATT METER

WM-2000 reads power in 200, 1000, 2000 watts. 3.5-30 MHz. Incl. expanded VSWR scale.



MOBILE WATT METER

HFM-200 with remote directional coupler reading 20 or 200 watts. 3.5-30 MHz. Illuminated, with VSWR scale.



SWR BRIDGE SWR 1A with dual reading meters. 1000 watts RF. 3.5-150 MHz. Reads relative power output.



Available only through authorized dealers.

CUBIC COMMUNICATIONS, INC.

305 Airport Rd. . Oceanside, Ca. 92054 (714) 757-7525

Practical Af and Rf Speech Processing

-using modern ICs

The value of speech processing at either the af or rf levels for SSB transmitters has certainly been discussed and presented in many forms. However,

some readily available and inexpensive ICs well suited to speech processing applications are still overlooked by many amateurs. These are the English line of Plessey ICs which are distributed also in the U.S.

Perhaps the most interesting IC yet developed for use in an af speech compressor is the Plessey SL1626C. A block diagram of the small, eight-pin IC is shown in Fig. 1. The input stage is a balanced one with a low-impedance input of about 300 Ohms. Part of the output (low impedance at about 50 Ohms) drives a detector stage which, in turn, drives an agc stage which regulates the gain of the input amplifier. A very wide control range of 60 dB can be achieved (100-uV to 100-mV input) over which the output will remain essentially constant. By the use of a small transistortype matching transformer at the input, almost any low- or high-impedance microphone can be used with the IC. Supply voltages between 6 and 12 volts can be used with the unit, drawing about 14 mA at 6 V

A few simple external components are all that are needed to implement a practical circuit. The low-frequency rolloff response of the compressor is set by a capacitor connected between pins 2 and 7. A 3-dB point at about 100 Hz is achieved by using a 2.2-uF capacitor, for example, al-

though the value can be adjusted as desired for higher frequency rolloffs by reducing the size of the capacitor. The high-frequency rolloff response depends on the value of a capacitor connected between pins 7 and 8. A .005-uF capacitor provides a 3-dB point at 3 kHz, but one can vary this capacitor value also to achieve the best speech response with a given microphone.

The agc time constant is set by a parallel resistor/capacitor combination connected from pin 1 to ground. The attack time is set by the capacitor at 0.4 milliseconds/microfarad. The decay time constant is set by the time constant of the combined resistor/capacitor combination. The resistor and capacitor values can be varied to suit individual preferences, but the manufacturer recommends that the resistor value be between 500k and 1.5 megohms and that the capacitor be not less than 22 uF.

A practical circuit using the SL1626C is shown in Fig. 2. In addition to the resistor/capacitors mentioned previously, several other capacitors are used for rf bypassing. A balanced input is shown, although a

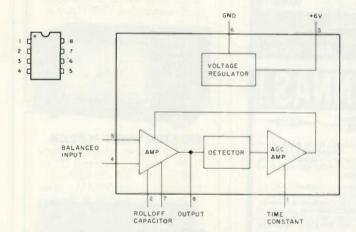


Fig. 1. Internal stages in the Plessey SL1626C af compressor.

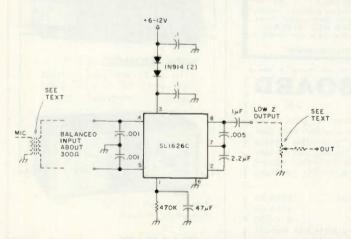


Fig. 2. Complete circuit of the af compressor with optional input transformer and output-level control. If the circuit is powered by a 9-volt transistor radio battery, the battery should be bypassed with a 100-uF, 15-volt capacitor.

single-ended input can be used at the sacrifice of some of the control range. In general, it is better to use a small input transformer of the transistor-interstage type. These transformers are inexpensive, and a 500/50k-Ohm type will suffice for most high-impedance microphones, while a 500/10k-Ohm type can be used with medium-impedance microphones.

There are no adjustments to make and the circuit will work very well in most applications with the component values shown. The one exception might be in a mobile application where the large dynamic range of the circuit might cause excessive background noise pickup during speech pauses. This problem can be cured by also placing a resistor between pins 7 and 8 to reduce the dynamic range. Resistor values of about 500 to 1,000 Ohms should be used, reducing the dynamic range to 35-40 dB. A 1k potentiometer may be connected on the output if it is desired to have a variable-output control. A series resistor may also be placed in the output line, if necessary, to reduce loading on the stage that the compressor works into. For instance, if the output of the compressor goes to a high-impedance microphone input on a transceiver, a series resistor of 50k to 100k may be necessary

A parts layout for the SL1626 circuit is shown in Fig. 3. While there is nothing critical about the wiring of the circuit, a good, compact layout with good grounding will contribute greatly to avoiding any rf feedback problems from this high-gain circuit. Single- or double-sided PC board construction or use of the isolated-pad technique are particularly recommended. There are so few interconnections involved that isolated-pad construction is just as fast as etching a board, and this technique leaves almost all of the copper on the board for a good ground plane.

For those not familiar with the technique, it just involves the use of a special drill that simultaneously drills a hole in the PC board for a component lead while removing a small ring of copper around the hole for a small radius so that one can interconnect component leads without shorting to the remaining copper. The same effect can be achieved using regular drills - a small one for the component lead hole and a larger one to cut the copper away around the hole. A small modeling knife is handy in removing the copper so that there are wiring channels, where necessary, between component holes. I have used this technique for dozens of small projects with good success. It has all the electrical advantages of an etched board with almost the ease of construction associated with plain perforated board stock.

The af speech-compressor circuit just described is easy to implement and does provide some added audio "punch" with almost all transceivers. Probably. on the basis of the investment necessary in terms of money and constructional complexity, it provides the best return in terms of increasing a transceiver's effectiveness. However, numerous tests have shown that clipping at the rf level is still more effective. Completely outboard devices can be constructed to obtain the benefits of rf clipping where an SSB signal is generated, clipped, filtered, and then demodulated to provide an audio signal to a transceiver. The most economical way to provide the benefits of rf clipping, however, is to break the SSB generation chain in a trans-

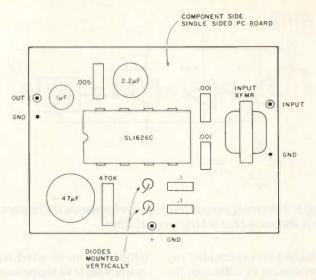


Fig. 3. A typical parts layout for the af compressor. The layout is exaggerated, of course, but any similar layout where the input/output is kept well separated will suffice.

ceiver, as shown in Fig. 4, and insert a few additional stages for clipping, amplification, and filtering. Some of the Plessey ICs make this particularly easy to do.

The Plessey SL610C is an integrated rf amplifier having a modest voltage gain and a bandwidth up to 140 MHz. The supply voltage can be 6-9 volts, and the current drawn is about 15 mA. Internal HF decoupling is provided and the external circuitry needed is very simple. In fact, if agc is not applied to a stage using the SL610C, there is no need for any external circuitry other than an input/output coupling capacitor or a tuned circuit, if desired.

The Plessey SL613C is a broadband limiting amplifier consisting of a two-tran-

sistor amplifier stage, the output of which drives an emitter-follower output stage. Negative feedback is incorporated and careful design of the bias and feedback circuitry ensures that the amplifier limits or clips symmetrically. The limiting action starts with about a 120-mV input. The amplifier, like the SL610C, has internal HF decoupling so that the external circuitry needed is simplified. The circuit can operate on 6-9 volts and draws about 15 mA

The two ICs just described can be used to form a simple but very effective rf signal processor (clipper) as shown in Fig. 5. This circuit, of course, is meant to be used in the scheme shown in Fig. 4. It can be

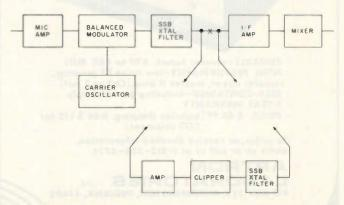


Fig. 4. Rf clipping can be added to most SSB transceivers by breaking the i-f chain after the SSB filter and adding the stages shown.

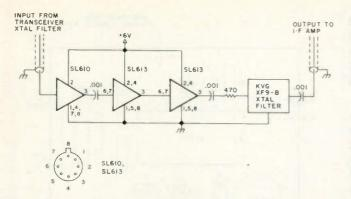


Fig. 5. Extremely simple but high-performance rf-clipper circuit shown with a 9-MHz crystal filter.

adapted to practically any transceiver i-f, although the circuit as shown uses a sideband filter for a typical 9-MHz i-f where the uppersideband crystal frequency would be 8998.5 kHz, and the lower sideband crystal frequency would be 9001.5 kHz

The KVG crystal filter shown is a West Germany product distributed by Spectrum International, Box 87, Topsfield MA

01983. It can be used with many 9-MHz i-f transceivers although, if possible, the best thing to do is to purchase a duplicate of the sideband filter used in any given transceiver.

The circuit, as can be seen, is extremely simple. The input signal is amplified by the SL610C stage and fed to two cascaded SL613Cs. The latter two stages clip the signal but, because of their inherent

symmetrical clipping, preserve the zero-crossing points. The harmonics and higher-order intermodulation products are removed by the following crystal fil-

The mean-to-peak ratio of an unprocessed SSB signal can be increased by up to 12 dB. Although it is exactly this increase that makes rf speech processing so effective, you have to be sure that the output stage and power supply in a transceiver can take the extra average power dissipation. There is no way to be absolutely sure of this beforehand although, if the SSB and CW power-input ratings of a transceiver are drastically different (the CW input being lower), you should proceed with caution. This is not true of most newer transceivers, but mainly of some older types using sweep-tube finals.

The circuitry of Fig. 5 can

be assembled on a small PC board. Again, the isolatedpad type of construction is recommended since there are so few interconnections and components involved. Short lengths of coaxial cable are used to connect the input/output into the transceiver circuitry, and a small DPDT relay can be incorporated to provide the ability to switch the clipper in or out of the transceiver circuitry. If you are wondering why there are no bypass capacitors, etc., remember that HF decoupling networks are internal to each

The Plessey units are distributed nationwide; I have purchased units from Ancroma Corp., PO Box 2208, Culver City CA 90230. However, if you cannot locate a source of supply, write directly to Plessey, 1641 Kaiser Ave., Irvine CA 92714, for the name of the nearest distributor.



ATTENTION MOBILE HAMS Vehicles-Aircraft-Marine

15 METER MOBILE TRANSCEIVER CW & USB NCG 15SB



THE QRP RIG WITH THE BIG RIG SOUND ACTIVE NOISE BLANKER-RF GAIN-CW SWITCH-SQUELCH-MIC GAIN-DIGITAL FREQUENCY DISPLAY-HI/LO POWER SWITCH-13.8 VDC 5A POSITIVE OR NEGATIVE GROUND, 9.5" × 8.5" × 2.5"

DEALER INQUIRY INVITED

1275 N. GROVE ST. ANAHEIM, CALIF. 92806 (714) 630-4541

MINIATURE AUTOMATIC C.W. STATION IDENTIFIER



MODEL 97813, ONLY \$74.95.

COMPLIES WITH NEW FCC RULES, PARTS 89, 91, 93, 95 . MULTI-MODE OPERATION: MANUAL, SEMI-AUTO

MANUAL MODE — A pushbutton switch triggers the identifier which keys the transmitter for the duration of the ID.

SEMI-AUTO MODE — The PTT line activates the IO'er if the repeat Interval time has elapsed and keeps the transmitter keyed throughout the duration of the IO. cycle.

AUTO MODE - The identifier will key the transmitter and 10 every time the repeat interval time has elapsed

- CONNECTS DIRECTLY TO MICROPHONE AND PTT INPUTS OF MOST TRANSMITTERS. MINIATURE SIZE MAKES IT FEASIBLE TO MOUNT INSIDE THE TRANSMITTER
- PROGRAMMABLE CODE SPEED, TONE, AND REPEATTIME.
- · ADJUSTABLE CODE AUDIO LEVEL
- PREPROGRAMMED MEMORY ELEMENTS 254 OR (510 BIT) (OPTIONAL)
- SIZE 1 X 4 INCHES
- . INCLUDES SWITCHES, WIRING AND INSTRUCTION
- . ONE YEAR WARRANTY . MADE IN U.S.A.
- Include \$3 shpg/hdlg., \$5 foreign. CA, res. add sales tax. allow four weeks delivery

Securitron

P.O. Box 32145 • San Jose, Ca. 95132 Phone (408) 294-8383

144 REPEATER \$220

beep and beacon capability

Receiver and Transmitter

OPTIONS Duplexers Basic auto patch

Matching cabinet .0005% High stability crystals



Hi Pro Mk

144 or 220 MHz \$849.95



COR Identifier: All on one board, programmable fully adjustable, time out (.5-7 min.), hang time (0-1 min.), identifier (1-10 min.), tone, speed, volume, L.E.D. outputs, low current drain, CMO5 logic, plugs for easy installation and removal plus much more.

\$99.95

Basic Repeater \$649.95

2M 130-175 MH/Basic Repeater for 2 meters with all the features of the HI Pro Mk I less the power supply and front panel controls and accessories.

PA residents please add 6% tax.

Maggiore Electronic Laboratory

845 WESTTOWN RD. WEST CHESTER, PA. 19380 PHONE 215 436-6051

IRON POWDER and FERRITE PRODUCTS



Fast, Reliable Service Since 1963

Small Orders Welcome

Free 'Tech-Data' Flyer

Toroidal Cores, Shielding Beads, Shielded Coil Forms Ferrite Rods, Pot Cores, Baluns, Etc.

 $(213)762 \cdot 2418$

12033 OTSEGO STREET, NORTH HOLLYWOOD, CALIFORNIA 91607

Microcraft's New Morse-A-Word

Eight character moving display. Built-in code practice oscillator. Excellent for learning Morse Code. Complete - no CRT or expensive extras needed.

Decodes audio CW signals from your receiver's speaker and displays letters, numbers, punctuation and special Morse characters as the code is received.



MORSE-A-WORD Kit with 4 character readout MAWK-4 \$149.95 MORSE-A-WORD Kit with 8 character readout MAWK-8 \$169.95 MORSE-A-WORD wired & tested with 8 character readout . . . MAWF

Send check or money order. Use your VISA or Master Charge. Add \$3,50 shipping and handling for continental U.S. Wisconsin residents add 4% State Sales Tax.

Corporation P. O. Box 513G.

Telephone: (414) 241-8144 Thiensville, Wisconsin 53092

YAESU, ICOM, AZDEN

AUTO-RESUME SCAN MODULES

now available for the

YAESU: FT207R, CPU2500R, FT720, FT227RA, FT227RB

AZDEN: PCS2000, PCS2880.

ICOM: IC2SSA

- Update the factory-installed scanner in your rig with our new automatic resume-scan Module.
- No more waiting for a continuous-carrier repeater to
- No more manually-operating the scanner-resume control.
- The scanner for your rig will be controlled exactly as before
- The only difference is now your scanner will sample a received signal by automatically by-passing a busy frequency in 8 seconds regardless of whether or not the carrier stays on.
- Now, you will be able to scan the entire oand without lifting a finger.
- . Installs easily in fifteen minutes.
- Clear, concise step-by-step instructions included.
- Preassembled and tested Module \$24.95

SCANNERS:

IC2AT OWNERS ALSO KENWOOD TR7400A, TR7600, & TR7625 TEMPO (S-1, S-1A, S-2, S-5), KDK 2015R, KDK 2016A, ICOM IC22S, MIDLAND 13-510, 13-513, **CLEGG FM-28, COMTRONIX,** YAESU FT227R

- · AED continues to expand its line of quality scanners.
- All of AED's scanners are custom designed to in-stall completely inside of their respective rigs.
- Installation is simple. Unlike other competitive products all AED scanners are designed so that it is totally unnecessary to cut any wires inside your right during installation.

 • All P.C.B.s are silk-screened and tin plated for easier
- and more effective soldering.
- The kit comes complete with all parts and a detailed instruction manual including schematics.
- In the scanner OFF mode the rig operates normally. In the scanner ON mode the scanner locks on an oc cupied frequency, pauses for a preset time (about 5 sec.) and then resumes scanning (except 22S).
- The frequency being scanned is displayed on the digital readout (except 22S and IC2AT and Tempo).
- This gives you the ability to eavesdrop all over the band without lifting a finger. When you hear something interesting, you flip the switch to the LOCK mode and the rig is ready to transmit.

KIT PRICE \$39.95 (TEMPO & IC2AT PREASSEMBLED ONLY) SPECIAL PREASSEMBLED: REG \$59.95 SPECIAL NOW \$49.95

FM ADAPTER NOW AVAILABLE

CONVERTS EXISTING HF TRANSCEIVERS TO TRANSMIT AND RECEIVE 10-M FM Kit \$39.95 Preassembled \$49.95

INCLUDE \$1.50 FOR POSTAGE AND HANDLING PER ITEM

AED ELECTRONICS

750 LUCERNE RD., SUITE 120 DEPT. M MONTREAL, QUEBEC, CANADA H3R 2H6 TEL. 514-737-7293

LOR: A Light-Operated Relay

- handy circuit has many uses

The problem: how to turn on a cassette recorder whenever a certain 2-meter channel was active, without digging into the crowded circuitry of a Yaesu 227?

A channel busy light provided the answer: a light-operated relay (LOR).

The circuit is simple. A

2N5778 phototransistor, amplified by an NPN transistor (I used a BC-108) controls an NE555 IC timer. The timer drives the reed relay and prevents the recorder from stopping between transmissions, so the first word or so is not missed or slurred.

The circuit was ready to try out after only a few minutes at the breadboard. I cut, drilled, and bent 90 degrees a thin aluminum bracket to hold the phototransistor in front of the channel light. The microphone plug nut held the bracket to the panel. A piece of ¼-inch black plastic tube shielded the phototransistor from stray light.

I then got the idea of using the relay to key a second transmitter on another channel to make a repeater. An audio output transformer matched the four Ohms from the Yaesu's audio out jack to the microphone input of the second unit. The timer could now be adjusted to control the length of the squelch tail.

Several of these LORs have been built, all with

good results. Layout is not critical: Printed circuit board, breadboard, chassis, or "dead-bug" construction all work well. Dead-bug is when the IC or transistor is fixed to the board with its legs pointing up. The .001-uF capacitors suppress any false triggering due to stray rf. The only caution is to use a good quality timer capacitor for C1. Most electrolytic capacitors differ a lot from the value on the label. Try several.

Do not forget the diode on pin 3 of the NE555; otherwise, the relay may latch

Adjust the time by R1 to suit your needs. The sensitivity must be adjusted to a minimum working position to prevent false triggering by stray light.



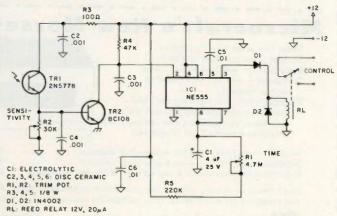


Fig. 1.

10 METER CONVERSION KITS FOR CB RADIOS AM-FM & SSB

- Kits for over 300 Models of CB Radios
- Low Cost from \$10.00 Easy to Install with All Instructions Tune-Up Procedure Alignment
- KITS FOR MOST POPULAR UNITS Over 5,000 Satisfied Customers
- Write or Call Today for Our Free 1980 Catalogue

AMERICAN CRYSTAL SUPPLY COMPANY

PO Box 638 W Yarmouth, MA 02673 (617) 771-4634

Satellite TV

Sick of Network TV?

Our receiver lets you get over 75 channels of tele-vision directly from earthorbiting cable TV satel-lites!: HBO, Showtime, super stations, sports and movies worldwide

We don't just sell information! We Manufacture Hardware!



From offshore oil rigs, data links to hotels and backyard installations we wrote the book. Constantly up-dated, our 94 Page

technical information book and catalog gives you all the facts. Inexpensive dishes, feeds, telemrefacts. Inexpensive disnes, recos, telemetry software, kits and more. Recommended reading by NASA, The Office of Consumer Affairs and quality companies like Rockwell/Collins. Send \$7.95 today! × 309 CALL

24-hrs. C.O.D. Hotline (305) 339-7600

SPACECOAST

O. Box 442-D, Altamonte Spgs. FL 32701

Radio Amateurs

Tempo Handheld \$232.80 S-I 2 Meter S-IT \$260.90 with Tone Pad S-2 \$315.00 220 MHz S-2T \$359.00 with Tone Pad \$314.10 440 MHz S-4-T-12 \$359.10 12 Button Pad S-4-T-16 \$377 10 16 Button Pad \$264.50 2 Meter, 5 Watt S-ST \$299.95

with Tone Pad Azden PCS-3000 2 Meter \$339.00 Azden PCS-2800 10 Meter \$259.95 Cubic/Swon Astro 1028X \$978.46 Ten Tec Omni C \$1044.22 Ten-Tec Omni D \$795.00 Ten-Tec Hercules 444 \$1323.00

Six others lower priced Limited Quantities.

Amateur equipment accessories & antennas COD's USA. Export Anywhere Amateur & commercial repair service

2317 Vance Jackson Rd, San Antonio, TX 78213 (512) 734-7793

2m AMPLIFIER





35w 2m FM AMPLIFIER KIT . MODEL 335-K • 3 IN - 35 OUT • 2 IN - 30 OUT

- 1 IN 15 OUT COR CLASS C
 - 4.5 A AT 13.6VDC BNC

CONNECTORS ASK ABOUT OUR OTHER VHF & UHF MODELS

COMMUNICATION CONCEPTS INC.

2648 NORTH ARAGON AVE. DAYTON, OHIO 45420 (513) 296-1411 382

UNIVERSAL CONVERTER **ASCII - BAUDOT - MORSE ABM-200**



MORSE

BAUDOT

The ABM-200 is a universal code converter for translating between ASCII and Baudot, or between Morse and ASCII (or Baudot). Also used as TTY® speed and line length converter. Inserts directly between TU and TTY®. RS232 & current plus 40 char FIFO buffer. Write for details \$210.



COD

ASCII

OEM inquiries invited.

VISA

XITEX Corporation 9861 Chartwell Dr. Dallas, Texas 75243 214-349-2490

Check

UPGRADE SUCCESSFULLY!

PASS THE FCC EXAM-

ANNOUNCING

the New 1981

LICENSE THEORY REVIEWS FOR THE

TRS-80 16K Computer

- 12 Programs Per Licénse Class
- Each Comprehensive Package Totals 98,000 Bytes.
- · General, Advanced or Extra.

\$19.95 or \$39.95 for all 3 each

480TM

MICRO-80M INC \$-2665 No. Busby Road Oak Harbor, WA 98277

MICROWAVE

Introduction to 2300 MHz package. Includes high quality down converser kit. 20 pages step-by-step instructions. Microwave Antenna Cookbook Requires variable 8-12 VDC PS 541 95

Down Converter Power Supply kit. All parts and case

Model TU-8 Model TU-12 8-12 VDC MICROWAVE ANTENNA COOKBOOK for 2300 MHz. The original

SMP product catalog — SASE.
All prices postpaid in US, VISA and MASTERCARD accepted. rders over \$30 Add \$2 for COD Virginia reside sales tax

SMP

Superior Microwave Products, Inc. P.O. Box 1241 V 376

SYNTHESIZED

made in U.S.A.



. Covers 100 to 179.999 MHz in 1 kHz steps with thumb-wheel dial . Accuracy .00001% at all frequencies . Internal frequency modulation from 0 to over 100 kHz at a 1 kHz rate . Spurs and noise at least 60dB below carrier . RF output adjustable from to 500mv across 50 ohms . Operates on 12vdc @ 1/2 amp • Price \$ 329.95 plus shipping.

In stock for immediate shipping. Overnight delivery available at extra cost. Phone: (212) 468-2720 J 311

VANGUARD LABS 196-23 Jamacia Ave. Hollis, NY 11423

2300 MHZ Antenna

0.0.000

This ontenno is for your 2300 MHZ down convertor. Design goin of up to 20DB. Some ossembly required. Vorioble voltage, 150MA power supply for down convertors, 8V-15V.

SHIP. & PRICE HNDL 2300 MHZ antenna only 45 00 5.00 Power supply kit 35.00 2.00 Power supply PC board only 5.00 PPD 2300 MHz PC Board w/Data 15.00 PPD

Complete system: 230 MHZ convertor, antenna, power supply. 18" coax, 50' coax. Ready to hook up and turn on. \$225.00 PLUS \$5.00 shipping.

> No C.O.D. Cash only in money order or cashier check

H.M. GOODWIN WSEEY 11421 FERNALD AVE. DALLAS, TX 75218

J 393

Vienna, Va. 22180

The Calibrator Gater

- so you can find yourself

ver had trouble picking your calibrator signal out of the heterodynes and ORM on the HF bands? Does your calibrator poop out on 15 and 10? How about giving it a little personality to make it stand out? This circuit does just that. It switches your calibrator signal on and off rapidly, giving it a distinctive sound that is easy to find in even the thickest of crud. It is simple, cheap (about \$3 with all-new parts), easy to install on just about any re-

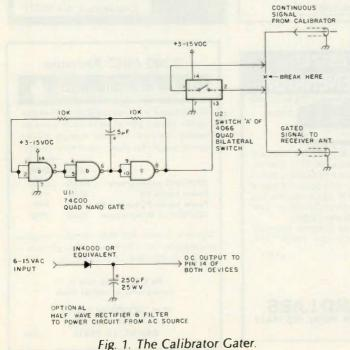
ceiver or transceiver, and leaves no irreversible modifications. About the only thing it ain't is original; Ten-Tec has had a similar feature on its Triton models for some time. However, if you don't own a Triton, why not give this circuit a shot?

The circuit, in keeping with personal tradition, is simple. It consists of a CMOS quad gate connected as a low-frequency oscillator which drives a CMOS quad bilateral switch. This switch is connected between the calibrator output and the antenna input to the receiver and serves to pulse the calibrator signal rapidly, making it sound different from most other racket present on the band. Since CMOS circuits work satisfactorily over a 3-to-15-V dc range of supply voltages, locating a suitable power tap-off point in the rig shouldn't be much of a problem. On tube-type rigs, the half-wave rectifier and filter capacitor shown will allow the circuit to be operated from an ac tube filament or pilot-light wire. Most transistor and hybrid rigs already have a suitable dc supply built in. That's why the rectifier is shown separate (but still included in the \$3 price tag). Use it if you need it.

Construction is non-critical. Both CMOS devices are static-protected, so unless you barbecue them with a 150-Watt radiator-shop special, the circuit should work no matter how much you torture it. Use a short piece of wire between the circuit and the calibrator and again between the circuit and the receiver antenna input, or else use miniature coax to prevent any instability or stray coupling caused by the modification.

On my HW-101, the device was built on a 1" by 11/2" piece of perfboard and allowed to hang by its wires under the bandpass circuit board. Connections consisted of merely unsoldering the center conductor of the coax (antenna input) leaving the bandpass board right after CR201 (calibrator output) and connecting one wire of the CMOS switch to the coax and the other wire to the spot where the coax had been on the board. Ac power was taken from pin 4 of tube V19 and was rectified by the circuit shown. Incidentally, it doesn't matter which wire of the CMOS switch goes to the calibrator or antenna input; it works just fine either way.

Most calibrators don't run continuously, only when they are needed. Thus, unless you have an oddball, no power switch is needed for the circuit. Current consumption is negligible, even for the QRP fan. With the calibrator turned off, the switching action of the device is unnoticeable under normal conditions. However, at full rf and af gain with no antenna connected, a distinct clicking sound is detectable. If this should become noticeable



with an antenna connected. a switch for the circuit will have to be added (not included in the \$3 price tag, since anyone with a receiver or location that quiet doesn't deserve to pay less than \$3).

According to the CMOS Databook,1 the 4066 quad bilateral switch is capable of passing signals up to 40 MHz with little attenuation, so that takes care of all calibrator harmonics for the HF bands. Due to the conservative nature of many CMOS specifications, it is very possible that the circuit would work at six meters, or even two meters with a simple preamp after the switch, although that's just speculation.

So I conclude this article with a couple of thoughts for the experimenter. First, if the frequency at which the calibrator is gated doesn't suit you, here's the formula to change it:2

Frequency (in Hz) desired $= 0.599/(R \times C)$, R being in Ohms and C being in farads (multiply microfarads by 1,000,000 to get farads). Note that R is either resistor, as long as both are equal.

Also, since only one of the four bilateral switches is used in this project, why not leave some provision for using the other three? They're dandy for switching in audio or CW filters, speech processors, extra phone-patch or microphone inputs, various metering modifications, or for just about any low-level audio or rf application where the signal voltage doesn't exceed the voltage on pin 7 of the 4066.


References

1. CMOS Databook, National Semiconductor (Radio Shack printing), page 2-150.

2. CMOS Databook, application note by Mike Watts, National Semiconductor, page 5-22.








The Flexi-Plane Antenna

- this "scrawny ducky" will boost your HT's signal



On the lower Kennebec River near Bath, Maine, the XYL of N1PL talks through the Streaked Mountain repeater (.28/.88), some 70 miles away from the floating QTH.

o you have a 2-meter handie-talkie? Where and when do you use it? If you're like me, you probably find yourself with unit in hand in a variety of circumstances. You may be chatting across a hamfest on .52, trying to make a distant repeater from a mountainous site you have arduously attained, or coordinating a civil-defense drill. What do you use for an antenna?

The Rubber Duck

For general toting and flea-market work, the flexible rubber ducky makes a fine antenna. It is shorter than a quarter wave and will not break off if you should accidentally sit down with the little rig in your back pocket. But with flexibility comes a drawback: The wobbly ducky just doesn't put out the juice. A friend told me that the rubber ducky was down 6 dB-but he didn't say down from what.

My own measurements,

using a home-brew fieldstrength meter calibrated at 146 MHz (by comparing readings to those at several power levels from my Sigma RF-2000 power meter), suggest that the signal from the rubber ducky is down more than 3 dB compared to the signal from a ground plane. Field-strength measurements were taken at 20 meters (65.5 feet), or roughly 10 wavelengths.

That 3 dB difference (or more - measurements were conservative) means losing half of your transmitting signal strength, and also half of the strength of the signals you receive. Not so good. Do you want to stick to that rubber ducky?

What Alternative?

Surely, you won't want the ducky for mountaintopping. You might as well use a small beam there, since you're already going to the trouble of hauling your body up. However, I find that much of my handietalkie use is of the midrange variety. I am often 20 to 60 miles from a repeater and, depending on repeater coverage, access is marginal with the rubber ducky.

What I did was build an antenna which combined the advantage of the rubber ducky (flexibility) with the relative gain of the ground plane. The Flexi-Plane is actually more flexible than the duck — and a good sight cheaper!

I made mine for the cost of a connector. I also used some copper wire that I had in the shack. (Don't use aluminum, because it's brittle and won't solder.)

How To Build It

Like any ground plane. the Flexi-Plane consists of a quarter-wave radiator and an artificial ground plane of quarter-wave radials. 1 made the radiator of #18 copper bus wire cut to a

length of 0.49 meters (19.3 inches). For the radials, I used two lengths of #22 solid copper hookup wire about one meter (39 inches)

I put the end of the center radiator through a short piece of insulation stripped from a bit of zip cord. Then I pushed the wire and insulation down into the center of the BNC connector, soldered the wire to the small pointed tip, and, to hold things in place, poured some plastic rubber into the top of the connector.

Next, I stripped some insulation from the center of the hookup wire radials, wrapped each wire around the connector, and soldered them in two places. Thus I had four radials, each about 0.49 meters long. Of course, a connector other than a BNC might require a slightly different procedure.

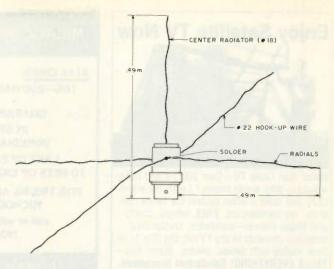


Fig. 1. The Flexi-Plane with BNC connector.

Not Pretty, But Beautiful!

The resulting antenna isn't handsome. But it is highly flexible. You can roll it into a ball or roll it around the rig. (When you unroll it, the elements don't have to be arrow-straight, so don't worry!) In three years, my Flexi-Plane has been all over the country and has spent many hours in my boat in Maine with no deterioration

Best of all, it combines what all hams strive for in an antenna, the ability to produce a strong signal, with what my brother, Koof W3KF, finds especially beautiful in a home-brewed item — cheapness! ■



NO MONKEY BUSINESS!

- (A) Complete Service Facilities
- (B) Good Deals on most Brands
- (C) Shipping within 24 Hours
- (D) All inquiries handled by Active Hams with over 20 years experience in ham radio

CALL TOLL FREE 1-800-238-6168

IN TENNESSEE, CALL 901-452-4276 MONDAY - SATURDAY 8:30-5:30 FOR YOUR SPECIAL.

Write: 3202 Summer Ave., Memphis, Tennessee 38112

TOP TRADES GIVEN

If you have clean, unmodified with manual, Atlas, Collins, Drake, Icom, Hammarlund, Hallicrafter, Kenwood, National, Swan, Tempo, Ten-Tec, Yaesu, and also will trade if you have clean military receivers, R-220/URR, R-388/URR, R-389/URR, 51]-4, Racal, Watkins-Johnson, late model Avionic and test equipment.

TELL US WHAT YOU WANT

We offer new factory boxed equipment by Collins. Drake, Icom, Swan, Tempo, Ten-Tec, plus all lines of accessories and antennas.

We stand behind our 28 years of fair trades with all our amateur customers world-wide.

Write or phone Bill Slep 704-524-7519 and tell us what you have and what you want.



Distributors

Slep Electronics Company

P. O. BOX 100, HWY 441, DEPT. 73 OTTO, NORTH CAROLINA 28763

Enjoy Satellite TV Now



Better than Cable TV—Over 200 TV and radio services. Why waste money? Learn the whole story and build a video system the family can enjoy. No commercials, FREE movies, sports and Vegas shows-worldwide, crystal clear reception connects to any TV set. Big (8 × 11 in book loaded with details, photos, plans, kits-TELLS EVERYTHING! Satisfaction Guaranteed. Send \$7.95 TODAY! Add \$2.00 for 1st class (air mall) or cal

our 24 hour C.O.D. rush order line (305) 862-5068. **GLOBAL ELECTRONICS**

P.O. Box 219-H. Maitland, Florida 32751

Video Monitor \$38"

Conrac 9" video monitor with case, face plate and green phosphor coated CRT. Unit was removed from a system that used an external synch, so you'll have to add an internal synch circuit. Sold AS IS, you check it out, repair and save BIG1 8 page operation manual is Included. Quantity is limited. 25 Lbs. #D913B0154 \$38.88 ea.

10 METER RIG? CB BOARD

Hygaln 40 channel CB board, with PLL IC, 9W amp w/heat sink, RF & modulator xistors, lots more! A few connections and alterations makes a 10 meter rig (as described in a 73 Mag series). With typical schematics. 12 oz., #D1KS0007. \$9.88 each!

Terms: Add Postage. MC / VISA / AE Welcome! Phone orders welcome on Credit card orders! HOBNES

FREE GIANT CATALOG of **ELECTRONIC BARGAINS**

SPEAKER KITS/COMPUTER MAT'L/KITS/GADGETS TOOLS/POWER SUPPLIES/SEMI'S/TRANSFORMERS 1,000's of Electronic Parts! Use Reader Service Card!

Enterprise

119 Foster St. Peabody, MA. 01960 (617) 531-5774

MICROCOMPUTER CHIPS

4116 CHIPS:

16K-200 NANOSECONDS

GUARANTEED PRIME IN STOCK FOR IMMEDIATE DELIVERY

1 SET OF EIGHT . . . \$32.95 10 SETS OF EIGHT . . . \$29.95 EACH

FOR TRS-80, APPLE, MOST OTHER MICROCOMPUTERS.

> call or write immediately NO C.O.D.s

GENERAL PERIPHERALS 41 GRASSY PLAINS STREET BETHEL, CT 06801 (203)743-5583

YAESU FT-207R OWNERS **AUTOMATIC SCAN MODULE**



15 minutes to install; scan restarts when carrier drops off; busy switch controls automatic scan on-off; includes module and instructions.

Model AS-1. \$25.00

HAMPACK 1: Ham electronics programs in BASIC for all computers. Design: coils, filters, pads, L-net-works, antennas and much more. Calculate wind loads, ohms, reactance, impedance, etc.... \$25

CATV-1: System design for H.P. 41-C: C/N T-beats, dB mV -- V, V -- dB mV, add dBs and X mods \$25 · 400 Send check or money order only.

ENGINEERING CONSULTING

P.O. BOX 94355

RICHMOND, B. C. V6Y2A8, CANADA

NOISE AND FLASHES CAN'T STOP THEFT!!!

BUT Auto Page CAN

UNIT PAGES YOU



YOU CALL POLICE

CAR - HOME - OFFICE

CHECK OR MONEY ORDER CAL. RES. ADD 6 PERCENT TAX ADD 2.50 FOR C.O.D.

SK ELECTRONICS

10672 WOODBURY ROAD GARDEN GROVE, CA 92643

TRS-80° Owners-SEND AND RECEIVE MORSE CODE

- SEND UP TO 40 WPM
- **•COPY OVER 100 WPM**
- STORE MESSAGES
- SIMPLE CONNECTIONS TO CASSETTE PLUGS

Program on cassette with instruc-tion booklet only \$9.95 + \$1.00 shipping. Texans add \$0.50 tax. Specify 4k, 16k or 32k ILEVEL-II only!

ROGO Computer Products 4752 DeBeers Drive El Paso, Texas 79924

*Trademark of TANDY Corp

10 Khz - 50 Mhz AM SIGNAL GENERATOR



AN/URM-250 portable generator covers range in 8 bands. Output: 0.1 to 100K u-V into 50 ohms. Modulation 0-50%, 400 or 1000 Hz; 1 Mhz cali-brator. 9 tubes. Requires 115 VAC 50-1000 Hz. 11 1/4 x14 x 10 4/4", 44 lbs. sh. wt. Used,

reparable w/output: \$125. Checked: \$195. ACCESSORIES available only with purchase of set: CX-1363 test lead adapter: \$6. • MX-1487 impedence adapter: \$6. • SM-35 antenna simulator: \$5. CN-223 5:1 attenuator: \$5. CN-224 10:1: \$6. MANUAL, partial repro \$10

SIGNAL GENERATORS, used-operationally checked: HP-606A, 50 Khz-60 Mhz AM, 0.1 uv-3 V . . . \$795. HP-608ER, 10-480 Mhz AM, 0.1 uv-1 V; rackmt. \$995. MARCONI TF1066B/1, 10-470 Mhz AM-FM, 0.2 uv-200 mv, \$595. • B00NTON (HP) 202H, 54-216 Mhz AM-FM, 0.1 uv-200 mv . . \$495.

HP-302A WAVE ANALYZER, 20 Hz-50 Khz; features high selectivity and sensitivity with frequency resolution of 10 Hz. Also 30uV-300 V-rms meter range, 75 db dynamic range, and AFC. Used, reparable \$325.

Prices F.O.B Lima, O. • VISA, MASTERCARD Accepted.

Allow for Shipping • Send for New FREE CATALOG!

Address Oept. 73 . Phone: 419/227-6573 FAIR RADIO SALES
1016 E. EUREKA • Box 1105 • LIMA, OHIO • 45802

AMATEUR RADIO **PROFILES**

The most meaningful equipment review publication to hit the amateur ranks in years. No commercial advertisers, thus no obligation to the manufacturers. We tell it like it is, good and bad, in plain, easy-tounderstand language by amateur enthusiasts who have used, tested, and compared. "Is the TR-7 that good?", "What \$500 transceiver is giving the \$1000 units a run for their money?", "Need a tri-bander?", study the "Battle of the amps". Get the true story before you buy or trade. Check the "dream system", best dollar value, good, better, best systems by performance versus cost. Know what to expect, both negatively and positively, from that gear you're planning to buy, before you buy!!-thus no surprises; you know what you're buying because you read A.R.P. \$13.00 yearly--multi issues.

P.O. Box 164 R.P. Cataula, Georgia 31804

COAXIAL CABLE SALE

POLYETHYLENE DIELECTRIC

RG213 non contaminating 95% shield mil spec RG11AU 75 ohms 97% shield mil spec RG8U 97% shield white jacket RG62AU 93 ohms 27:/11

LOW LOSS FOAM DIELECTRIC RG8U 80% shield RG58U 80% shield RG58U 95% shield RG58AU stranded center 80% shield 18://1

114ft.

CONNECTORS PL-259 push-on adapter shell

10/\$3.89 10/\$5.89 ...\$1.79 PL-259 push-on adapter shell
PL-259 & SO-239
Double Male Connector
1 It, patch cord w/RCA type plugs each end
Reducer UG-175 or 176
UHF T (M358)
Elbow (M359)
F 59A (TV type)
—shipping 10% add'l, \$1.25 minimum 3/\$1.00 10/\$1.89 ...\$2.59 ...\$1.79 10/\$1.99

FREE CATALOG-VISA/MASTER CHARGE-C.O.O. ADD \$1.50 FLA. RES. ADD 4%

NEMAL ELECTRONICS

5685 S.W. 80th ST., DEPT. 4X, MIAMI, FLORIDA 33143 TELEPHONE(305) 661-5534



- **★** Technical Forums
- **★** ARRL and FCC Forums
- * GIANT 3-Day Flea Market
- ★ New Products and Exhibits
- **★** Grand Banquet
- ★ Women's Activities
- ★ Special Group Meetings
- ★ Microprocessor Forum
- **★ YL Forum**
- * Hundreds of Prizes
- ★ Amateur of Year Award
- ★ Special Achievement Awards

April 24, 25, 26, 1981 Hara Arena and Exhibition Center - Dayton, Ohio

Meet your amateur radio friends from all over the world at the internationally famous Dayton HAMVENTION

Seating will be limited for Grand Banquet and Entertainment on Saturday evening so please make reservations early.

If you have registered within the last 3 years you will receive a brochure in late February. If not write Box 44, Dayton, OH 45401.

Nominations are requested for Radio Amateur of the Year and Special Achievement Awards. Nomination forms are available from Awards Chairman, Box 44, Dayton, OH 45401.

For special motel rates and reservations write to Hamvention Housing, 1980 Winters Tower, Dayton, OH 45423. NO RESERVATIONS WILL BE ACCEPTED BY TELEPHONE.

All other inquiries write Box 44, Dayton, OH 45401 or phone (513) 296-1165 — 5-10 P.M. EST.



Rates for ALL 3 Days:

Admission: \$6 in advance, \$7 at door Banquet: \$12 in advance, \$14 at door

Flea Market Space: \$12 in advance, \$14 at gate.

Make checks payable to Dayton HAMVENTION, Box 33, Dayton, OH 45405.

Bring your family and enjoy a great weekend in Dayton.

Sponsored by the Dayton Amateur Radio Association, Inc.

CB to 10...and Beyond

— getting excited at 432

Shortly before the January VHF contest, a commercial 432-MHz transverter was purchased as a last minute attempt to add another potential source of points to the station. However, the station's only HF transceiver was already providing the necessary 28-MHz drive for a pair of 6- and 2-meter transverters.

In order to provide for independent operation and monitoring on 432, another 10-meter transceiver would be required (preferably solid state in keeping with the rest of the station).

After purchasing one tower, several transverters, a truck load of aluminum for antennas, and miscellaneous other items, to bring home another "radio"

The unit available for conversion was the SBE Sidebander II (model SBE-12CB). Conversion is simple and inexpensive and requires only a VTVM and wattmeter (with a 10-Watt slug) as test equipment. The actual conversion consisted of:

crystals in the synthesizer. 2. Addition of one inductor in the clarifier circuit to provide for continuous coverage.

would have meant instant divorce court and possible damage to the operator! Enter-one solid-state, 23-channel, SSB, neglected CB rig, vintage 1973.

1. Replacement of four

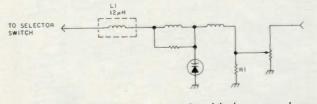


Fig. 1. SBE-12CB clarifier circuit. L1 is added to extend range to 15 kHz. R1 is 1-4k Ohms and controls linearity. All other components are existing.

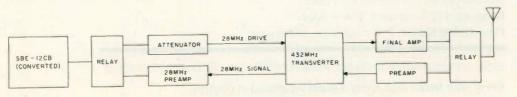


Fig. 2. CB to 432.

3. Retuning the rig for 28-MHz operation.

The SBE-12CB uses three oscillators and a total of eleven crystals to synthesize its 23 channelized frequencies. A fixed 7.8-MHz oscillator is controlled by a single 7.8025 crystal. This oscillator remains unchanged. The other two oscillators, 7 MHz and 11 MHz, are controlled by four and six crystals respectively. The channel selector switch selects one (out of 4) crystals from the 7-MHz oscillators and one (out of 6) crystals from the 11-MHz oscillator.

For LSB and AM conversion, the selected outputs of the 11-MHz and 7-MHz oscillators are added to produce a signal around 19 MHz. Adding the fixed output of the 7.8-MHz oscillator produces the required frequency. For USB conversion, this same 19-MHz signal is added to the sec-

Channel	Center Freq. Before Conversion	11-MHz osc. Xtal Freq. (Unchanged)	7-MHz osc. Xtal Freq. ^{1,2} (Before Conversion)	Center Freq. After Conversion ¹ 10 Meters, CW	Center Freq. After Conversion ² 10 Meters, Phone
1	26.965	X6 = 11.700	X2 = 7.4625	28.0050	28.5050
2	.975		X3 = 7.4725	.0175	.5175
3	.985		X4 = 7.4825	.0300	.5300
4	27.005		X5 = 7.5025	.0425	.5425
5	27.015	X7 = 11.750	X2	.0550	.5500
6	.025		X3	.0675	.5675
7	.035		X4	.0800	.5800
8	.055		X5	.0925	.5925
9	.065	X8 = 11.800	X2	.1050	.6050
10	.075		X3	.1175	.6175
11	.085		X4	.1300	.6300
12	.105		X5	.1425	.6425
13	.115	X9 = 11.850	X2	.1550	.6550
14	.125		Х3	.1675	.6675
15	.135		X4	.1800	.6800
16	.155		X5	.1925	.6925
17	.165	X10 = 11.900	X2	.2050	.7050
18	.175		Х3	.2175	.7175
19	.185		X4	.2300	.7300
20	.205		X5	.2425	.7425
21	.215	X11 = 11.950	X2	.2550	.7550
22	.225		Х3	.2675	.7675
23	.255		X5	.2925	.7925

ond harmonic from the fixed 7.8-MHz oscillator (15 MHz) to produce a signal in the 34-MHz area. Subtracting the output of the 7.8-MHz oscillator from this sum yields the required USB frequency. Table 1 summarizes the synthesizer.

The first column of Table 1 indicates the frequencies available from this rig for CB operation. All that is required to shift these frequencies into the 10-meter band is either to replace the six 11-MHz crystals or the four 7-MHz crystals. Since four is cheaper than six, the 7-MHz oscillator was attacked. The new crystal values are determined by taking the new center frequency, subtracting the existing center frequency, and adding this difference to the value of the existing 7-MHz crystals.

Example: The new desired channel 1 frequency is 28.005 MHz and the old frequency is 26.965; the difference is 1.040 MHz.

The current 7-MHz crystal is 7.4625 MHz; add the difference (1.0400), and the new crystal required is 8.5025 MHz = X2.

Since there is a greater

Notes:

 7.8-MHz osc. xtal freq. = 7.8025 MHz (CB and 10 meters)
 11 MHz osc. xtal freq. = 11.700 MHz = X6

(CB and 10 meters) 11.750 MHz = X7 11.800 MHz = X8 11.850 MHz = X9

11.900 MHz = X10 11.950 MHz = X11

СВ	10 meters, CW	10 meters, phone	
2. 7-MHz osc. xtal freq. = 7.4625 MHz	8.5025	9.0025	= X2
7.4725 MHz	8.5150	9.0150	= X3
7.4825 MHz	8.5275	9.0275	= X4
7.5025 MHz	8.5400	9.0400	- X5

Table 1. SBE-12CB synthesizer mixing scheme.

jump between channels 3 and 4 for CB operation, the last 7-MHz crystal (X5) is .02 MHz greater than X4. X4, X3, and X2 are each 0.01 MHz apart. In order to provide for continuous coverage and more linear coverage, the new crystals were placed .0125 MHz apart in frequency. This reduces the final frequency coverage only slightly (2.5 kHz) and allows for continuous tuning, which was deemed a reasonable sacrifice.

Table 1 indicates the new crystals required for operation at 28 to 28.3 MHz, and also those required to operate in the phone portion of the 10-meter band (28.5-28.8 MHz). The actual coverage in each case is

about 300 kHz.

The varactor clarifier of the SBE-12CB tunes ± 700 Hz from the selected center frequency. In order to provide for continuous coverage, a spread of about 15 kHz is required. Fig.1 shows the existing clarifier circuit in the unit plus the additional 12-uH molded choke (L1) which was added to extend the range to the required 15 kHz. Adding the choke caused the tuning range of the clarifier to vary in a nonlinear fashion, and it was found that R1 could be changed to rectify this situation. The new value of R1 is determined best by experiment and seems to fall in the range of 1 to 4k. depending upon the spread

finally selected.

This completes the conversion. Retuning this rig is simple if you have the SBE service manual or Sams Photofacts® #CB-50 (described 1973).

The rest of the setup for 432 is simple enough. An attenuator was built to hold down the 12-Watt output of the CB rig on sideband to that required by the transverter. No preamp was deemed necessary for the SBE-12CB, but a 432-MHz one was utilized (see Fig. 2).

There is nothing unique about the 432-MHz utilization of this rig, but the conversion is an interesting project which can yield a low-cost, 10-meter mobile rig.

Three-Way Power Supply

- ideal for CMOS, TTL, op-amp projects

or as long as I can remember I have wanted an inexpensive, self-contained positive and negative variable-voltage power supply for experimenting with transistors, digital, and linear integrated circuits. When National Semiconductor introduced their LM317 and LM337 adjustable regulators, I felt that this was the answer to my prayers. The LM317 and LM337 are the commercialgrade versions of the LM117 and LM137, which are positive and negative adjustable 3-terminal voltage regulators respective-

ly, capable of supplying an excess of 1.5 Amps over a 1.2- to 37-volt output range. These two devices are easy to use, requiring only two external resistors to set the output voltage. They both also feature internal current limiting, thermal shutdown, and safe-area compensation, making them virtually blow-out proof against overloads.

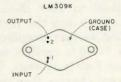
This article describes the construction of a selfcontained variable positive and negative regulated voltage power supply with an additional 5-volt supply

for TTL integrated circuits, giving the final specs shown in Table 1.

The Circuit

As shown in Fig. 1, the power supply uses three integrated circuit voltage regulators: LM309, LM317, and LM337. The necessary positive and negative supply voltages are derived from the grounded centertapped 25.2-volt transformer secondary and a full-wave rectifier bridge. After rectification, the positive voltage is filtered by C₁ while the negative voltage is filtered by C4.

For the positive supply, the output voltage is set by the 270 Ω resistor R₁ and the 5k Ω potentiometer. To improve ripple rejection, a 10-μF aluminum electrolytic capacitor C2 is added across the 5k Ω pot. C3 is added to improve the regulator's transient response. Diode D5 protects the LM317 in case the output is shorted to ground. In a similar manner, the nega-



LM 317 K

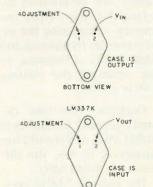


Fig. 2. Pin connections for the LM309, LM317, and LM337 voltage regulators (TO-3 packages).

BOTTOM VIEW

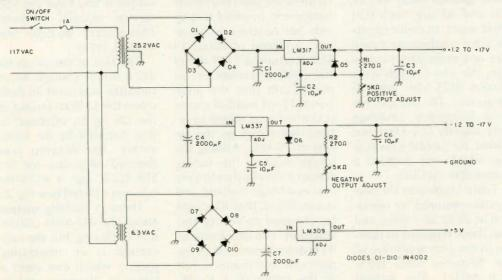


Fig. 1. Tri-voltage power supply schematic.

tive supply is designed, except that the polarities of the capacitors and diode are reversed

The 5-volt TTL supply section is of standard design, as described in many of the amateur radio and experimenter magazines.

Construction

Considering the number of components and the simplicity of the circuit, all

connections were made with point-to-point wiring, keeping all leads as short as possible. Shown in Fig. 2 are the pin connections for the three IC regulators (TO-3 packages). Both the LM317 and LM337 must be insulated from the chassis. This is done by using insulating washers along with the required mica washer, such as the Radio Shack kit #276-1371. All controls and output jacks

were mounted in an orderly manner on the front panel of an 8 x 5.5 x 3.75" metal cabinet (Radio Shack #270-269 or similar). As an additional feature, I included a pair of 0-15 volt dc edge-type panel meters

that I had on hand. However, since meters of this type normally cost about \$25 each, a lower-cost substitute is the 0-15 volt meter made by Radio Shack, #22-054, which sells for approximately \$8.

Positive Supply	Negative Supply	TTL Supply
+1.27 to +17 V	-1.27 to -17 V	+5 V
1 Amp	1 Amp	1 Amp
0.1%	0.3%	50 mV
80 dB	77 dB	80 dB
	+ 1.27 to + 17 V 1 Amp 0.1%	+1.27 to +17 V -1.27 to -17 V 1 Amp 1 Amp 0.1% 0.3%

Table 1.

Victor Miller WB1GVU 726 Broad Street Stratford CT 06497

Home-Brew in the Real World

— victim tells all

hy is it that all the design projects in the ham magazines have titles like, "Build Your Own Station for Under a Dollar and a Half!" or, "At last! A Linear for Ten Bucks!" It seems as though every time I turn around, some designer has cooked up a homebrew project for me which will: a) give me everything I ever wanted, and b) won't cost me more than I would spend on a pound of solder.

My suspicion is that these guys do their pricing at their jobs. I have a picture, of, let's say, an engineer for some big electronics or digital company on his lunch hour, designing things for his ham shack at home. He breadboards them at work, grabs capacitors and chips out of handy bins, and doodles until he's happy with his final product.

The next thing we know,

there's an article in 73/CQ/QST/HRH entitled "DX the World for 75 Cents!" It is not my thesis that these folks are evil men who are trying to trick me into bankruptcy, but is the real world really full of people with \$5,000 junk boxes? I wish I had a dollar for every article I've seen which is headed: "Here's a Weekend Junk-box Project That Will Give You Your DXCC in Ten Minutes!"

My junk box consists of some solder and a handful of parts that I couldn't find places for in my last Heathkit. Worse than that, even, is that if the local Radio Shack doesn't have the part that is called for in the article, I have to mail away to Arizona or someplace that takes my credit card number and promises to bill me for postage.

Take the last home-brew project that I built from a

magazine. It was a fifty-dollar frequency counter—that is, on the page it was a fifty-dollar frequency counter. But when the author called for one 100k resistor, I couldn't convince Radio Shack to sell me fewer than five at a clip. The only parts that I had on hand were the jumper wires. My phone calls alone, to Arizona to check on the errant parts, cost me almost fifty bucks!

Actually, my fifty-dollar frequency counter cost me—including the case (\$2.19) and the presstype (\$6.95) and the chips and all the good things inside the box—something like \$80.00.

However, I wouldn't have it any other way. In truth, I am now the possessor of the world's best frequency counter. It is the best because I built it. I read the schematic, I figured out the mistakes in the

drawings, I wired it up, and I saw its display light up. I enjoyed the smell of the rosin core the way a gigolo enjoys Chanel No. 5. I experienced the pride of showing off a homemade piece of equipment.

And I now have a lot of leftover resistors and capacitors and IC sockets because I was forced to buy more than one of each by the packagers. I think my junk box is getting bigger as a result. Who knows? In ten or twenty years I'll be able to build a RTTY system from the parts that didn't go into all my previous projects!

I guess if my XYL knew in advance that my fifty-dollar counter was going to cost eighty dollars, she would have pulled my credit cards.

It all works out for the best! ■

John Gilbert VE3CXL 714 Highland Ave. Ottawa, Ontario Canada K2A 2K7

DXing the Past

- a visit to Signal Hill

or several years, my wife and I have been engaged in genealogical research into the origins of my wife's grandparents who moved from Newfoundland to Toronto around 1890. Our research could proceed no further without an actual visit to Trinity and St. John's, Newfoundland. The trip was of great interest to me from an amateur radio point of view. I had wanted to operate mobile from Signal Hill in St. John's since 1976, when I had walked up to the top of the hill to visit the Cabot Tower. Early in 1978, we had been in contact, on twenty meters, with both Newt VO1CW and Dick VO1EI about our interests and found that they had some knowledge of the families and places which were of interest to us. Gradually, the itinerary of a vacation pieced itself together, combining visits to Newt, Dick, Signal Hill, four or five small Newfoundland towns, and a few military museums. The last was to allow my son to pursue his interest in military uniforms.

In August, 1978, with the Kenwood TS-520 installed in the family wagon, operational on 10 and 15 meters,

we drove via W1-, W2-, and VE1-land to North Sydney, Nova Scotia, and thence by ferry to Newfoundland. Band conditions were not particularly good, and we netted only 4 or 5 solid contacts per day until we were close to St. John's. Then a 5/9 QSO with G3MGW showed what ten can be like when it puts its mind to it, and later in the day we were working back home to Ottawa in a QSO with VE3KHT. Fifteen opened up as we drove into St. John's, with several contacts into G-land and one into OK-land. Then, having settled into our apartment hotel, we were off to Signal

As radio history buffs will know, it was here, in 1901, that Guglielmo Marconi carried out an experiment to demonstrate that signals could be transmitted by electromagnetic waves. On December 12th of that year, Marconi received three faint dots, transmitted from Poldhu in Cornwall, England: a distance of 1700 miles, and the first transatlantic DX.

Signal Hill is now a National Historic Park, and Cabot Tower, constructed in 1898 in commemoration

of John Cabot's landing in Newfoundland 400 years before, is an old visual signal station. It now houses many exhibits, including details of the Marconi experiment. The parking lot next to the tower is an excellent mobile sitewith a 360 degree clear view. The only drawback is its attraction for other hams and CB enthusiasts with resulting cross-modulation problems. Conditions were spotty to say the least, and although we made a number of contacts, DX and North America, in several trips to the Hill, there were only two real openings.

The first opening occurred late one evening. We had gone to the Hill at 2130 to take in the incredible view of the city of St. John's at night. We had been greeted with the typical hiss of a dead tenmeter band, and fifteen was just folding for the day. Just as we were about to leave, I gave one last sweep of the dial and, as usual at home, swept past the Ottawa ten-meter beacon, VE3TEN. But just a minute ... what VE3TEN doing with an S9 signal in VO1-land, hundreds of miles away? As always, ten had produced the unexpected—an opening to the west. A CQ netted a small pileup of W1s, W2s, and, finally, VE3KIE/3 and VE3TP from back home in Ottawa.

The second big opening, appropriately enough, was on our last day in St. John's. The family stayed in the apartment watching TV while I took one last trip to the Hill. Once again, at 2130 the fifteen-meter band was folding and ten sounded about as lively as a radio club meeting when the club president asks for volunteers. No sign of VE3TEN this time, but tuning over the CW portion of the ten-meter band, I came across a signal-perfect Morse at 30 words per minute. It turned out to be W1AW. Quickly swinging over to the phone band, I was just in time to hear WB1DMP signing off after a local QSO. A quick call to him, and he asked me to join him on the 10-10 Minute Man Chapter Net which was just starting. As a result. I worked those who checked into the net plus a few more W1s before the band faded as quickly as it had opened.

Our mission accomplished, the rest of the trip was devoted to genealogy, plus most enjoyable visits to VO1CW (being visited by his son, HS1ALT) and VO1EI. We had a couple of days of excellent mobile conditions on the way back home, and I was able to complete a long-standing personal goal—I now have operated from all Canadian call areas.

Arriving home, we were greeted by a QSL from WA1YRB, my last QSO from Signal Hill, saying what a thrill it had been for him to work a station operating from the site of the original Marconi experiment. It was a thrill for us too—a real DXpedition to the past.

REVIEW

from page 28

are only a few hundred cycles away from the DX, what then?

Have no fear, the Varifilter will come to the rescue-but first you will have to hook it up. Just open the box that Kantronics has shipped it in, dump out a few thousand soft plastic packing "worms," retrieve the warranty card and instruction booklet, and somewhere down under all that is the Varifilter. It is packaged in a two-tone being and brown cabinet measuring about 6 inches square and only 21/2 inches high.

An ac line cord is neatly coiled up and waiting for you to plug it into a source of 115-volt alternating current. If, by any chance, you don't have (or prefer not to use) ac, Kantronics has made provisions for 12-volt dc input on the back panel by means of a 2.5-mm diameter "phone" plug. When you lift the Varlfilter out of its nest, you immediately notice how light it is, and how good it will look on the operating desk or maybe even on the receiver itself, as in my shack. Now, let's see, where's that instruction book? Oh, here It is. It suggests that you connect the receiver's speaker output to an RCA-type phono jack on the rear panel and plug your external speaker into a 3.5-mm jack, also on the rear panel.

The book tells you that the input voltage protection circuitry in the Varifilter will protect its innards from damage due to momentary voltage spikes and excessive and negative voltages. It's comforting to know that it won't go BZZZZTTT and curl up its toes when you hook it up. If you prefer to use headphones instead of an external speaker, just plug them into the headphone jack (standard 1/4-inch style) also located on the back panel.

Now it's time to look at the front of the unit and see what knobs and switches there are to be learned (and cussed at when you select the wrong one). What's this? Simplicity itselfonly three round knobs, two rectangular push-buttons, and a couple of LEDs. The left-most

knob says Volume, the middle one, Bandwidth, and the rightmost knob, Frequency. The lefthand switch is power off (out)/ power on (in).

Ahhh... let's push that Power switch-the little lefthand LED rewards us with a ruby glow. So far, so good. We rotate the volume control to the right and immediately hear some CW signals coming through the Varifilter, Hmmm... wonder how they sound in the "straight through" mode? So, we push the on-off switch to off. and hear signals typical of our receiver: lots of signals.

Hoping that the Varifilter does, in fact, filter, I push it to on once more. By tweaking the frequency knob a bit, the righthand LED begins to blink in time with an incoming signal centered in the passband. Just about right, maybe 900 Hz, or a bit less: comfortable copy. Now, I reach over to the Bandwidth knob and rotate it ever so slightly. The received signal immediately and drastically "sharpens" in the speaker. By golly, this little critter does work!

For the next hour or so I play around with the Frequency and Bandwidth controls, narrowing and widening the "window" through which we listen to the incoming signals. I find that the Frequency control is very critical when using the filter in its narrow bandwidth position, and care must be exercised to keep that little LED blinking in rhythm with the CW.

By carefully adjusting receiver tuning and the Varifilter. it's possible to achieve a remarkably comfortable and solidcopy signal through all kinds of QRM. Just to satisfy an urge to see what the receiver will do by itself, I switch the Varifilter off, and promptly lose the station I was getting Q5. Whoops... back "on" again, and there it is, still solid.

Time to see what the Peak mode switch does, so I pop it out and am rewarded with a very much enhanced signal strength -much louder than my receiver brings it to me under the same conditions. I do notice that the adjacent "hash" is also en-

hanced, but with a slight readjustment of the Bandwidth, the hash is gone. Wow! this is really making copy easy! And so it goes, day after day under poor band conditions, evening QRM, static, etc., etc., and I'm beginning to find out just how helpful this little Varifilter can be. After a while, I am scarcely aware it is in the circuit. Tuning across the band, I can dig out signals that I didn't know were copyable, signals that wouldn't have been readable without the Varifilter.

Ordinarily, I'm not a sideband operator and don't often use my rig in that mode. But, what the heck, the Varifilter is supposed to do its thing with SSB, too (and for that matter, ASCII, RTTY, etc.). Once again, I put the little box through its paces and found it equally adept at removing the typical sideband crud that obscures the wanted signals. Not surprisingly, the Varifilter works with little fuss, muss, and bother. It just sits there and blinks contentedly while churning out solid copy.

For those who are interested in such things, the technical facts are straightforward. The bandwidth is continuously variable from about 30 Hz to over 1000 Hz and, once set, remains constant regardless of frequency. The frequency is variable from less than 150 Hz to over 1000 Hz, thus accommodating almost any audio preference. Capable of 2 Watts audio output power, the Varifilter can drive the shack speaker or headphones to unbearable levels. Because of the variable nature of the filter, one can tune it on, above, or below the desired signal and vary the width of the audio bandpass to suit nearly any taste.

Modular design has been incorporated for serviceability and, should service ever be required, components can be removed and shipped to Kantronics for repair or replacement. Incidentally, if you wish to use the Varifilter on dc, you don't have to disconnect the ac line cord. If your shack is provided with 230 volts ac, don't despair. A tiny switch inside the Varifilter, reachable by screwdriver without removing the cover, allows you to set it for that voltage.

The instruction book is large, easy to read, clearly illustrated, and a joy to behold because it contains a nice schematic diagram and a parts list which shows the value and number of every part used. If you wish to service your Varifilter (after warranty is over), you shouldn't have any trouble, because Kantronics' Instruction manual is about all you could wish for.

All in all, the Kantronics Varlfilter is a most satisfacory device for the average ham and for the contester and DXer as well, making difficult copy quite easy and turning nearly impossible copy into Q5 reception. At only \$139.95, the Varifilter is economically feasible and will make a worthwhile addition to any shack. I didn't try it on RTTY (or ASCII for that matter), but have no reason to suppose that it wouldn't PERFORM equally well on those modes. Try it, I think you'll like it! For further information, contact Kantronics. 1202 E. 23rd Street, Lawrence KS 66044; (913)-842-7745.

> Jim Gray W1XU 73 Staff

MFJ SHORTWAVE CONVERTER

Like many other hams, I have always enjoyed listening to the shortwave broadcast bands. The BBC, Voice of America, Deutsche Welle, Radio Moscow (in very small doses!), and countless others provide commercial-free programming of a very high quality. A lot of hams would like to spend more time listening, but they just can't seem to find the time. When it comes down to a choice between operating the ham station and listening to shortwave broadcasts, the ham station always wins!

A few years ago, I briefly considered getting a radio with shortwave capabilities for my car. What could be better than to catch up on a some shortwave listening while driving to work? I quickly dismissed the idea when I found out how much such a car radio costs. Only a few very expensive European models offer shortwave coverage, and I wasn't about to buy a radio that was worth more than the rest of the car!

Recently, MFJ began advertising two shortwave converters for the car. The MFJ 304 covers 19, 25, 31, and 49 meters in four bands, and the MFJ-308 covers all the above and adds 13, 16, 41, and 60 meters. This seemed too good to be true. I imagined that the sensitivity would be low and the selectivity would be poor,

but at \$79.95 for the eight-band model, the little box was sorely tempting, and I banged off an order to MFJ Enterprises.

When the package came a couple of weeks later, I dropped everything, grabbed my toolbox and ran out to the car. Groping around under the dashboard in the middle of a New Hampshire winter isn't exactly a laugh a minute but, fortunately, installation only took about 15 minutes.

I unplugged the car's antenna lead from the radio, plugged it into the converter, and plugged the output of the converter into the antenna jack on the radio. The converter operates on 12 V dc, which is easy to get in my car; I just tap into the filtered line I have for two-meter equipment. That's all there is to it!

I am a compulsive manual reader, so I checked the manual before I went any further. I needn't have bothered; operation couldn't be simpler. The converter is normally in the off state. When you push in one of the band switches on the front panel, the converter is activated. Tuning is then accomplished normally with the tuning knob on your car's am radio. When you want to listen to stations on the local broadcast band, you merely push the off switch and the converter is switched out of the circuit completely.

With no further ceremony, I punched the bandswitch for a band known for its daytime activity, and started tuning around. I was absolutely astounded. The thing was amazing! Any fears I had about sensitivity were banished. As I tuned up and down the band I heard exceptionally strong signals everywhere, and the selectivity was excellent. I was so excited that I didn't know what to do with myself, and several other 73 staffers who came out to see what the commotion was all about were equally impressed. In the next twenty-four hours I found all sorts of excuses to go for a drive, and each time I was rewarded with the reception of several interesting programs from every corner of the globe. MFJ has a winner.

Problems? Yes, I had a couple of minor problems. The mounting brackets included with the converter are a bit on the small side and I'd rather see MFJ furnish the more typical U-shaped bracket. Admittedly, such a bracket would add to the cost of



MFJ's shortwave converter.

the unit, and since you aren't likely to be moving the converter around very often, the slight inconvenience of the present system is acceptable.

The only other problem doesn't have anything to do with the converter itself, but can involve your car instead. If your car's ignition system isn't up to snuff, it can produce a tremendous amount of amplitude-modulated hash. If your present radio can hold its own against this ruckus, the converter will do fine, too, as long as you don't try to listen to extremely weak stations, which tend to get lost in ignition noise. If your car's ignition noise is well under control and your am radio has good sensitivity, you'll be able to DX to your heart's content:

Serious problems are conspicuous in their total absence. This unit performs so well that I am surprised that there aren't more such converters on the market. The entertainment and educational value of this little box from MFJ is fantastic. If you have any interest in shortwave listening, MFJ has an incredible value for you!

The MFJ World Explorer II is available from MFJ Enterprises. Inc., PO Box 494, Mississippi State MS 39762. Reader Service number 484.

> Paul Grupp KA1LR 73 Staff

BENJAMIN MICHAEL INDUSTRIES 24-HOUR CLOCK

What can one say about a clock, you ask? Plenty, if it's this quartz-crystal controlled twenty-four-hour clock from BMI.

How many times have you agonized over the conversion of local time to UTC? Well, maybe you're smarter than I am, but I always have a problem going from Eastern Standard or Eastern Daylight to UTC. I'll admit it is a bit simpler before noon, but in the afternoon, Ugh!

Enter Benjamin Michael Industries with their little liquidcrystal-display clock. It sits quietly on the table top, receiver, shelf, transmitter, windowsill, or wherever your imagination might suggest. BMI provides small mounting lugs on each side of the plastic case so that the clock can be mounted in a panel. It can be attached to any number of other things by means of those lugs-it's versatile, too!

A front-panel toggle switch and two push-buttons allow you to set the time as follows: flip the toggle to Set and cycle the hours and minutes with the Hours and Minutes push-buttons until the proper numbers come up in the window. As soon as WWV or CHU give their timeset tones, just flip the toggle back to the left and you're on time. Seconds are ticked off unobtrusively yet visibly by the blinking of the colon that separates hours and minutes. It is pleasant to finish a QSO and just look at the time expressed in hours amd minutes UTCmakes a log-keeping a snap!

The liquid-crystal display Is set within a surrounding bezel which is mounted on an alodined or anodized (black) aluminum front panel. The 1.5-volt pen cell mounts in a clip on the bottom of the case. Inside is a glass-epoxy printedcircuit board which appears to be gold-plated for corrosion resistance. The back of the case

incorporating the mounting "ears" is easily removed by two small screws set into the sides of the case, near the rear edges.

There is a slot at the bottom rear of the assembled unit which appears to be wide and long enough (1/4" W x 2" long) to accommodate something like a ruler or yardstick. There is a tiny hole for a screw in the center of the back, suggesting that this little clock could be mounted at one end of a long, thin stick, like a yardstick. I'm not sure why anyone would want to do that, but it does seem possible, if you want to. Maybe it's for a pendulum; do you suppose...?

I have watched the little clock perform like a champ for two whole weeks, and know what? It hasn't lost or gained a millibleem, measured against WWV, In all that time.

For \$24.95, how can you hate it? You can't! Get one, because you need It to keep from going bananas trying to figure out UTC. More information can be obtained by contacting Benjamin Michael Industries, PO Box 173, Prospect Heights IL 60070. Reader Service number

> Jim Gray W1XU 73 Staff

MASTER HANDBOOK OF ELECTRONIC **TABLES & FORMULAS** by Martin Clifford

In the Introduction to this book, the author notes that there are a number of ways to solve problems in electronics. The first is to use formulas and to plug in or substitute numérical values. As the author states, "This technique calls for some arithmetic dexterity and, quite often, a good working knowledge of algebraic and trigonometric functions, and sometimes a bit of calculus. Aside from the work involved, the use of a formula has the disadvantage in that it supplies a single solution."

The second method of solving problems in electronics Involves the use of nomographs which also can give a number of alternative solutions.

A third method is provided in this book by presenting electronles data in tabular form with minimal use of arithmetic. The answers to electronics problems are given immediately in the tables if the elements of the problems are known.

The tables are based on standard formulas used in electronics and provide answers of a much higher order of accuracy than is commonly needed for the solution of electronics problems. The tables also provide a number of alternate solutions much as do nomographs, allowing the user a choice of practical component values that may be required in circuits.

Of interest to the amateur are tables giving solutions for resistance and conductance involving such things as equivalent resistance of two resistors in parallel, resistance vs. conductance, resistivities of conductors, and design values for three

types of attenuator networks, T-pad, H-pad, and π -pad. There are tables on voltage and current, capacitance, inductance, impedance, permeability, power decibels, and sensitivity.

If, for example, you require a simple attenuator pad to supply an insertion loss of 40 dB, you can go to the table on Design Values for Attenuator Networks and, for a T-pad, locate 40 dB in the left-hand column of the table. Then, to the right of this value, read the values for R1 and R2, where R1 represents two resistors each having a value of 588.1 Ohms. R2 is shown as hav-Ing a value of 12 Ohms. The same method can be used to locate desired resistance values for the H-pads and π -pads.

There is a chapter on antennas which I found of little use for the amateur. The standard publications for amateurs are much better sources of antenna information and it is my feeling that some other aspect of electronics could have been substituted for this short chapter on antennas.

For the amateur interested in computers, there is a chapter on digital logic and number conversion tables and a chapter on symbols, codes, and alphabets which includes the American Standard Code for Information Interchange (ASCII).

For the constructor, there are chapters on transistors covering alpha vs. beta and methods of testing transistors, wire, color codes, time constants, and both RC and RL constants.

As the author indicates in his introduction, there is a limit to the number of electronics tables that can be prepared. When a problem requires more than two component parts of the formula, it is better to use the formulas or nomographs than to try to set up

As stated, this book's purpose is to save time and work, and on this basis I found this book useful and worth its \$14.95 price. It is available from Tab Books, Inc., Blue Ridge Summit PA 17214.

Edwin R. Lappi WD4LOO Carrboro NC

HAM HELP

We are happy to provide Ham Help listings free, on a spaceavailable basis. We are not happy when we have to take time away from other duties to decipher cryptic notes scrawled Illegibly on dog-eared post cards and odd-sized scraps of paper. Please type or print (neatly!), double spaced, your request on an 81/2" x 11" sheet of paper and use upper- and lowercase letters where appropriate. Also, please make a "1" look like a "1," not an "I," which could be an "el" or an "eye," and so on. Hard as it may be to believe, we are not familiar with every piece of equipment manufactured on Earth for the last 50 years! Thanks for your cooperation.

I have a Koyo Model JL-451 CCTV camera and need a photocopy of the owner's manual. Also, does anyone have a modification for improving the product detector in an HQ-110A VHF made by Hammarlund?

Finally I need an SSTV alignment tape. I will copy and return.

Ira Linderman WB2RXR 89 Dovecote Ln. Commack NY 11725

Help! I need some assistance down here in South America.

First, I need help in getting the paperwork completed for my local amateur license. I am told that it would be much faster if I had another ham who knows the ropes to help. I have listened to the local repeater till I am somewhat blue, but no one ever gives out their phone number and of course I do not dare give a call, since the laws here are very strict about that.

Second, I am looking for a simple circuit which will help us in a Bible competition—a question and answer type of program. The requirements would be as follows:

One button per each team member. Three teams, 4-6 members per team. When a team member's button is pushed, it would lock out all other buttons, while lighting a light on the button block and an LED or digital readout for the team and team member on the console. A reset button on the console would also be needed.

Finally, I am looking for an IC that would work with a TT decoder project I am working on for my bench and for possible use with a portable repeater when I return to the United States in three and a half years. For the first prototype, I plan to use 567s since they are somewhat available here (even though very overpriced).

I am looking for a chip that would give me a numeric readout rather than one of a row of LEDs to signify the decoded digit. Being somewhat of a beginner, I am not sure which chip or IC would be a good choice.

At present, the 567 output is fed to a 7402 or one of three 7402s which in turn gives a high output depending on the digit decoded, i.e., 1.0, *, #. Thus, the feed or output to the needed IC would be any one of 12.

I would appreciate any help which readers could give on these matters. Thank you very much and may God bless you.

Major Fred Musgrave WB3HCW
Special Projects Director
Ejercito de Salvacion
Sucursal 3, Casilla 194
1403 Buenos Aires
Argentina

I need a Collins 32S1 transmitter in any condition—either repairable or for parts.

H. F. Schnur 115 Intercept Ave. North Charleston SC 29405

I badly need a copy of a manual for a General Radio 1021-A signal generator. I will pay any reasonable fee.

> George Shira WD4BUM Rt. 7, Box 101-I Anderson SC 29624

I need a Hallicrafters SR400 or SR400A crystal lattice filter, part no. 049-000851. Can anyone help?

Marv Westerdahl KA9ILK 1600 Frontier Ln. Olathe KS 66062

I would like information on a radio I picked up at a junk sale. It is a 6-meter radiophone (DeWald by U.S.L.). I would like to find out as much as I can about the radio or sell it to someone who could use it. By the way, it has an 8450kHz crystal.

> Fred Nordstrom KA4IZK Rt. 2, Box 26 Calvin KY 40813

I am involved in a high school science project and need any parts, complete units, etc., of the AN/USM 32 oscilloscope. I will pay all postage.

R. G. Hall W6BSH 1381 Taper Ct. San Jose CA 95122

The Louisiana Slow Net is looking for any amateurs Interested in traffic handling. The LSN meets Monday through Friday at 0130 UTC on 3.703 MHz. Interested parties should send an SASE.

Stephen V. Genusa WD5EAE 2106 Park Avenue Monroe LA 71201

I have Just acquired an old Vibroplex no. 176056 key. It is in nearly mint condition. Can anyone tell me how I can learn the year of its manufacture?

> D. L. Bassler WD4KAX 330 Country Club Dr. Tequesta FL 33458

I need a power transformer for a Heathklt® HX-10 SSB transmitter. Primary: 117 V ac; secondaries: 5 V @ 2 A, 5 V @ 2 A, 6.3 V @ 9 A, 222 V c-t, 814 V c-t, and 1880 V c-t. It is Heath part number 54-114.

> Jud White WA2PMH 50 N. Greenwood Ave. Hopewell NJ 08525

SOCIAL EVENTS

Listings in this column are provided free of charge on a space-available basis. The following information should be included in every announcement: sponsor, event, date, time, place, city, state, admission charge (if any), features, talk-in frequencies, and the name of whom to contact for further information. Announcements must be received two months prior to the month in which the event takes place. They should be sent directly to Editorial Offices, 73 Magazine, Pine Street, Peterborough NH 03458, Attn: Social Events.

OLD BRIDGE NJ MAR 1

The Old Bridge Radio Association will hold its first annual auction of ham radio, electronic, and computer equipment on March 1, 1981, at the Cheesequake Firehouse, intersection of Rtes. 35 and 9, Old Bridge NJ. The exhibition will begin Sunday morning at 11:00 am, and the sale will begin at noon. Refreshments will be available. Talk-in on .72/.12 and .52. For more information, call Fred Goldberg at (201)-257-8753.

DAVENPORT IA MAR 1

The Davenport Radio Amateur Club will hold its tenth annual hamfest on March 1, 1981. from 8:00 am to 4:00 pm at the Davenport Masonic Temple, Highway 61 (Brady Street) and 7th Street, Davenport IA. Tickets are \$2.00 in advance, \$3.00 at the door. Tables are \$4.00 each with a \$2.00 additional charge for an electrical hookup (limited number). Features will include over \$2,000 worth of major prizes. Hotel discounts and refreshments will be available. There will be a pre-hamfest Saturday night banquet with Paul Graver, midwest ARRL SCM, as guest speaker. Banquet tickets are \$8.00 and reservations must be paid by February 18, 1981. Talkin on 146.28/.88, WØBXR. For advance tickets, dinner, and table reservations, write Dave Johannsen WB0FBP, 2131 Myrtle, Davenport IA 52804.

GRAND JUNCTION CO MAR 7

The Grand Mesa Repeater

Society will hold the second annual indoor Western Slope Swapfest on March 7, 1981, at the Lincoln Park Barn, 12th and Gunnison, Grand Junction CO. Doors will be open from 10:00 am through 4:00 pm and admission is free. Swapfest tables are \$4.00 in advance. Attractions will include commercial exhibitors, a flea market, an auction, and prizes. Raffle tickets for the grand prize of a Tempo S-1 are \$2.00 each, Talk-in on 146.22/.82. For further information, send an SASE to Larry Brooks WB0ECV, 3185 Bunting Avenue, Grand Junction CO 81501, or call (303)-434-5603.

STERLING IL MAR 8

The Sterling-Rock Falls Amateur Radio Society will hold its 21st annual hamfest on Sunday, March 8, 1981, at the Sterling High School field house, 1608 4th Avenue, Sterling IL. Advance tickets are \$2.00 and tickets at the door are \$2.50. A large indoor flea market will be restricted to radio and electronic items only. Tables are available for \$5.00 for commercial and \$3.00 for others. Plenty of free parking will be available, including an area to accommodate campers and mobile trailers. Many prizes will be given away, including a first prize of a minicomputer. Doors open at 7:30 am. Featured will be a movie. "The World of Amateur Radio." to be shown throughout the day, bargains, good food, and plenty of close-by activities for XYLs and kids. Talk-in on .52 and WR9AER .25/.85. For advance tickets and tables, write Sue Peters KA9GNR, 511 8th Avenue, Sterling IL 61081. Make checks payable to Sterling-Rock Falls Amateur Radio Society and enclose an SASE.

MIDLAND TX MAR 14-15

The Midland Amateur Radio club wlll hold its annual swapfest on Saturday, March 14, 1981, from 1:00 pm until 7:00 pm, and on Sunday, March 15, 1981, starting at 8:00 am, at the Midland County Exhibit Bullding east of Midland TX on Highway 80. There will be door prizes. Pre-

registration Is \$4.50 or \$5.00 at the door. Talk-In on 146.16/ 146.76. For more information or to pre-register, write the Midland Amateur Radio Club, Box 4401, Midland TX 79704.

TRENTON NJ MAR 15

The Delaware Valley Radio Association, W2ZQ, will hold its 9th annual flea market on Sunday, March 15, 1981, from 8:00 am to 4:00 pm at the New Jersey National Guard 112th Field Artillery Armory, Eggerts Crossing Road, in Lawrence Township, NJ. Advance registration is \$2.00, \$2.50 at the gate. There will be indoor and outdoor flea market areas. Sellers are asked to provide their own tables. Prizes and refreshments will be available. Talk-in on 146.07/.67 and 146.52. For additional information or tickets, write DVRA, PO Box 7024, West Trenton NJ 08628. Please include an SASE.

WINCHESTER IN MAR 15

The Randolph Amateur Radio Association will hold its 2nd annual hamfest on Sunday, March 15, 1981, from 8:00 am to 5:00 pm, at the National Guard Armory, Winchester IN. Admission is \$2.00 in advance or \$3.00 at the door. Table space is \$2.50 and table space with table (limited supply) is \$5.00. Space reservations must be made in advance. Features include prizes, programs, new equipment displays, a flea market, and refreshments-all indoors with security. Talk-in on 147.90/.30, 223.30/224.90, and 146.52. For advance reservations and information, contact Jake Life W9VJX, Box 162, Winchester IN 47394, or phone (317)-584-9361.

CANTON OH MAR 21

The Canton Amateur Radio Club will hold its annual auction on March 21, 1981, at the Nimishillen Grange Hall, Easton Street NE. Canton OH. The doors will open at 4:00 pm and the auction will start at 7:30 pm. An Icom IC-2A and an antenna tuner will be given away as door prizes. The two-meter check-in prize will be an Avanti antenna. Check-in on 146.19/.79. For advanced tickets and/or further information, send an SASE to R.A. Stellarini WB8VUN, 1003 Shadyside Avenue SW, Canton OH 44710, or phone (216)-453-5896 after 5:00 pm.

MARSHALL MI MAR 21

The Southern Michigan Amateur Radio Society and the Calhoun County Repeater Association will sponsor the 20th annual "Michigan Crossroads" Hamfest on Saturday, March 21, 1981, at the Marshall High School, Marshall MI. Doors will open at 7:00 am for exhibitors and at 8:00 am for buyers and lookers. Free parking, unloading help, and food service will be available. There will be a special craft section for the ladies, and door prizes and talk-In prizes will be awarded. Table space is \$.50 per foot and will be reserved until 9:00 am. Talk-in on .07/.67 and .52. For more information, write SMARS, PO Box 934. Battle Creek MI 49016, or call Earl Goodrich at (616)-781-3554.

SO. SIOUX CITY NE MAR 21

The 3900 Club and the Sooland Repeater Association will sponsor Hamboree 5 on Saturday, March 21, 1981, at the Marina Inn, So. Sioux City NE. Doors will open at 9:00 am. Advance registration, including the banquet, is \$10, tlckets at the door are \$12, and the Hamboree only (no dinner) is \$2. Present will be Midwest Director Paul Graver W0FIR and QST's Stuart Leland W1JEC, who will present two programs. Features include CW contests, a special Novice meeting, many programs throughout the day, commercial exhibitors, a flea market, oldtime radio and amateur exhibits. and prize drawings. At 6:00 pm, there will be a banquet featuring Toastmaster John Daniels WA0GQK. There will be special programs for the ladies. Reservations for a 3 x 8 foot table are \$2 and can be made by contacting Al Smith WOPEX, 3529 Douglas Street, Sioux City IA 51104. For advance tickets and motel reservations, write Jerry Smith W0DUN, Box 14, Akron IA 51001. For more information, contact Dick Pitner W0FZO or Glen Holder KØTFT.

CHARLOTTE NC MAR 21-22

The Mecklenburg Amateur Radio Soclety, Inc., will sponsor The Charlotte Hamfest and ARRL North Carolina state convention on March 21-22, 1981, at the Civic Center, Charlotte NC. Close by are hotels, restaurants, and secure parking. Aisle booths are \$60.00 and end

booths (In pairs) are \$160.00. This includes a name sign, two tables, dividers, and electricity. For more information or booth reservations, write The 1981 Charlotte Hamfest, Mecklenburg Amateur Radio Society, Inc., 2425 Park Road, Room 023, Charlotte NC 28203, Attention: Bob Darke W4MHF. On Friday, March 20, 1981, the annual Charlotte Hamfest "Attitude Adjustment" party will be held in the Civic Center Hospitality Room.

IRVINGTON NJ MAR 22

The Irvington Radlo Amateur Club will hold its hamfest on Sunday, March 22, 1981, from 9:00 am to 4:00 pm at the P.A.L. Bullding, 285 Union Avenue, Irvington NJ. Take the Golden State Parkway to exit 143 north or 143A south. There will be refreshments available. Admission is \$1.00 and tables are \$3.00. Talk-in on .34/.94 and .52. For further information, call Pete WB2FAS (201)-763-8220, or write IRAC, P.A.L. Building, 285 Union Avenue, Irvington NJ 07111.

MAUMEE OH MAR 22

The Toledo Mobile Radio Association, Inc., will hold its 26th annual auction and hamfest on Sunday, March 22, 1981, at the Lucas County Recreation Center, Key Street, Maumee OH. Hours are from 8:00 am to 5:00 pm. The free auction starts at 10:00 am. There will be ample free parking all day and overnight. Tickets are \$2.00 in advance and \$3.00 at the door. Flea market tables are available; displays are limited to electronics and ham gear. There will be commercial exhibits, refreshments, door prizes, and a big raffle-all Inside. Prizes include a Kenwood TS-130 with power supply, two Icom IC-2AT HTs, a Bird Wattmeter, and many more. There will be an additional ladles' program. Bring your YL, XYL, or OM and make a day of it. Talk-in on 146.52/.52. Area repeaters are 146.01/.61, 146.19/ .79, 146.34/.94, 147.87/.27, and 147.975/.375. For additional information, write J. Honisko N8BGH, 1733 Parkway Drive N., Maumee OH 43537.

COLUMBUS GA MAR 28-29

The Columbus Amateur Radio Club will hold its hamfest on March 28-29, 1981, at the Columbus Municipal Auditorium. Admission is free. A ticket donation is \$1.00, and inside swap tables are \$5.00 per day. There will be a free outside flea market. This is an ARRL hamfest and will include an ARES forum, Talk-in on .28/.88. For table reservations, contact K4RHU, 2701 Peabody Avenue, Columbus GA 31904, or phone (404)-322-7001. For more information or tickets, contact N4ATI, 263 Logan Avenue, Ft. Benning GA 31905, or phone (404)-687-3272.

PHILADELPHIA PA **MAR 29**

Penn Wireless Association. Inc., will hold its Tradefest '81 on Sunday, March 29, 1981, at the National Guard Armory, Southhampton road and Roosevelt Boulevard (Rte. 1), 1/2 mlle south of exit 28 on the Pennsylvania Turnpike, Philadelphia PA. General admission is \$3.00 and a 6' x 8' seller's space is \$5.00 with an additional \$3.00 for a power connection (limited number). Each sales space will entitle the seller to one free admission. Doors will open at 7:00 am for setup and at 8:00 am for general admission. Features will include prizes, refreshments, displays, rest areas, and surprises. Talk-In on 146.115/ .715 and .52. For more information, contact Kenneth Marinoff K3FKW, PO Box 734, Langhorne PA 19047.

MADISON OH **MAR 29**

The Lake County Amateur Radio Association will hold its 3rd annual Lake County Hamfest on Sunday, March 29, 1981, at the Madison High School, Madison OH. Admission is \$2.50 in advance (send an SASE before March 14, 1981) and \$3.50 at the gate. Display space, including table(s) if desired, is 85¢ per linear foot. Table rent with reservation will hold a space until 10:00 am. Highlights will include commercial exhibits for ham and computerist, an inside flea market, a computer raffle with a prize of an Ohio Scientific C1P Series 2 personal computer with monitor, cassette, and 8K RAM, Also, door prize drawings will be held hourly, with first prize being a Ten-Tec Delta 580 with 280PS. Plenty of overnight accommodations are available within a 15-minute drive. Talk-in

on 147.81/.21. Check-in on 146.52/.52. For further details, write Lake County Hamfest Committee, 5555 Anaconda Road, Mentor OH 44060, or call (215)-953-9784.

BRAINTREE MA MAR 29

To celebrate its 50th anniversary in amateur radio, the South Shore Amateur Radio Club will hold an indoor flea market on Sunday, March 29, 1981, at the Viking Club, 410 Quincy Avenue, Braintree MA, from 11:00 am to 4:00 pm. The entrance fee of \$1.00 includes one chance for the door prizes. Additional chances may be purchased at 3 for \$1.00. There will be eight-foot tables available for \$7.50 each (which includes one free admission). Vendors will be able to set up at 10:00 am. Plenty of free parking will be available. For advance table reservations, send a check, payable to the South Shore Amateur Radio Club, to Ed Doherty W1MPT, 236 Wildwood Avenue, Braintree MA 02184

ROCHESTER MN APR 4

The Rochester Amateur Radio Club and the Rochester Repeater Society will sponsor the Rochester Area Hamfest on Saturday, April 4, 1981, at a new location, John Adams Junior High, 1525 NW 31 Street, Rochester MN. Doors will open at 8:30 am. There will be a large indoor flea market for radio and electronics items, prize raffles, refreshments, and plenty of free parking. Talk-in on 146.221.82 (WRØAFT). For further information, contact RARC, WB0YEE, 2253 Nordic Ct. NW, Rochester MN 55901.

UPPER SADDLE RIVER NJ APR 4

The Chestnut Ridge Radio Club will hold a ham radio and computer flea market on April 4, 1981, from 9:00 am to 3:00 pm at the Education Building, Saddle River Reformed Church, East Saddle River Road at Weiss Road, Upper Saddle River NJ. Tables will be available for \$10; tailgating, \$5. There is no admission fee. Food and drink will be available. For further information, contact Jack Meagher W2EHD, (201)-768-8360, or Neil Abitabilo WA2EZN, (201)-767-3575.

GOTEBORG SWEDEN APR 4-5

The Goteborg Transmitting Amateurs invite all Interested hams to an international ham meeting in the Swedish Trade Fair Centre, Goteborg, Sweden, on April 4-5, 1981. Featured will be a thematic stamp exhibition; lectures on VHF, UHF, and SHF; and meetings for YLs, awardhunters, and DXers. Other programs to be announced are foxhunting, a mobile-radio contest, and a CW speed contest. A hamfest will be held on Saturday night.

PADUCAH KY APR 5

The Paducah ARES Club will hold its 2nd annual ham/swapfest on Sunday, April 5, 1981, from 8:00 am to 5:00 pm, at the National Guard Armory, Paducah KY. There will be hourly as well as grand prize drawings. Dealers will be on hand. Talk-in on 147.66/.06 and 146.52. For additional information, contact Larry Reid Al4T, Chairman, 220 Longview Drive, Paducah KY 42001.

FRAMINGHAM MA **APR 12**

The Framingham Amateur Radio Association will hold its annual Spring flea market on Sunday, April 12, 1981, at the Framingham Police Station drill shed, Framingham MA. Doors will open at 9:00 am and admission is \$1.00. Sellers' tables are \$7.00 in advance and \$8.00 at the door. Talk-in on .75/.15 and .52. For more information or seller pre-registration, contact Ron Egalka K1YHM, 3 Driscoll Drive, Framingham MA 01701, or phone (617)-877-4520.

AMBOY IL **APR 26**

The Rock River Amateur Radio Club will hold its 15th annual hamfest on April 26, 1981, at the Lee County 4H Center in Amboy IL, one mile east of the junction of Rtes. 52 and 30, 10 mlles south of Dixon IL. There will be free coffee and donuts starting at 8:00 am. Camping space will be available at a nominal charge. Six-foot display tables are \$5.00 each and tickets are \$1.50 in advance. \$2.00 at the gate. Talk-in on .37/.97 and .52. For full details, contact Charles (Chuck) Randall W9LDU, 1414 Ann Avenue, Dixon IL 61021, or phone (815)-284-

LETTERS

from page 20

and more people interested in hamming not only for a possible career but just a "good life." You pursued a career with ham radio. I, the "good life" as an executive in a large corporation!

> J. F. Irwin W6ECB San Francisco CA

ONE MAN'S OPINION

With regard to Wayne's editorial in the December, 1980, Issue, it is reasonable to assert that the use of calculus and lots of mathematical equations is not essential to the pursuit of radio technology by amateurs or technicians, and to be guided by this conviction is tailoring the articles which you publish. It is unreasonable to take the same editorial opportunity to condemn college calculus in general as you seem to have done. The danger in such condemnation is its possible influence on Impressionable younger readers who admire you for your many accomplishments and thus tend to attach undue importance to what is really just one man's opinion.

Many of these youngsters are faced with important career decisions and will latch on to any guidance they can find. Some are contemplating enrollment in university courses of science or engineering, courses for which calculus is a requirement despite your low opinion of its merit. These people should be advised that opinions differ widely on the role of mathematics in the sciences, and that yours is representative of just one extreme. Everywhere in the ham community can be found dedicated, Intelligent, and successful people who are diametrically opposed to the views you express.

Calculus is the mathematics of motion and change. As such, it plays a vital role in the exposition and understanding of physical principles, indeed, so much so that it has become part of the very language in which many sciences are couched. Thus, the student must know a fair

amount of calculus to cope with the science texts that he is required to master, or to comprehend the lectures which are an essential part of his science education. To disdain the calculus is to disdain communication with some of the greatest minds of past and present. Most working scientists employ both mathematical and physical reasoning in their work, emphasizing one or the other, depending on their personal tastes and talents. When the going really gets tough, they are happy to try any tool available.

Please bear in mind that nearly a half century has elapsed since Wayne's own, unfortunate encounter with college math. Many drastic changes have occured both in the way the material is presented and in the extent to which students must acquire proficiency in it if they are to get the most from their subsequent courses in the sciences.

In 1940 only a relatively few Americans went on from high school to colleges and only a small fraction of college students enrolled in calculus. Today the subject is taught in many high schools, and probably a lot of the brighter students who opt for the course are themselves part of the very ham fraternity that you are so eager to serve.

In time, these students will acquire proficiency not only in calculus, but in disciplines such as linear analysis and matrix algebra whose practical importance has been amplified by the emergence of electronic computers, and whose practical need has been amplified by things like the increased attention which engineers are devoting to systems theory.

So please try to be more tolerant. When someone submits an article containing a few equations, don't just dismiss it as a display of ego or pedantry. Perhaps the author was just trying to express himself in the way which seemed clearest to him. Can you be so sure that you are an infallible guide as to how it would be clearest to others? No manner of presentation has a

monopoly on clarity or success.

Larry Potts W2FOH Williamsville NY

SAFETY FIRST

I am very far behind in my reading. However, I would still like to comment on the article in the August, 1980, 73 by WB6MXD for constructing the Gel/Cell charger ("A Different Kind of Charger," p. 115).

I would like to point out that any device powered from the 120 V ac power line or even from a battery capable of delivering large amounts of current should never be built without being appropriately fused.

To be safe, this charger should have a fuse not exceeding ½ Amp in the 120 V ac primary circuit, and to be totally safe should also have a fuse not exceeding 1 Amp in the ac secondary circuit.

Most everyone would be amazed at how fast wire insulation can burst into flames when current flow is not restricted. If a diode shorts in a rectifier bridge, this can easily occur.

Rodger Williams N6BRG Minneapolis MN

CARROT DANGLING

I'd like to comment on Wayne's idea of a code-free (theory-free?) ham license. We already have one! It's called the Novice License. The code and theory required for Novice are so simple that anyone who can read can get a ticket. Even some bright gradeschoolers are licensed.

Most people who don't know about code or electronics are afraid to learn anything about ham radio. Learning code and theory is work. Work should have a reward. The CW-only Novice license is not enough reward for people who are accustomed to voice communication. It's hard to convince a CBer or teenager to learn code, theory, and laws for a radiotelegraph ham license. This is especially so when he finds out he must learn more code, more theory, and more laws, and then have to travel to a distant city for the exam for a radiotelephone ham license.

Almost everyone has had a prospective ham become discouraged to find out that the Novice ticket you're offering to help with will allow only CW contacts and, worse still, that the equipment for the four bands is expensive. For the prospective Novice to invest that much work and money is a big decision. I feel that more would make that decision if phone privileges were included in the reward. Not a lot of privileges, but just enough for a carrot.

For example, a new phone subband at 28.4 to 28.5 with a 250-Watt limit. Novices could meet with all other classes of hams on this band, get encouragement, ask questions, and gain experience. I'll bet that more interesting CW contacts would come from Novices who are exposed to a little phone fun. I'll also bet more Novices would be licensed because of phone privileges.

So, how about an easy-code (easy-theory?) license with a carrot to entice the newcomer?

Larry W. Garens WD8CIY/5 Brady TX

QRZ HAWAII

The McKinley High School Amateur Radio Station (KH6NF) is trying to make contact with teenagers and young adults around the world. McKinley High School is the oldest public high school in the state of Hawaii, being 115 years old this school year. We are located in Honolulu, just minutes away from the famous Diamond Head crater and Waikiki Beach. Our student population is just over 2000 students and would rival the United Nations with our diversity of culture and national heritage.

The club station has been in operation since 1966, but this year we are making a special effort to contact other club stations and younger members of the amateur radio society. We are inviting everyone to join us on the bands and make this year an outstanding one for the youth in amateur radio.

Our hours of operation will be from 1730Z to 1815Z and 0045Z to 0130Z Monday through Friday, and 2000Z to 2130Z Monday, Wednesday, and Friday. At present, we operate on 28.530 MHz ± QRM. If 10 meters closes up, we will operate 21.320 MHz or 14.320 MHz. We also operate in the Novice band on 21.195 ± QRM.

If you are unable to contact us because of poor band conditions, please drop a line to set up a schedule and we will do our best to have a QSO with you.

> McKinley High School **Amateur Radio Station** 1039 S. King Street Honolulu HI 96814

SAVE LIVES

Thanks for encouraging repeater owners to install emergency locator transmitter (ELT) monitors. Such monitors definitely assist search and rescue (SAR) forces in two important ways. First, In many areas of the country no one monitors 121.5 MHz so repeaters can often be the first to report a distress signal. Second, the moderate height of most repeaters (when compared to a search aircraft or a ground-level search team) provides valuable information in reducing a search area to a manageable size.

Others in the amateur community also can assist in SAR. Homebuilders, designers, and commercial firms can work on creating inexpensive but selective and sensitive 121.5- and 243.0-MHz direction finders and receivers. Commercial firms might also market DFs in kit form to keep costs down. Traffic handlers can offer their services to local SAR teams. Transmitter hunters with equipment for 121.5 or 243.0 are always welcome. All of these areas make good club projects as well. The resulting favorable publicity certainly would help the club and amateur radio in general.

Amateurs interested in this work should get in touch with the SAR organization in their area. If they know someone in their local Mountain Rescue Team or Civil Air Patrol unit. then that's a good place to start. If not, they can write to HQ CAP-USAF, Maxwell AFB, AL 36112, for the address of their state's CAP Wing. I can also provide this information if they wish.

I hope that many more amateurs will find, as I have, that saving lives can be more reward-Ing than just saving QSLs.

> Gary C. Wilson WB2BOO Major, CAP **Emergency Services Officer** PO Box 16099 McGuire Air Force Base NJ 08641

ELITISTS

Must we be subjected to such unthinking and irresponsible drivel as KB7HM proposes (73, December, 1980), namely the elimination of theory from the licensing exams? It has already been tried in the CB service, and look at the mess that has resulted! Do we want this on the ham bands as well? Is learning such a painful process?

To examine the question from another angle, what benefits, if any, do we achieve as a result of theory requirements in the exams? "That," as Mr. Shakespeare sald, "is the question."

Hams may well look with pride at their many contributions to the science of radio communications and many associated arts. I submit that much of this progress has come about because the technical reguirements that KB7HM would eliminate are accepted as demonstration that the individual knows enough of what it is all about so that the freedom to innovate, to experiment, can safely be entrusted to him or her, as the case may be. As an example, while I cannot buy a ten-meter linear, there is no problem with my making and using one. It is this freedom which has made ham radio what It Is. in contrast to the electronic anarchy that we find on eleven

If we were to abandon requirements to have at least a glimmer of what makes the wheels go 'round, the future of ham radio might as well be turned over to the equipment manufacturers, who would certainly lick their figurative chops at the prospect of hordes of new (and ignorant) customers to buy their goodles.

If ham radio is not to degenerate into another CB mess, where a fistful of bucks is the only requirement, technical know-how must remain an important factor in licensing, and ham radio will again be capable of providing many technically oriented men and women for industry, or for national emergency, as in the past.

Elitist group? You're damn right! We hams have over the years earned the right to that title! Those who find it too difficult, too painful, or just don't want to be bothered to learn will always find a Bash to pander to their wants. To each his own!

But let's not throw the baby out with the bath water!

> Henry S. Keen W5TRS Fox AR

PROFESSIONAL RADIO

Wayne's answer to the letter concerning radio-theory testing requirements for amateur radio licensing (73, December, 1980) was "Let's hear it for the codefree, theory-free license." Such an attitude concerns me greatly.

I do agree with him in principal that code or theory really should not be a requirement, for as one will note, it is called "amateur" radio as opposed to "professional" radio. However, without the requirements we would be in serious trouble. Personally, I had a great deal of trouble passing the theory test (flunked it the first time), I am not capable of designing or repairing (unless very simple) my own equipment, I do not use the code that almost cost me my sanity to learn, yet I am a firm believer in those testing require-

I feel this way not because I think they make you a better radio operator, not because I think you should be able to fix your own gear (I envy those that can), nor because I think everyone should be a finger-talker, but because it is the only way I know of to date to keep amateur radio from becoming an expanded citizen-band radio

I will be the first to admit that all the time I spent learning code and theory was a waste of time for I retained none of it; then, again, I feel the same way about the language requirement for my PhD-truly a waste of time, the only French I know today is oui (and that is because there is a magazine with that name). I feel that even though I did not choose electronics as my field, and at the same time have no desire to use CW, I do have a right to use the radio as does everyone. In addition, however, I feel that along with that right comes responsibility that must be taken seriously if I am to use this privilege.

Ten years ago I was also into CB. At that time I would say "This is KFK-1988 looking for ," and everyone used callsigns and proper radio procedure. There were a few who didn't take it seriously but we ignored them or asked that they

use proper procedure. Slowly, their numbers increased until those of us that used our callsigns were in the minority and considered somewhat weird by the average CBer.

I cannot accept today's CB procedures nor do I want to search the deep abyss of my brain to come up with the world's greatest handle (and let's face it: The most important thing to a good CBer is the handle). Consequently, I have a box full of CB gear In my basement that has not felt a volt of electricity for ten years. Personally, I feel that perhaps they too have a right to the airwaves and if they choose to use a handle instead of a callsign, I can choose not to participate. In addition, it provides a place for the serious radio operator and the not-soserious operator, each able to use the radio for their enjoyment—everyone has a choice.

Presently, the theory and code requirements are the only mechanisms that keep in check (with pretty good results) the professionalism of this amateur hobby. I know of no test that will scrutinize potential radio operators that would guarantee polite, professional, courteous, careful radio operators, and I recognize that the present system also allows a jackass to occasionally slip by the system.

I sympathize with those potentially fine radio operators that cannot pass that tests and therefore cannot give us the pleasure of their company on the bands. I can only say to keep trying, for we'll be waiting. However, If the FCC does away with the testing requirements, you and I both know what will happen and you and I will also be making a choice between selling our equipment or finding that super-unique handle (how about "Hambone"-seems appropriate).

So, until someone comes up with something better, let's not open the floodgates to the unprofessional, careless, unscrupulous, rude individuals who will turn a hobby that presently brings enjoyment into one which will bring frustrations and ulcers to us all. Amateur radio is still a hobby that generates friendships throughout the country, is considered a privilege, and approached professionally and seriously by 99.9% of its license holders-let's not jeopardize

(down-right lose) it by taking off all testing requirements until a better system is designed which will retain the high caliber it is today. What good would a license to operate be (even if very simple to acquire) if you wouldn't want to use it after you did obtain it?

> Timothy W. Joseph WB0MIS Plainfield IL

SHELL GAME

I hope you will print this letter and that your readers will be as burned as I am. It all started when I read David Sumner's (K1ZZ) "It Seems to Us" article in the December, 1980, QST. The more I read the more I felt I was participating in a fast-talking carnival shell game. You know. the old "now you see it-now you don't."

I read the K1ZZ article and the small print tucked away on page 51 of the September, 1980, QST five or six times before I got the whole picture. Judging from the letters in the Correspondence section of the December issue. complaining about the 25 kHz on the 40-meter band, many people completely missed the point. The rap occurred on the 20-meter band, but I will get to that later.

K1ZZ almost had me in tears of gratitude with the Board's concern for the ham's plight when the MUF drops below 14 MHz. But he explained that the new 10-MHz band gained at WARC would be the solution to that problem. Oh, joy!

Then he tells me that the Board recommended that this band (that was to be my salvation when the MUF dropped) be used only for CW and RTTY. Egad! What will the majority of the operating hams get out of this band? Nothing! The ARRL has ballyhooed us for months about the new band they gained for us at WARC (now you see it), then they turn right around and recommend restricting its use to CW and RTTY only (now you don't). All that talk about the MUF dropping below 14 MHz was just something to distract attention from the real issue, which is, how they are going to go about slicing the frequency pie.

But that's not all the Board did. The old shell game is just warming up. Since the CW and RTTY boys were handed the

best band that was gained at WARC something must be done for the phone operators, right? Wrona!

Well, in all honesty, something was done for approximately 6% of the licensed hams, the Extra class operators. The Board recommended opening up the 7.075-7.100-MHz portion of the 40-meter band and the 14.150-14.200-MHz portion of the 20-meter band to the Extra class guys.

K1ZZ's article was strangely silent in regard to the 50 kHz on 20 meters that was handed over to the Extra class operators. Nor did his article mention that it was this 50 kHz that troubled the Board the most in deciding upon what to recommend. Who took care of the Extra class guys? According to my 1979 Callbook, the Board members are:

Name	License
Dannals	Extra
Anderson	Extra
Bieberman*	Extra
Butler	Extra
Carpenter	Advanced
Grauer	Extra
Holladay	Extra
Miller	Extra
Nathanson	Extra
Oubre	Extra
Stevens	Extra
Sullivan	Advanced
Thurston	General
Wangler	General
Wicker	Advanced
Zak	Advanced
Powell*	Canadian

These board members voted against the resolution.

As you can see, 10 of the 17 board members are Extra class licensees, and they voted to take care of themselves. Don't be unduly grateful to Bieberman (W3KT) for his opposing vote. Apparently he opposed the resolution because his recommendation on how to slice the pie failed. Incidentally, his recommendation opposed giving the General and Advanced class operators the paltry 25 kHz on 20 meters that they did

The only board member deserving of any respect is Powell (VE3OT). At least he voted in the best interest of the hams he was representing. We all know it would be in his best interest to keep stateside calls out of the band below 14.2 MHz.

OK, it's time to give you the score, the net effect of the Board's recommendation. If you tried to decipher this from QST you would need a magnifying glass and a flowchart to know the outcome. Here are the results complete with the winners and losers

For Generals, Advanced, and Extras, RTTY and CW will be OK on 10.100-10.150 MHz, a gain of 50 kHz

Extras only: 7.075-7.100 MHz (25 kHz) and 14.150-14.200 MHz (50

Advanced ops in the 14.175-14.200-MHz range get 25 kHz.

Generals: 14.225-14.250 MHz (25 kHz).

The only real winners are the Extra class operators. They gained an additional 75 kHz on phone. I can't argue with the fellow who studies and passes the Extra class exam and as a result gets rewarded with extra privileges. But in this case, the Extras did nothing to earn the 75 kHz. For the same effort, the Generals and Advanced class licensees got only 25 kHz. The 25 kHz are an insult to one's pride and intelligence. It's like pitching a steak bone to a dog.

ب 410 410 س

Based upon the license class statistics in my 1979 Callbook. the losers (Generals and Advanced) represent about 51 percent of the licensed hams. I wonder how long the ARRL would survive If it retained only its 6% favored membership?

No doubt about it: The CW operators are losers also. They swapped 75 kHz on 20 and 40 meters for 50 kHz on a band where they don't have any equipment or antennas.

Another big loser is the Advanced class DXer. If you don't believe me, just check your log and notice how many of the really rare countries you bagged on the bottom 25 kHz of 20 meters. The crowded conditions will again push the rare DX to the lower end of 20 which will be out of the Advanced class operators' reach

I suppose what bothers me most is that I feel like I have been had. The Board feels free to dictate and to manipulate its own ARRL members. They expect me to swallow K1ZZ's snow job. They think they can force the CW operators to move, too. and to open up the new 10-MHz band for them. They think they can force hams to upgrade to Extra by penalizing them 50 kHz. They expect people like me to keep their mouths shut. Well, I've got news for them. I'll upgrade when I get damn good and ready to do so-and I will not keep my mouth shut.

> Robert G. Ray WB4TCH Germantown IN

Picky, picky, picky. - Wayne.

REMEMBERING WHEN

In the December, 1980, Issue of 73 Magazine, I was fanning through in preparation to read-Ing it when two names jumped out at me, MacKinlay Kantor and Bandel Linn. I had the good fortune to meet both in Sarasota back in 1954 and 1955 when I worked for Kent McCinley (The Sarasota News). Kent asked me to come down and set up a darkroom and photographic staff and Bandel was doing the cartoons for the News.

The first time I met hlm was a bitter cold morning. The City Editor wanted a shot of the official thermometer over on Midnite Key and I had to go by Bandel's and get him out of the sack because the Editor wanted a snowbird drawn sitting on top



Checks, cash or money orders accepted (517) 588-6255 G & T SERVICE COMPANY

3210 N. County Line Road, Farwell, MI 48622

of the louvered cabinet that housed the official thermometer. Bandel's first words were "I dunno what the hell a snowbird looks like."

I met MacKinlay Kantor the first time at the post office where I had been sent to get a shot of him mailing the manuscript to the publisher on a Monday morning. It was later the next year that he won the Pulitzer Prize for that manuscript, Andersonville. We became good friends and I used to drop in at his place every time I was over at the beach on an assignment.

We talked about Spain a great deal as I had at one time rented a house in a little village and thought I could loaf for a whole year. But after a month and a half, I was going nuts so I had the agent sub-lease it and I came back to the states.

My tenant was Mac Kantor. We used to get a big laugh out of it. He told Johnny, who owned the Beach Club, that I was a hell of a landlord and wouldn't fix the pipes, but where else could he rent a six-room house on the beach. A house that housed Hemingway, Michener, and myself. Where else could he find a house with all that room and two servants all for fifty dollars a month, and keep a dog, Lobo.

One of the most touching obits I have ever heard was the one Mac wrote when Lobo died. Mac loved that dog.

I met a number of interesting people at Mac's home: Ben Stahl, the artist, had a beautiful home on the key and I did a spread for House Beautiful on it. He bulldozed a hill and built the house with a basement-unheard of in Florida those days. There was a john in the base-

ment! When you closed the door, a panel on the right-hand wall slid up and a bar with a small refrigerator below was at your elbow.

Another person I met at Mac's was a folk singer with a guitar-

I left Sarasota and moved to Miami where I lived until I had to have my leg amputated (bad circulation) and then moved to Riverview, a small town south of Brandon which is a small town south of Tampa.

display size is a function of the

amount of RAM dedicated to the

video display; nonetheless, forty

characters on RTTY is a bit more

than half of a standard RTTY

line, and any attempt at format-

ting is useless. A hard-copy

printer is probably still needed

for any type of message or nov-

elty work; this may be one of the

new ASCII printers, however,

and need not be an old green-

key-greaser. The character gen-

erator could be changed to a

more standard type, and per-

haps another software function.

provided to switch the keyboard

Into conventional lowercase un-

shifted, uppercase shifted for-

Overall, It's a good unit, but I

don't think it is the end of the

line. Microlog is actively work-

ing on new options and fea-

tures, as are many other manu-

facturers. I think we all need to

keep our eyes open-it can only

We will catch up on some

reader input next month, and

take a look at more equipment

useful to the RTTYer as time

goes by. Questions about

RTTY? Even if we covered it a

few years ago, you may have

missed it. Let me know what you

need to find out, and look for the

answer here in RTTY Loop.

mat in ASCIL

get better.

Bob McConnell Riverview FL

RTTY LOOP

from page 18

tional cassette recorder. The unfortunate side is that no compatible tape system is used for these tapes. So, owners of large 6800 systems cannot assemble programs on the large system, dump them to tape and load that tape into the ATR-6800. They are forced either to figure out some direct way of loading or to type in programs by hand, which is very tedious for long programs.

So, let's see what we have. The Microlog ATR-6800 is a versatile computer-based (Motorola 6800) RTTY/Morse system capable of operating on Baudot, ASCII, or Morse. Enhancement programs are available to add convenience functions in the standard modes, or to add addi-

tional modes, namely, transmission of SSTV (reception is not supported). Used on Baudot RTTY, probably the most likely application, the unit can provide good solid communication, once familiarity with the unit is obtained. Other modes can be run with ease equal to Baudot. and operation is similar, no matter what the mode.

Problems? Well, putting the functions on the keycaps would help the learning process immensely. Tuning is marginal with the provided indicator; two LEDs for Mark and Space would make tuning less of a chore. The

Zoom/normal toggle Select number of char per line Demodulator toggle Hi/low tone toggle Normal/inverted toggle AGC toggle Printer char line length Morse intercharacter spacing Receive mode Receive mode, clear buffer Word wrap toggle Memory size Display system status Re-initialize display Extend STOP bit Transmit mode, save buffer Transmit mode Receive when buffer empty Morse when buffer empty

Fig. 2. ATR-6800 keyboard commands.

CNTRL-A CNTRL-B CNTRL-C CNTRL-D CNTRL-E CNTRL-F CNTRL-G CNTRL-H

CNTRL-J CNTRL-K CNTRL-L CNTRL-M CNTRL-N CNTRL-O CNTRL-P CNTRL-S CNTRL-T

CNTRL-U CNTRL-V CNTRL-W CNTRL-X

CNTRL-Y

Computer terminal mode Ignore received line feed code Anti-CW toggle Select MARK/SPACE frequencies Half-Full duplex select Set clock Line Mode, on/off toggle Morse mode Printer enable/disable toggle **Enter Computer Mode** Printer speed select Spllt screen line position **RTTY Mode** Unshift on space toggle Black/white display toggle Word mode, on/off toggle

Select operating speed

Keying relay toggle

Exit from Computer Mode

Send clock time

SYNC (diddle) on/off

Cassette Tape Play/Record

CNTRL-0 CNTRL-1 CNTRL-2 CNTRL-3 CNTRL-4 CNTRL-9 CNTRL-SPC CNTRL-SK CNTRL-KN CNTRL-AR CNTRL-CNTRL-TAB CNTRL-ESC CNTRL+ CNTRL-BK SHIFT-KN

CNTRL-Z

SHIFT-AR SHIFT-0 RTTY when buffer empty SHIFT-BT

... and many more

HAM HELP

I recently obtained a Trlo 9R59D general-coverage communications receiver, but no schematic or service manual was available from the previous owner. I will gladly pay for photocopies or an original manual. This receiver was manufactured in the 60s and sold by Simpsons-Sears in Canada. Thank you.

F. G. Clark Forrest VE3BOF 102 Richmond St. N. Hensall, Ontario Canada NOM 1X0

I need two things. First, a schematic for a Knight C-577 speech compressor. Second, a schematic/manual for a signal monitor, Model SM7403, made by Defense Electronics, Inc., of Rockville MD. Most important, I

need to know what I-f frequency the signal monitor operates with. Without that, I cannot use

Any costs for schematics/ manuals or copies thereof will be happily reimbursed. Please notify me of what you have.

SSG Gary E. Kohtala WA7NTF Qtrs 772D, Shiloh St. Ft. Devens MA 01433 (617)-772-0395

CONTESTS

from page 14

BARTG SPRING RTTY CONTEST 0200 GMT March 21 to 0200 GMT March 23

The total contest period is 48 hours but not more than 30 hours of operation is permitted. Time spent as listening counts as operating time. The 18 hours of non-operating time can be taken at any time during the contest but off-periods may not be less than 3 hours at a time. Times on the air must be summarized on the summary sheet. There are separate categories for single-operators, multi-operator, and shortwave listener stations. Use all amateur bands from 80 through 10 meters. Stations may not be contacted more than once on any one band.

EXCHANGE:

The message exchange consists of 1) time in GMT; this must consist of a full four-figure group and the use of the expression "same" or "same as yours" will not be acceptable. 2) RST and message number; the message must consist of a three-figure group starting with 001 for the first contact made.

SCORING:

All two-way RTTY contacts with other stations within one's own country earn two points: those contacts outside your country are worth ten points. All stations can claim a bonus of 200 points for each country worked, including their own. Note that any one country may be counted again if worked on a different band, but continents are counted once only. The ARRL country list is used and, In addition, each W/K, VE/VO, and VK call area will be counted as a separate country. Final score is sum of QSO points times the total number of countries worked added to the number of countries times 200 bonus points each times the number of continents. Note, proof of contact will be required in cases where the station worked does not appear in any other contest log received or the station worked does not submit a check

AWARDS:

Certificates will be awarded to the leading stations in each of the three classes, the top station in each continent, and to the top station in each W/K, VE/VO, and VK area. If a contestant manages to contact 25 or more different countries on twoway RTTY during the contest, a claim may be made for the Quarter Century Award (QCA). issued by BARTG and for which a charge of \$3.00 (USA) or 15 IRCs is made. Make your claim at the same time you send in your log. Holders of existing QCA awards will automatically have new countries added to their records. However, due to the high volume of work, it will not be possible to prepare and dispatch any new awards or update any existing awards until the final results of the contest have been evaluated and published.

Additionally, if any contestant manages to contact stations on two-way RTTY with each of the six continents and BARTG Contest Manager has received either a contest or check log from each of the six stations concerned, a claim may be made for the WAC Award issued by the American RTTY Journal. The necessary information will be sent to the Journal, which will issue the WAC Award free of charge.

ENTRIES:

Use a separate sheet for each band and indicate all times on the air. Logs should contain: date/time in GMT, callsign of station worked, RST and message number sent, time, RST and number received, and points claimed. Logs received from shortwave listeners must contain both the full report sent and received by the station logged. Incomplete loggings are not eligible for scoring. The summary sheet should show the full scoring, the times on the air, and in the case of multi-operator stations, the names and callsigns of all operators involved with the operation of the station. All logs must be received by May 31, 1981, in order to qualify. Summary and log sheets are available from the Contest Manager at the address shown below. The judges' decision will be final and no correspondence can be entered into, in respect of incorrect or late entries, and all logs submitted will remain the property of the British Amateur Radio Teleprinter Group. Send entries to: Ted Double G8CDW, 89 Linden Gardens, Enfield, Middlesex England EN1 4DX.

TENNESSEE QSO PARTY 2100 GMT March 21 to 0500 GMT March 22 1400 to 2200 GMT March 22

This is the 11th annual QSO party sponsored by the Tennessee Council of ARC. You may work the same station on different bands, modes, or counties. Repeater contacts are not allowed. Mobiles compete against mobiles, portables against portables. Single-transmitter entries only, please. No county-line operations allowed for multiple contacts. Portable stations must set up per Field Day rules. No "list" operations are allowed.

EXCHANGE:

Signal report and state, province, country, or TN county.

SCORING:

Score one point per phone QSO; two points per CW QSO on 80, 1.5 points on other bands. Combine phone and CW score as one contest. TN stations multiply QSO points by sum of number of different states. TN counties, and VE/VO provinces. All others multiply QSO points by the number of different TN countles worked. For stations working outside their home TN county, score 200 bonus points for each county with a minimum of 10 QSOs. A power bonus multiplier of 1.5 is available to all stations operating at 200 Watts dc or less during the entire contest period.

FREQUENCIES:

Phone—3980, 7280, 14280, 21380, 28580.

CW—approx. 50 kHz up from bottom of each band, Novices within their bands.

AWARDS:

Plaque to TN winner, TN mobile, and portable, plus out-ofstate winners. Certificates with complete contest summary to every station sending in logs with at least 15 contacts.

ENTRIES:

Logs must show date/time in GMT, station worked, band, mode, exchange, and score. Use separate log sheets for each band with over 50 contacts. Submit a cross-check sheet similar to ARRL CD77 if over 200 QSOs are made. Logs must be legible to avoid disqualification. Logs must be mailed by May 1, 1981, to: Dave Gogglo W4OGG, 1419 Favell Dr., Memphis TN 38116. Please include a business-sized SASE with your logs.

CARF PHONE COMMONWEALTH CONTEST

1200 GMT March 21 to 1200 GMT March 22

This contest is sponsored by the Canadian Amateur Radio Federation (CARF) and is open to all radio amateurs licensed to operate within the Commonwealth or British Mandated Territories. Operators may use the entire 24-hour contest period. All contacts must be made on SSB using 80 through 10 meters. Ohly one contact may be made with any station using a Commonwealth callsign except those within the entrant's own call area. UK stations may not work each other for points.

EXCHANGE:

RS report and a three-figure serial number commencing with 001 and increasing by one for each successive contact in the contest period, irrespective of the band in use. Each exchange must be acknowledged by the receiving station.

FREQUENCIES:

Suggested frequencies are a plus or minus 20 kHz of 3600, 3780, 7080, 14180, 21200, 28480.

SCORING:

Each completed contact scores five points. Additionally, a bonus score of 20 points may be claimed for the first, second, and third contacts with each Commonwealth call area on each band. All UK stations count as one call area.

ENTRIES:

Entries may be single- or multiband. Single-band entries should show contacts on one band only; details of contacts made on other bands should be enclosed separately for checking purposes. Only single-operator entries will be accepted. A single-operator station is

one manned by an individual who received no assistance whatsoever during the contest period. Multiband entries will not be eligible for single-band awards. Points are deducted for errors in the logs. For unmarked duplicate contacts for which points have been claimed, additional penalty points may be deducted. Each entry will consist of the separate band logs, including call area check lists, a summary sheet, and dupe check sheets. Each entry must also be accompanied by a signed declaration that the spirit and rules of the contest were observed, as well as the terms of the contestant's license. Entries should be addressed to: CARF Contests and Awards Committee, PO Box 2172, Station D, Ottawa, Ontario, K1P 5W4 Canada, Under no circumstances should entries be sent via RSGB. The closing date for entries is June 1, 1981.

SPRING VHF QSO PARTY 1800 GMT March 28 to 0400 GMT March 30

Sponsored by the Ramapo Mountain ARC. The contest rules are the same as for the ARRL VHF QSO Parties except FM operation is not permitted below 450 MHz.

EXCHANGE:

Signal report and ARRL section.

SCORING:

One QSO point for 50- to 144-MHz contacts, 2 points for 220- to 430-MHz contacts, and 3 points for 1215 MHz and up. Multiply QSO points by the sum of ARRL sections per band.

ENTRIES:

Use the ARRL VHF QSO Party or similar forms, or send an SASE to RMARC for entry forms. All who submit entries will receive a copy of the results. Mail entries by April 27, 1981, to: Ramapo Mountain ARC, PO Box 364, Oakland NJ 07436.

YL ISSB QSO PARTY-CW 0001 GMT March 28 to 2359 GMT March 29

Two six-hour rest periods are required. Operating categories include: single-operator, DX/WK teams, and YL/OM teams. All bands will be used and the same station may be contacted on different bands for contact points but not as country multipliers.

All contacts, however, must be made outside the American phone bands. Two meters may be used, but contacts must be direct and not through repeaters.

EXCHANGE:

Name, RST, SSB'er number, country, state, and partner's call. If no partner, leave blank. If non-member, send "no number."

FREQUENCIES:

3665, 7070, 14070, 21070.

SCORING:

Score eight points for each member contacted on any continent. Non-member contacts count one point. Only member station contacts count for multipliers. Multipliers are each state, country, and province. also, each team contacted, but only once for each team. When DX/WK partners contact each other, it counts as a double multiplier. Final score is sum of QSO points times the total multiplier.

AWARDS:

Extraordinary certificates will be issued to the highest Individual score, DX/WK teams, YL/OM teams, and score for highest single-operator category. Regular certificates to the highest state, country, and Canadian province winners.

ENTRIES:

Logs must show date/time (GMT), RST, SSB'er number, partner's call, mode of operation, band, and period of rest time. Summary sheets show number of states, Canadian provinces, countries, YLIOM teams, DX/WK teams, and partner contacts. All entries must be postmarked by May 15, 1981.

Any member desiring to enter the DX/WK Team category should immediately send request to Lyle F. Shaw KC4LF, 6329 Fairway Blvd., Apollo Beach FL 33570. For record purposes, requests should be made in writing. In the week preceding the QSO party, members desiring a partner may request one through system controls on SSB'ers daily systems. No team assignments will be made after the party begins.

YUOM teams are self-evident in their operation and need not file. Single-operator category members are eligible unless entered with teams. Non-members enter single op only!

DX/WK teams consists of a DX and WK member. The team score is the sum of both partners. Score to be determined when both logs are received. When only one log is received, credit will be given as a singleoperator. YUOM teams consist of one YL member and one OM member who are related: husband/wife, father/daughter, mother/son, and brother/sister. Operation must be from the same QTH, using the rig with his/her own call.

WORLD RTTY CHAMPIONSHIP

The IATG Radiocommunications and CD publications are again sponsoring a series of contests for RTTYers on all continents. The purpose of the contest is not only to increase interest among radio amateurs for RTTY, but also to promote interest in long-range contacts. That is, to stress intercontinental contacts rather than domestic contacts as in previous contests. For this purpose, IATG and CD have organized three contests during the year. The first was back in January but Information was received too late for publication. The remaining contests are the North and South American RTTY Flash Contest this month and the Europe and Africa RTTY Giant Flash Contest in May.

For each of the three contests there will be a general winner plus a winner from each of the two continents involved. Separate standings for each continent plus a general standing for each contest, will be published in various magazines. Points for the overall championship will be awarded as follows:

For contest winners-First place, 50 points; Second, 46 points; Third, 43 points; Fourth, 41 points; Etc. to 44th, 1 point.

For continental winners-First place, 25 points; Second, 22 points; Third, 20 points; Fourth, 18 points; Fifth, 17 points; Etc. to 21st, 1 point.

Standings are independent, continental winners can also be general winners.

At the end of the three contests, continental and general standing points will be totaled and a World Champion of the Five Continents will be declared according to the new final standing obtained. Prizes as usual are awarded for the four first-place winners. Consolation prizes will also be awarded.

NORTH AND SOUTH AMERICA RTTY FLASH 1800 GMT March 28 to 0200 GMT March 29 1200 to 2400 GMT March 29

The points and multipliers are awarded in a manner to encourage long-range contacts, which are an Indication of the operator's ability and the efficiency of his equipment. The contest committee is open for suggestions or constructive criticism which will be considered for the rules for future contests. They are especially interested in suggestions as to what regulation they might incorporate in future contests to encourage the use of home-made microprocessor and/or programming on commercially available equipment in RTTY. Use all bands from 80 to 10 meters. Operating classes include single- and multi-operator with single transmitter plus SWLs. Each station may be contacted only once on any one band. Remember that all contacts must be on RTTY!

EXCHANGE:

RST, QSO number, and your continent.

SCORING:

QSO points are earned as follows: QSO on 80 or 40 meters-2 points; 20-3 points; 15-6 points; 10-8 points. No points or multipliers for contacts with one's own country. Only two-way RTTY contacts are

Multipliers are given for countries and continents. Use the DXCC country list, plus count each call area of VE/VO, W/K, VK, PY, LU, JA, and UAW9 as separate countries. A multiplier is given for each country worked on the 20 through 10 meters. No. multipliers for contacts on 80 or 40 meters with one's own continent. A separate multiplier may be claimed for the same country if a different band is used (maximum of 3 times). Only countries which appear in at least 3 other logs will be valid multipliers. unless a QSL confirmation is submitted. One's own country is not valid as a multiplier. For contacts with North and South America, both the sender and the receiver will receive 100 points as a multiplier. Each of the remaining continents receive 50 points. An additional 100 points will be given for each contact with North and South America on 15 or 10 meters.

The final score is the total QSO points times the total number of countries times the total number of continents plus the total points for NA and SA stations worked. Example: 600 QSO points times 10 countries worked times 100 continent points equals 600,000, plus 20 stations of NA and SA worked on 15-10 meters gives a grand total of 602,000 points.

Attention! Two promotional periods are included in the contest: 1900 to 2000 GMT March 28 and 1200 to 1400 GMT March 29. Stations operating from Europe, Africa, Australia-Oceania, and Asia contacting NA and SA during these hours will double their

points for these periods.

Beginner handicaps are offered to RTTYers entering logs in the contest who have not particlpated in previous contests. They will receive an additional 5% of their final score. Additional handicaps offered are 10% of the total final score of the winner of previous RTTY Championships or 8% of the total final score for the winner of one or more preceding RTTY contests. SWLs also may enter and they should use the same scoring rules. A separate results table will be made for these entries.

AWARDS:

Prizes, as usual, are reserved

for the four first-place winners. Consolation prizes will also be

ENTRIES:

Use separate log sheets for each band. Logs must contain date/time in GMT, callsign, RST and QSO number sent/received, country and continent multipliers, points, and final score. The contest disqualification criteria used by the ARRL in its contests apply also to this contest. Failure to observe any rules will result in exclusion of the entry for the final results and any such log will be considered as a check log. Logs compiling er-

rors exceding 10% of the final score will also be excluded from the final standing. Each log received becomes the property of the IATG Radiocommunications and will not be returned. The decision of the organizing committee in any dispute will be final and any subsequent controversy may not be referred to the civil court. Remember that the contest is valid towards the final standing of the 5-Continent World Championship.

In order to qualify, all logs must be received no later than April 30, 1981. Send logs to: Prof. Franco Fanti, Via A. Dallolio n 19, Bologna 40139 Italy.

AWARDS

from page 22

managers of this new service? Meet Laryl Myers N7BMY who is the General Manager. She is relatively new to amateur radio but is already a dedicated brasspounder- when she finds time. She has an extensive background in filing system management. It took Laryl only two weeks to learn the code and theory for her Technician IIcense and then another two weeks after her ticket arrived to upgrade to General. She has definite goals of attaining 60 wpm on CW and indicates she will be an Extra someday soon! Jokingly, Laryl expresses regret that she doesn't expect to be on the phone bands for some time to come.

As for her counterpart, Laryl's assistant manager is Pat Berry KB7JW. Pat was first licensed in 1962 as K7SGX. He is strictly a CW operator who takes pride in working high-speed rag-chews. So far, his longest QSO has been 241/2 hours continuous. but he hopes someday to top that time. Low end of 80 meters, anyone?

How do you use the service? It's all relatively simple. Keep at least two, preferably three, legal sized SASEs on file with the service at all times. Make sure they contain the current amount of first-class postage. Place your callsign in large block letters in the upper left-hand corner and in the middle of the flap on the back of your SASE. When you receive one of your SASEs, send another one to replace it. Don't forget your outgoing QSLs that you owe people. The service needs them to stuff waiting envelopes of the people you've had a QSO with

To send cards into the outgoing bureau, pre-sort them in alphabetical order by call area. Place no more than 20 in each envelope, along with your 25¢ handling fee. Make sure you place proper postage on your envelope as the service cannot accept postage-due material. Address your cards to: US QSL Service, PO Box 814, Mulino OR 97042.

SIX-METER **CROSSBAND AWARD**

Sponsored by the Society for the Preservation and Encouragement of Six Meters, this new Crossband Award is awarded In acknowledgement of attaining two or more DX contacts made via six-to-ten meters crossband.

For those not familiar with crossband operation, this particular procedure becomes necessary for a good many European operators whose countries do not allow six-meter transmission due to commercial broadcasting frequencies being subjected to interference. To satisfy both the government needs as well as the wants and wishes of many European sixmeter enthusiasts, a crossband effort has proven to be extremely effective and ever increasingly popular.

To apply for this award or to obtain more information about this society, write Armin Montavon WB90VC, SPESM Secretary, PO Box 268, S. Elgin IL 60177. The cost of the award is \$1.00 to cover the postage and handling.

For those award seekers interested in specialized communlcations, let's review a couple of video awards being offered for SSTV and ATV respectively.

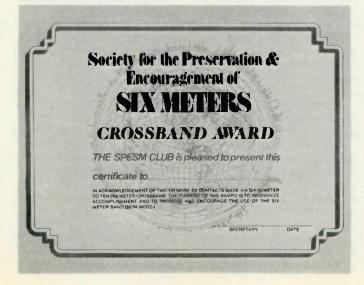
10-METER SSTV NET AWARD


There is a very successful SSTV-Video Net taking place each Saturday at 1800 GMT on 28.680 MHz. An average of 30 stations have been checking in with various interests in SSTV transmissions. To those who make 3 SSTV Net Check-ins, a very special Net Award certificate will be issued. For more details, why not check into the net or write one of the founders of the net? Contact Mike Stone WB0QCD, PO Box H, Lowden IA

ATV MASTER SCANNERS AWARD

Henry Ruh WB9WWM, publisher of ATV Magazine, has written and provided me with details of their Master Scanner Award. The award has various levels of operating achievement: work 5 stations on each of 5 bands, 6 stations on each of 6 bands, 7 stations on each of 7 bands, 8 stations on each of 8 bands, 9 stations on each of 9 bands, and 10 stations on each of 10 bands, or work 25 stations on 10 meters, 10 stations on 6 meters, or 10 stations on any band above 144 MHz.

Only contacts made after August 1, 1978, count toward this award. Submit your verified list of contacts with a \$1.00





award fee to Master Scanner Award, PO Box 1347, Bloomington IN 47402.

WORKED ALL NEW JERSEY AWARD

The original Worked All New Jersey Award certificate is again being offered by the Morris Radio Club to all amateurs having established contact with all 21 New Jersey counties. There are no specific modes or bands required but endorsements will be granted for single band or mode accomplishments.

To apply, have your list of 21 counties verified by at least two amateurs or a radio club secretary. Forward this list along with an award fee of \$2.00 to: Morris Radio Club, PO Box 53, Whippany NJ 07981.

100 CCXX AWARD

To the many (220-MHz) operators who read this column, the 220 NOTES of the metropolltan Chicago area have an awards program designed expressly for you.

An attractive certificate is awarded to amateur radio operators who contact a minimum of 100 separate stations anywhere on the 220-MHz band, through a repeater or simplex.

To apply, prepare your list of contacts in order of date and time (GMT) worked. Have this list verified by at least two amateurs or a radio club secretary. Forward this application along with an award fee of \$1.00 to: 220 NOTES, Greg Pietrucha WB9SNZ, 2216 N. Kildare Avenue, Chicago IL 60639.



THE LITTLE BAY AWARD

This seems to be the month for amateur radio clubs. We hope other organizations will take the hint and submit their own awards as the L'Anse Creuse Amateur Radio Club has done. Here we announce their Little Bay Award.

Applicants need to confirm contact with 10 individual members from the radio club. DX stations require only 3 member contacts. A list of members and actual frequencies they monitor may be obtained by writing Ted Bak WB8ZME, 35751 Dunston, Sterling Heights MI 48077.

Once you have established the required contacts and obtained confirmation, submit your list to Ted along with an award fee of \$1.00 to cover postage and handling.

WORKED ALL VERMONT AWARD

The Central Vermont Amateur Radlo Club wishes to announce that it has once again reactivated the Worked All Vermont Operator Award.

To qualify for this award program, applicants must work 13 of the 14 counties of the state of Vermont. Applicants may utilize any band or mode or any combination thereof, with the exception of repeater operation. There are no time limitations.

To apply, prepare a llst of qualifying contacts and have it verified by at least two amateurs or by a local radio club official. Send this list with an award fee of \$2.00 to: Central Vermont Amateur Radio Club, c/o Grant Taylor, RFD #1, Box 150, Cabot VT 05647.

FCC

from page 32

would be able to make the call lawfully because then two amateur radio stations would be involved. No such convoluted rationale underlies the provisions of § 97.79(d). On its face, § 97.79(d) gives discretion to an amateur operator to allow a non-licensed person (i.e. a third party) to engage in communications using his transmitter, under proper monitoring conditions and supervision by the licensee. We concur with the staff's view that this refers to two-way communications. To say that this would preclude the licensed operator himself, as control operator, from using his own station to make a phonepatch strains credulity and we reject the inference that petitioner draws from its hypothetical situation.

Appealing on an equity basis.petitioner avers that under our

interpretation of the rule, model aircraft enthusiasts who are not yet licensed amateur operators will be deprived of exposure to amateur radio activity because they are not permitted to control the aircraft by operating the amateur radio transmitter. We reject this argument for the reason that the person who truly has an avid interest in amateur radio has a myriad number of opportunities to advance his interest and to acquire proficiency in the art and hobby of amateur radio. In fact, it is quite probable that the model airplane enthusiast's major interest is in model airplanes, not radio.

11. We believe that any need for more channels for control of model aircraft should be met in the Radio Control Radio Service. In this connection, it is noted that AMA has a petition for rulemaking (RM-3248) currently on file with the Commission which asks for such additional frequencies.

12. In summary, we believe that it would be contrary to the public interest to permit a person who is not a licensed amateur radio operator to operate an amateur radio station to control a model aircraft. For all of the foregoing reasons, the interpretation of § 97.79(d) made by

the Commission's staff is hereby affirmed.

Federal Communications Commission. William J. Tricarico, Secretary.

[Fit Dor. 80-37578 Filed 12-2-80 8:45 km]

HAM HELP

I would like to obtain information on connecting an FSK/AFSK unit to use with a Macrotronics M-80 (M-800) ham interface (TRS-80) in conjunction with a Kenwood TS-520. Any type of information is appreciated. All inquiries will be answered!!

James Gonsalves, Sr. 2257 Manhattan Place Santa Clara CA 95051 I need the current address of Omega-T Systems, or a repair facility for the Omega-T antenna noise bridge, Model TE-01. The company is no longer receiving mail at 516 W. Belt Line Rd., Richardson TX. My bridge generates noise but will not null, even into a dummy load.

85 Lakeland Drive Brick Town NJ 08723

W2NSD/1 NEVER SAY DIE

editorial by Wayne Green

from page 8

als to work with, only the organization to make use of them is lacking.

The obvious thing then is to make a trip to Africa, slt down with the leaders of these countries and make them aware of the fantastic resource they have at hand and are not using. Unfortunately, the obvious is not always the best approach... and I guess that holds particularly with the Third World na-

The weakness of the idea lles in the leaders, who are for the most part occupied largely with staying leaders. Just as the first item of business for an elected official in the US is to get started with his reelection campaign, the bulk of the effort for an African leader is in staying alive and in control. It is a fight for most of them and as a result they are far too busy to really consider matters of benefit to their countries.

Remember, if you will, my writing about the fear that most African governments have of personal communications. A leader who is having to fight daily to stay in power is going to have very little interest in the introduction of low-cost, portable personal communications. He'll rightly think that this will be an Invitation for his foes and for terrorists to set up their communications for the purpose of doing him in. This is why the ARRL miniature transistor rigs were so completely rejected. Not that that has been much of a problem, for as far as I know most of these rigs have been either stolen or "mislaid" right here in the US and the whole project a disaster which the ARRL would prefer to cover up.

Visiting hams do not present any perceived danger to these African governments, so our DXpeditions are able to visit and operate from many of these countries. But when it comes to organizing anything in the way of communications for their citizens, that's another matter. The fact is that one is hard put to point to any African nation which appears stable at this time. I've visited a number of them and am getting letters from hams in others, so I'm keeping on top of the situation fairly well. You may be sure that if I see a good opportunity to visit a country with the expectation that I might succeed in getting amateur radio set up, I will be on the next jet.

In the meanwhile, we should be laying the groundwork for this. It is important that some representative of amateur radio reach the heads of the African countries and explain about amateur radio. While little may

be possible right now, the stage can be set for something later on. The time just might come when the leader of a country is well enough established so he will have the luxury of starting some long-range plans to benefit his country. I hope we are there at that time...with our homework done.

THINKING OF WRITING?

While our top priority for articles is on state-of-the-art construction projects, the fact is that virtually every one of you has at least one good article bottled up in you, just waiting to get into print.

What do you enjoy reading about? Well, most other readers are just the same as you...so give some serious thought to having at a typewriter and getting into print.

If you're doing any kind of original designing and construction, be sure that you document every step so that you can help others to enjoy what you've done. Sure, you'll get paid for the article...and you'll hear about it from just about everyone you contact on the air or at clubs. Authors achieve a sort of Instant stardom which is remembered for an amazingly

If you're not into building, perhaps you've done some other things which would be of Interest...a DXpedition...or even some interesting perspective on everyday hamming. When is the last time you read something interesting about traffic handling? About repeaters? DXing? Or even some idea which might help rag chewers . . . and heaven knows rag chewers need help

more than any other group.

Have you been running some Novice classes and thus have some ideas which might help us get more hams? Or has your club come up with a project which might spark others into similar cooperative projects? Perhaps you know a ham who has done an outstanding job of helping others, organizing a net, or other work which would be of interest and inspiration to all of

How do you write? Simple... use a typewriter, double space. leaving generous margins for editing, send in hand-drawn sketches of circuits and the best photos you can manage. 73 pays for all material accepted for publication, unlike other magazines which either do not pay at all...or else may pay upon publication, which can be months later. Many hams, whose names you see often in print, are making their hobby pay very well for them...and in addition are getting the satisfaction of providing pleasure and inspiration for about 150,000 73 Magazine readers.

(Send for "How To Write For 73"-just drop a card to Editorial Offices, 73 Magazine, at the address below.)

As an author, you certainly want to get the top dollar for your work, not just give it away. You also want it to be read by the widest possible readership. This means you should get it to 73 for publication. Our technical staff will look it over and get back to you within several weeks and let you know if it has been accepted (along with a check). Or they may ask for some changes or additions.... or even reject it. You still have three more ham magazine which are hungry for articles, so your chances of not being published at all are remote.

73, which publishes the most articles of all the ham magazines...and which reaches the active and enthusiastic hams ... Is your best bet. Is that boast of publishing the most articles Just smoke or is it fact? You can count 'em yourself. During 1980, 73 Magazine published 290 feature articles. In the same time period, QST, the next largest ham magazine, published 142 articles...less than half as many.

Send your article to Jeff DeTray, 73 Magazine, Peterborough NH 03458.

NEW, MOLDABLE PLASTIC

- Only material that will adhere to poly vinyl or vinyl outer coax jackets
- Forms and seals over odd shaped and difficult fittings.
- Non-contaminating and non-conductive. Wide ambient temperature range (-30°F to +180°F).
- · Stays flexible for years thus insuring moisture proof connections
- · Reuseable allows you to quickly disconnect fittings and reseal them with the same material.
- A must for satellite TV-microwave work wire antenna at solder joints-in the shack Packaged in convenient 1/2" x 60" roll.

2 rolls \$4.00 post paid.

DEALER INQUIRIES WELCOME

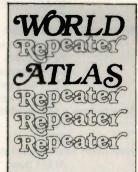
Seals coax fittings from moisture and corrosion

COAX-SEAL®...the new space age material that is quick and simple to apply. Remove backing from approximately 6° of plastic. Wrap outer covering toward fitting. After wrapping, knead to form a smooth surface and force out air. EFFECTIVE - FOOL PROOF -INEXPENSIVE



Universal Electronics, Inc. 1280 Aida Drive, Reynoldsburg, Ohio 43068

MOST **UP-TO-DATE** REPEATER ATLAS **AVAILABLE!**



MAGAZINE :

INCLUDES:

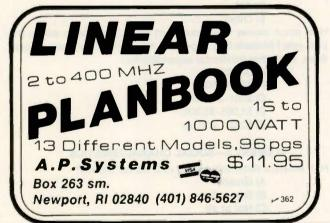
- LISTINGS BY STATE AND COUNTRY
- LISTINGS BY FREQUENCY
- MAPS FOR EACH STATE
- 28 MHZ THROUGH 1296 MHZ
- PERFECT FOR MOBILING


• WORLD REPEATER ATLAS-BK7315-Completely updated, over 230 pages of repeater listings are in-dexed by location and frequency. More than 50 maps pinpoint 2000 repeater locations throughout the USA. Foreign listings include Europe, the Middle East, South America and Africa. \$4.95.

IN STOCK AND READY TO SHIP

*Use the order card in the back of this magazine or itemize your order on a separate piece of paper and mail to: 73 Radio Bookshop *Peterborough NH 03458. Be sure to include check or detailed credit card information. No C.O.D. orders accepted. Add \$1.00 handling charge. Questions regarding your order? Please write to Customer Service at the above address. Please allow 4-6 weeks for delivery.

FOR TOLL FREE ORDERING CALL 1-800-258-5473





DEDHAM, MA 02026



318 N. 16th St. Billings, Montana 59101

617-329-7493

FUN!



John Edwards KI2U 78-56 86th Street Glendale NY 11385

What are hams *really* like? Have you, like many of us, ever pondered this question? What is it that draws people into amateur radio rather than, say, stamp collecting?

This month, we're setting aside the usual crossword, acrostic, matching, and other puzzles, and replacing them with something different. Something, we hope, that will be just as enjoyable as any puzzle to complete. What follows is a poll—a survey—that will tell us something about ourselves, who we are and why we do what we do.

This is not a sclentific survey. For it to be such, we would have to solicit responses from a carefully selected cross section of hams. Instead, what we hope to gather are the random responses of readers of this column. A collection of the gut feelings of amateurs as they answer questions ranging from their personal life-styles to how they view emerging trends in our hobby.

So, please take the time to fill out the responses and mail them back to the address at the top of this column. If you don't want to cut up the magazine, photocopies are fine. You will note that there is no place on the form for your name, address, or call—this is an anonymous survey and we really don't want to know who you are, just what you think! In a few months, we'll be printing and analyzing the responses, and the results should be, to say the least, interesting. Have FUN!

ELEMENT 1—BACKGROUND

1) Sex:

A) Male

B) Female

2) Age:

A) 15 or below

B) 16-21

C) 22-39

D) 40-59

E) 60 and above

3) License class:

A) Novice

B) Technician

C) General

D) Advanced

E) Extra

4) Number of years licensed:

A) 1 year or less

B) 1-5 years

C) 6-10 years D) 11-20 years

E) 21 years and up

5) Do you have a new (post-March '78) call?

A) Yes

B) No

6) How many hours a week do you devote to amateur radio?

A) 0-1 hour

B) 2-5 hours

C) 6-10 hours

D) 11-20 hours

E) 21 or more hours

7) Which HF band do you use most?

A) 80-75 meters

B) 40 meters

C) 20 meters

D) 15 and/or 10 meters

E) Don't operate HF

8) Which VHF-UHF band do you use most?

A) 6 meters

B) 2 meters

C) 220 MHz

D) 420 MHz and/or up

E) Don't operate VHF-UHF

9) Which mode do you use most?

A) SSB

B) CW

C) FM

D) AM

E) Other

10) How much money have you spent on amateur radio within the past year? (Include QSL expenses, magazine subscriptions, club dues, and other incidental expenditures.)

A) 0-\$250

B) \$251-\$500

C) \$501-\$1,000

D) \$1,001-\$2,500

E) \$2,501 and up

ELEMENT 2—SOCIAL CHARACTERISTICS

11) Has amateur radio influenced your career choice?

A) Greatly

B) Somewhat

C) Not at all

RESPONSE FORM

Instructions: Read each question and mark your response by circling the appropriate letter next to the number of the question. Please note that some questions have up to five possible responses, while others have as few as two. Please make only one circle next to each question number or, Ilke the FCC, we will not count the entire question. Attach a separate sheet for any comments you might have.

Eler	nent	1:				9)	Α	В	C	D	E	
1)	Α	В				10)	Α	В	С	D	E	
2)	Α	В	C	D	E	Ele	ment	2:				
3)	Α	В	C	D	E	11)	Α	В	C			
4)	Α	В	С	D	E	12)	Α	В				
5)	Α	В				13)	Α	В				
6)	Α	В	C	D	E	14)	Α	В	C	D	E	
7)	Α	В	C	D	E	15)	Α	В	C	D	E	
8)	Α	В	С	D	Е	16)	Α	В				

		-				_							
17)	Α	В				П	33)	Α	В				
18)	Α	В					34)	Α	В	C	D	E	
19)	Α	В					35)	Α	В				
20)	Α	В					36)	A	В	C	D	E	
21)	Α	В					37)	Α	В	C			
22)	A	В					38)	Α	В				
23)	A	В					39)	Α	В				
24)	A	В	C	D	E		40)	Α	В				
25)	A	В					41)	Α	В				
26)	Α	В					42)	Α	В				
27)	Α	В	C	D	E		43)	Α	В	С			
28)	Α	В					44)	Α	В	С	D	E	
							45)	A	В				
Elen	nent	3:					46)	Α	В	С	D	E	
29)	Α	В					47)	Á	В	С	D	E	
30)	A	В	C	D	ıΕ		48)	Α	В	С	D	E	
31)	Α	В					49)	A	В	C	D	E	
32)	Α	В					50)	Α	В				

12) If a Novice sent you a QSL after a QSO with no return package, **ELEMENT 3—OPERATING HABITS** would you answer it? 29) Do you depend on a Morse code reader or microcomputer code A) Yes display for most of your CW QSOs? B) No A) Yes 13) Do you routinely look up the license class of the person you're B) No talking to in the Callbook? 30) What sort of CW sending devices do you use most? A) Yes A) Straight key B) No B) Regular keyer 14) Do you think amateur radio was better 10 years ago? C) Memory keyer A) Much better D) Keyboard B) Somewhat better E) Never send CW C) The same 31) If required, could you solldly copy CW at the speed at which you D) Somewhat worse were licensed? E) Much worse A) Yes 15) Do you think amateur radio was better 20 years ago? B) No A) Much better 32) Have you ever purposely operated in an amateur subband you B) Somewhat better weren't licensed to use? C) The same A) Yes D) Somewhat worse B) No E) Much worse 33) Do you think the FCC affects amateur radio in a positive manner? 16) Did you ever use a "cheat book" to upgrade your license? A) Yes A) Yes B) No B) No 34) What do you think of the new ham exams? (Answer this even if 17) If someone offered you a million dollars, tax free, on the condiyou have never personally taken one of these new tests.) tion that you give up amateur radio forever, would you? A) Excellent A) Yes B) Good B) No C) Fair 18) Has ham radio ever interfered in your personal relationships? D) Poor (i.e., time with your wife, husband, children, lover, etc.). E) Terrible A) Yes 35) Just for the heck of it, have you ever talked to a friend on the B) No "wrong" sideband? (e.g., LSB on 20 meters.) 19) Have you ever tried to interest a family member in amateur radio? A) Yes A) Yes B) No B) No 36) Do you ever speak to foreign, non-English-speaking hams, 20) Do you think most hams have a sense of humor? In their own language? A) Yes A) Always B) No **B)** Sometimes 21) Do you get upset when you hear hams "kidding around" on the C) I attempt it air? D) Rarely A) Yes E) Never B) No 37) Do you think "gentlemen's agreements" have any value? 22) Have you ever intentionally Jammed a repeater or otherwise pur-A) Always posely interfered with a QSO? **B)** Sometimes A) Yes C) Never B) No 38) Do you feel you are competent to replace the finals in a tube-23) Do you think amateur radlo lowers your neighbor's opinion of you? type rig? A) Yes A) Yes B) No 24) If your closest ham friend beat you in a major contest, how would 39) Do you feel you are competent to replace the finals in a tranyou feel? sistor-type rig? A) He must be a better operator than me A) Yes B) Contesting is just luck B) No C) The contest was set up unfairly 40) Have you ever built an electronic project from a kit? D) It was easy for him to win, he has better equip-A) Yes ment B) No E) He must have cheated 41) Have you ever home-brewed an electronic project from a book 25) Do you make most of your friends through amateur radio? or magazine? A) Yes A) Yes B) No B) No 26) When attending a ham club meeting, flea market, or convention, 42) Have you ever designed your own electronic project? do you wear a callsign badge? A) Yes A) Yes B) No B) No 43) After meeting a ham radio acquaintance in person for the 27) If you answered yes to the above question, what size is your first time, do you usually think: badge? A) He is better looking than you thought A) 1 line B) He is worse looking than you thought C) He is about what you expected B) 2 lines C) 3 lines 44) On the whole, compared to the general public, do you think: D) 4 lines A) Hams are much better looking E) Larger B) Hams are somewhat better looking 28) If your closest friend won a Collins KWM-380 in a contest, would C) Hams are average looking D) Hams are somewhat worse looking you feel jealous? A) Yes E) Hams are much worse looking B) No

45) Have you ever operated a specialized mode? (i.e., RTTY, 48) What do you think of repeaters? slow scan, etc.)

A) Yes

B) No

46) What do you think of contesting?

A) Great

B) Good

C) Okay

D) Don't like It

E) Despise it

47) What do you think of DXing?

A) Great

B) Good

C) Okay

D) Don't-like it

E) Despise it

A) Great

B) Good

C) Okay

D) Don't like them

E) Despise them

49) What do you think of traffic handling?

A) Great

B) Good

C) Okay

D) Don't like it

E) Despise it

50) Do you ever secretly hope that a mild disaster will strike your community just so you could display your amateur radio skills?

B) No

CORRECTIONS

There are two errors in "The Sweet Sounding Probe" (July, 1980, p. 84). First, output capacitor C6 is drawn with its polarity reversed. Second, there should be a connection indicated at the four-way crossover point of pin 8 of the 555, the left-hand lead of R6, the + 12 V line from the regulator, and the line which eventually leads to pin D.

> **Howard Batie W7BBX** 12002 Cheviot Drive Herndon VA 22070

Readers interested in contacting the author of "Super Duper for Field Day" (November, 1980), p. 114, should use my new address and call. I have moved and there is little hope of any correspondence being forward-

> David Hein WB8CEB 3004 Bandolino Lane Plano TX 75075

In "Tracker-The Ultimate OSCAR Finder," January, 1981, pp. 88-95, there are some errors which have caused a bit of aggravation.

The address and telephone number of author WD8DRK. which appear near the start of the program listing on page 92, are incorrect. The correct address is given at the beginning of the article. Bruce's new phone number is (313)-835-0169. The trucking company which has been receiving his calls will appreciate your using the new

Lines 492 and 1830 should be deleted from the program; they are not needed.

Line 452 should be changed to read:

452 SS=CHR\$(162)+CHR\$(166)

The GOTO 7520 command at the end of line 1505 should be changed to GOTO 1520.

In line 1860, the left-hand bracket should actually be an up-arrow, indicating exponentiation.

Line 3190 should be changed and lines 3192 and 3194 added as follows:

3190 IF S=0 THEN S\$="00" 3192 IF S<10 THEN S\$="0"+RIGHT\$(S\$,1) 3194 IF S>=10 THEN S\$=RIGHT\$(S\$,2)

Finally, the PET version of "Tracker" is no longer available from the authors. A version for the Apple II being planned, but it is not yet available.

Jeff DeTray WB8BTH Assistant Publisher/Editor

It should be noted that in my article, "CB to 10-part XXIX: put that Hy-Gain CB board to use" (September, 1980, p. 102), if a 40-channel switch is used, then a jumper must be installed at the points on the board indicated by "J104."

All of my boards had it installed, although I have seen boards without them. I guess Hy-Gain had some units using different switches, or the trunkmounted versions with interface cards that didn't require the iumper.

Many hams have written me about problems getting the trunk-mounted version running. As I cautioned in the article, you also need the mike and Interface board. These parts, as described in my article, connect up to the standard circuit board in

place of the channel switch (and other controls) to create the trunk-mounted version. There are, however, some nonstandard PC cards which can only be made into the fancy Hy-Gain 16 trunk-mount, microprocessorcontrolled rig.

The mike on this rig looks like a calculator, with its keypad and small LED readout. The big difference is that the mike talks to the rig via a serial data line which is decoded by a special IC in the PLL chip location on the board. The main circuit board can be identified easily since it has an 18-pin MM58141N IC in place of the usual 16-pin PLL chip. Because of the serial data connection, the PLL cannot be converted as described in my article unless someone is willing to do a lot of digital design work with the microphone—definitely not worth the effort on a \$10 circuit board.

I have talked to the people at Meshna, and they are willing to ship the convertible standard board (current price \$8 for the board or \$10 for the trunk-mount chassis) to anyone specifying that it is for conversion as in my article. This is a bit of extra work for them as they have to sort through the pile to find a standard unit. People should address requests to John Meshna, Jr., PO Box 62, E. Lynn MA 01904.

> Penn Clower W1BG **459 Lowell Street** Andover MA 01810

HAM HELP

I have an Edgecom 3000A 2m transceiver with several problems but no parts placement dlagram or schematic-to-component (manufacturers' designation) table. Does anyone have same, or know where I can get this unit repaired? I understand that the original manufacturer is no longer in operation.

> Tom Pendarvis WD0EMP 215 Wildbrier Ballwin MO 63011

I recently acquired a National NC-173 general coverage shortwave receiver. I am in need of a manual and schematic. I will gladly pay any duplication cost and mailing costs.

> **Gary Stone** WI S-INC 2 Halifax Road Havelock NC 28532

I need schematic and service info for GE-TPL model FE73JA6 FM 2-way radio. I will pay postage if I can borrow to make a copy. Thanks.

> Tom McLaughlin WB4NEX 13308-D Orange Tree Ln. Tampa FL 33618

I need a schematic diagram and availability Information on a Johnson or B&W electronic T-R

> Robert F. Cann W4GBB 1606 Lochwood Dr. Richmond VA 23233

I need a serviceable 833A tube; please advise condition and my cost including transportation.

> Edward Dobbelaere W7LEI 4164 Long Lake Road, SE Port Orchard WA 98366

NEW PRODUCTS

from page 36

available, over-the-counter, from electronic and personal computer component stores throughout the United States and Canada. Highlighted are microcomputer interface boards, Vector PlugbordsTM, motherboards, cases, tools, wiring terminals, and kits. A complete price list is included. Vector Electronic Company, Inc., 12460 Gladstone Avenue, Sylmar CA 91342; (213)-365-9661. Reader Service num-

FIVE-MODE KEYBOARD

A five-mode sending terminal introduced by Curtis Electro Devices offers keyboard origination of Morse, ASCII, and Baudot codes in addition to being a paddle keyer, code practice generator, and contest memory unit. Called the KB-4900, this unit blends the power of a microprocessor with the ease of analog controls and

Features Include a 256-key sending buffer and a 256-key soft-sectored message memory with up to four callups. The twokey lockout and fully debounced keyboard offers all domestic, European, and many commercial prosigns for CW, all Baudot characters, and upper- and lowercase ASCII communication characters. Automatic line length control, word wraparound, hold, and backspace

are included. All LTRS and FIGS shifts are automatic in the Baudot mode.

Analog controls (pots) are provided for speed, weight, pitch, and volume, and meters display Morse speed and buffer status. Output Is via mercury relays for the keyline and PTT (or KOS) line. RTTY output is a loop

The message memories include three fixed preambles (CQ, CQ TEST, ID and QRZ) plus up to four programmable memories. An automatic serial number can be inserted in any memory or the buffer for contests. An optional real-time clock inserts 24-hour time in the buffer of

The code-practice mode generates either true random (no answers) or pseudo-random five-letter Morse groups in eight lists (with answers). Character spacing can be expanded for easier learning. Powered by either ac or +12 V dc, the KB-4900 measures 12" x 1/2" x 41/2" and weighs 5 lbs.

For detailed specifications, write Curtis Electro Devices, Inc., Box 4090, Mountain View CA 94040; (415)-494-7223. Reader Service number 476.

HYBRID IC USES TOUCH-TONE® PHONE FOR DATA INPUT

The Teltone M-927 accepts all 16 dual-tone multi-frequency (DTMF or touch-tone) digits,

plus rotary dial pulses, from a telephone, radio, or other source. Logic output drives transistor, low-power Schottky TTL. MOS, or CMOS devices. When coupled with a CMOS driver, the M-927 can operate a digital display.

DTMF signals can be transmitted anywhere in the world over the switched telephone network because DTMF digit frequencles fall in the voice band. Access to data entry and control devices is literally universal. The Teltone M-927 is an easy and reliable way to interface telephones to data processing, control, and monitoring equipment, and to consumer-oriented financial service systems. Pinselectable logic outputs include: binary, 2 of 8 (2 of 7), 1 of 12, or blank. Strobe, three convenient clock frequencies, signal presence, and DTMF/dial pulse mode indications are provided.

The 40-pin DIP hybrid contains a proprietary Teltone LSI device, dial-tone filters, bandsplit filters, and clock circuits. It requires only a 3.579-MHz color burst crystal and a single 12 V dc source to become a complete decoder circuit. Teltone Corporation, 10801-120th Avenue N.E., Kirkland WA 98033; (206)-827-9626. Reader Service num-

HIGH PERFORMANCE **TOWER GUYS**

Philadelphia Resins Corporation announces a new line of PHILLYSTRAN® high performance tower guys which shows significant Improvement in performance over previous offerings, particularly in the area of low stretch.

PHILLYSTRAN® has been used successfully by over 400 commercial broadcast stations since its introduction in 1973. In these applications, PHILLY-STRAN® was chosen over competitive materials such as wire strand and GRP rod primarily because of its combination of light weight, high strength, good dielectric properties, and ease of installation. Recently a survey conducted among tower manufacturers, riggers, and station engineers showed that minimizing tower deflection is the most important concern in selecting guys. With this in mind, Philadelphia Resins Corporation initiated a program to improve the performance of its tower guys. The result is an entirely new family of cables called PHILLYSTRAN® HPTG which is specifically designed to be used for supporting large towers.

The major improvement found in PHILLYSTRAN® HPTG is its much lower elongation, not exceeding 0.3% at usual working loads and less than 1% at tensile loads up to 50% of the minimum break strength. This low elongation together with negligible creep will decrease tower deflection and also makes possible a simple tensioning procedure when Installing the guys. In addition to favorable stretch characteristics, PHILLY-STRAN® HPTG shows enhancement in other areas. Diameter for diameter, it is stronger than extra-high-strength galvanized steel strand and also enjoys a three- to fourfold advantage in weight per foot.

For further information, contact Philadelphia Resins Corporation, 20 Commerce Drive. Montgomeryville PA 18936; (215)-855-8450. Reader Service number 481.

MOLDABLE PLASTIC COAX-SEAL

COAX-SEAL is a pliable, plastic material which is wound over coax fittings of any size or shape and then hand-molded to provide a long-lasting, flexible, waterproof and dustproof seal. This new material stays flexible at temperatures from - 25° F to 350° F.

COAX-SEAL maintains its sealing qualities regardless of movement of the coax and adheres to polyvinyl or vinyl coax jackets. The material allows the quick decoupling of a coax fitting and also the resealing of the fitting using the same material. Application is by hand-roll off approximately 6" of COAX-SEAL, remove backing paper, wrap starting at outer covering, and work towards fitting, allowing a one-half overlap as you go. After the wrap is completed, gently knead to form a smooth surface and to force out

COAX-SEAL comes in rolls 60" long, 1/8" thick, and 1/2" wide. 50-foot industrial rolls also are available. Universal Electronics, Inc., 1280 Aida Drive, Reynoldsburg OH 43068; (614)-866-4605. Reader Service number 479.



Five-mode keyboard from Curtis Electro Devices.

WE BACK EVERYTHING WE SELL WITH OUR PERSONAL GUARANTEI PRICES F.O.B. HOUSTON

PRICES SUBJECT TO CHANGE WITHOUT NOTICE

ITEMS SUBJECT TO PRIOR SALE

Electronics Supply



ENTERPRISES TR-2400

AR

ORDER YOUR **KWM 380 NOW!**

OLD PRICE & FREE GOODS



synthesized hf

transceiving system


continuous coverage

TERY ELIMINATOR FOR MOBILES/REQUIRES MINOR

continuous coverage reception no gaps no range crystals required

Amateur Band transmission, including Meters capability for MARS, Embassy.

Government, and future band expansions of



PASS BAND TUNING R. I. T.

INDEPENDENT RECEIVE SELECTIVITY WILL HANDLE WARC BAND **EXPANSIONS**

CALL FOR QUOTE

®KENWOOD PACK AGE



You simply can't buy better reliability, performance and reputation than the 520 series from Kenwood, and the TS520 SE is no exception. This is a just plain good radio at a tremendous savings, when you consider the free CW filter (CW 520) and microphone (MC-50) too. 629.95

TS 520 SE MC-50 MIC YK-88 CW FILTER TOTAL

our gift 629.95

HARD TO FIND SURPLUS

Santec HT 1200 Suggested List 379.95 Call for Quote

MEMORY



TS-830S CALL FOR QUOTE.

So

NEW! CONTEST KEYER CK1 - 129.95

Brings you the Breakthrough!

BEI DENIO


RG8/u Dbi Shleid	Part		do	db	• •
The street	Number	MHU	100 PL	100 m	Daniel Control
	9888	160	17	1.9	8448
317	56c/11.	180	1.8	5.9	24e/ft.
		200 100	26	10 8	
AG8/u		400	1.0	.25	Band
Foam 81VF					No of Cond 8
F.W	8214	90	10	1, 10	AWG un mms
		200	10	8.3	6 22 (7 - 30)
522 =V	32¢/ft.	100	11	10.8	2 18 (16 - 30) (1 19)
		APU	1.6	12.5	
AG8/u					
Regular 66VF					9405
2.3	8237	101	20	6.6	
		400	10	15.4	38¢/ft.
	28¢/ft.	900	7.8	25.6	12.
					3.
RG 213					No of Cond 8
Non-contamination	ig.	100	2.0		AWG (in mitt)
1001	8267	200	30	9.5	2 16 (26 - 30)
		400	4.7	15.4	6 18 (16 - 30), (1 17)
	36¢/ft.	900	7.8	25 6	

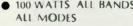
BELDEN MINI RG-8 19¢ FOOT =

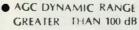
LARGE BOOKSTORE - WHAT DO YOU NEED?

ALL BAND COVERAGE 160 THROUGH 10 INCLUDING WARC 9 BANDS FULLY OPERATING

ASTRO 103 Professional Grade HF SSB Transceiver







SELECTIVITY 16 POLE CRYSTAL FILTER 2.7 kHz at - 6dB: 3.78 kHz at - 100 dB

\$1395.00 SUGGESTED LIST CALL FOR QUOTE

ET CETERA

Astro 150 A	779.00
Robot 800	749.00
Mirage B23 1 watt-30 Watt amp	89.95
DSI 5600A w/Ant/Ac	185.00
Cushcraft A3 Tribander	169.00
Bird 43, Slugs	Stock
CDf Ham-4 Rotor	169.00
Ham-X	239.00
FDK Palm 2 Handie with BP/AC	149.00
Cetron, GE 572 B	34.00
GF 6146B	9.95
Fits Kenwood Yaesu	
Kenwood Service Manuals	
Stock .	10.00 ea.
Telrex TB5EM	425.00
Belden #14 8000 Stranded	
Antenna Wire	10g H
Lunar 2M4-40P	109.00
Adel Nibbling Tool	8.95
Janel QSA5	41.95
Rohn Tower 201	off dealer
25G, 45G Sections	
Alliance HD73 Rotor	109.95
Amphenol Silverplate PL 259	1.00
ICOM 255A 2M Synthesized	339.00
w/TT Mike	
ICOM 260A 2M SSB/FM/CW	449.00
Kenwood IS1805/DFC SSB	. Call
New-Icom IC720 w/AC/mike	Call
Bearcat 220 - \$299.00	300-399.00
Manual Expowritors	\$15
Guarenteed to Work	
Mallory 2.5A 1000 PIV	
Lpoxy Diode	19¢ (ca.
Antique Lubes	Call
2 Guaranteed Service Techs on	
COLLINS KWM-2/KWM-380/5-11	NE CALL

713-658-0268

CALL FOR QUOTES

1508 McKINNEY **HOUSTON, TEXAS 77010**



P 0 Rox 4430M Santa Clara, CA 95054

Will calls: 2322 Walsh Ave. (408) 988-1640 TWX 910-338-2139

Same day shipment. First line parts only. Factory tested. Guaranteed money back. Quality IC's and other compo-INTEGRATED CIRCUITS nents at factory prices.

***					_			.,,			
7400TTL		LM3206 5	1.35	CD4026	2,50	2114L 450ms	4 00	CONNECTORS		KEYBOARDS	
7400N	.19	LM320K-12	1.35	CD4027	.66	4116 200ns	5 50	30 pm edge	2 50	56 key ASCII seyboard kit	\$67.5
7402N 7404N	.20	LM320K-15 LM320T-5	1 35	CD 4028 CD 4029	85 1 35	@4116 200ns MM5262	35 00	44 pin edge 86 pin edge	2 75	Fully assembled 53 key ASCII keyboard tel	77 5 60 0
7404N 7409N	27	LM3201-5	1 25	CD4029	45	MM5280	3.00	100 pin edge	4 50	Fully assembled	70.0
7410N	25	LM320T-12	1 25	CD 4035	1 00	MM5320	9 95	100 pin edge WW		Fully assembled Enclosure Plastic	14.9
74148	.70	LM320T 15	1.25	CD4040	1 35	MM5330	5.94			Metal Enclosure	29 9
7420N	.39	LM323K 5	5.95	CD4042 CD4043	.85	PD411D-3 PD411D-4	4 00	Solder Tim Law P	refite	LEOS	
7422N 7430N	25	LM339N	1 00	CD4043	85	P5101L	8.95	PIN 1 UP PIN	SUP	Red T018	1
7-442 N	58	1 M340K 5	1 35	CD4046	1 67	4200A	9 95	8 15 22	30	Green, Vellow T016	.2
7445N	82	LM340K-II	1 35	CD4049	.45	82S25	2 90	14 14 24	35	Jumba Red	2
7447N	63	LM340K-12	1 35 -	CD 4050	1.13	91L02A	1 50	16 16 28 18 27 36	42	Green, Grange Yellow Jumbs	0 2
7448N 7450N	25	LM340K-15 LM340K-24	1 35	CD4051 CD4056	1.42	HD0165-5 MM57100	6 95	20 29 40	57	Ctiplite LED Mounting Clips (specify red, amber green, yell	0:312
7474M	35	LM340T-5	1.25	CD4066	.71	GIAV38500-1	9 95	2 level 1 f pin uro. 2			
7475N	.49	LM340T-8	1 25	CD4068	.40	MCM66751A	9 95			CONTINENTAL SPECIALTIES	in 1100
7485%	.88	LM340T-12	1 25	CD 4069	40 50	9368	3 50	WIRE WRAP LEV	tt 3	Complete line of breadboard to	rst equip
7489N 7490N	1.70	LM340T-15 LM340T-18	1.25	CD4070 CD4071	45	410D 416	10 00	14 .32 24	86	MAX-100 8 digit Freq. Cir.	214904
7492N	43	LM340T-24	1 25	CD4072	45	410	10 00	16 33 28	1.00	OR WIRE WRAP TOOLS in at	lock
7493N	43	LM350	5.50	CD4073	.45	CLOCKS		18 57 40	1 23	Portable Multimeter	\$18.0
7495N	69	LM377	2 95	CD4075	45	MM5311	5.50	CRYSTALS		Complete line of AP Products	IN STOCE
74100N	1 35	LM379	5 00	CD4076	1.45	MM5312	3 90	1 MHz	4.50		
74107N 74121M	35	LM380N LM381	1.60	CD4078 CD4081	35	MM5314	3 90	2 MHz	4.50	SPECIAL PRODUCTS	
74123N	59	M382	1.60	CD4082	35	MM5369 MM5841	14 45	4 MHz 5 MHz	4.25	SPECIAL PHUDGETS	
74125N	.45	LM709H	59	CD4116	47	MM5865	7.95	10 MHz	4.25	MM5865 Stopwatch Time	er.
74145N	.77	LM723H/N	50	CD4490	5 50	CT7010	8 95	16 MHz	3 90	with 10 pg spec	9 (
74150N 74151N	1 20	LM733N LM741CH	.85	CD4507 CD4508	2.85	CT7015	8 95	20 MHz	3.90	PC board	7.5
74151N 74154N	1 25	LM741CH	35 38	CD4510	1.00	MM5375AQ/N MM5375AG/N		32 MHz	3 90	Switches Morn Pushbut	ton .
7.4157N	69	LMZ47H/N	.75	CD4511	.94	7205	16 50	32768 Hz 1 8432 MHz	4 00 4 50	3 pos sade	- 2
74961N	87	LM748N	50	CD4515	2.52	7207	7 50	3 5795 MHz	1 20	Enceder HD0165-5	6.9
7416291	85	LM1303N	1.75	CD4516 CD4518	1.10	7208	15 95	2 0100 MHz	1 95	Paretronics 100A Logic	
74163N 74174N	87 96	LM1304 LM1305	1 10	CD4518	1.02	7209	4 95	2 097152 MHz	4 50	Analyzer	\$475 0
741750	85	LM1305	2 00	CD4527	1.51	DS0026CN DS0056CN	3 75	2 4576 MHz 3 2768 MHz	4 50	Model 10 Trigger Expander full	\$229 0
74190%	1 15	LM1310	1 95	CD4528	1.60	MM53104	2 50	5 0688 MHz	4 50	Model 150 Bus	95.53.0
74192N	87	LM1458	55	CD4553	3 50	MICROPROCE		5 185 MHz	4.50	Grabber Kill	\$369 0
74193N	85	LM1812	7 50	CD4566 CD4583	2.45	650Z	10 95	5 7143 MHz	4,50	Cleck Enjender Kil	\$23.0
74221N 74298N	1 25	LM1889 LM2111	3 00 1 75	CD 4585	1.10	6504	9 95	6 5536 MHz	4 50	2.5 MH2 Frequency	24 341
74365N	75	1 M2902	2 25	CD40192	3.00	6522	9 95	14 31818 MHz 18 432 MHz	4 25	County Kil	\$37.5
74366N	75	LM3900N	.60	74C00	.35	6800	6 95	22 1184 MHz	4 50	30 WHz Fragmency	
7436791	75	LM3905	1.75	74004	40	6802 6820	11 95			Counter Kill	\$4T.7
741 500 TTL		LM3909N MC1458V	95 55	74010 74014	.89	6850	5.95	REYBOARD ENCO AV5-2376	\$12 50		
74LS00N	29	NE 550N	1.35	74C20	35	BOBGA	5 95	AV5-3600	17 95	TRANSFORMERS	
74LS02N	29	NE 555V	39	74030	35	8085	12 95 75 00	AV5-9100	10.50	6V 300 ma	3.2
74(S04N	35 25	NE 556A	85	74C48	1.95	280 280	9 95	AV5-9200	16 50	12 Volt 300 ma transform	mer 1 2
74LS05N 74LS08N	35	NE 565A NE 566V	1.50	74C74 74C76	1.25	780A	11 95	74C922 74C923	5 50	12 8V CT 600 ma	3 3
74L SUBN	35	NE 567V	1.50	7-4090	1 25	8212	2 90	HD0165.5	6.95	12V 250 ma wall plug	3 3 3
74L 513N	55	NE 5708	4 75	74093	1 25	8214	3 95	AV5-9400	10 50	12V CT 250 ma wall plug 24V CT 100 ma	3 5
7aLS14N	1.00	78L05	.60	74C154	3 50	8216 8224	2 90	D Connectors RS	222	10V 1 2 amp wall plug	4.8
74LS20N	35	78L08 78M05	60	74C160 74C175	2.75	8228	4 95	D825P	3.62	12V 5 amp	12 9
74LS22W 74LS28W	35	75108	1 75	74C192	1.65	8251	6.95	08255	5.20	12V 500 ma wan plug	4.3
74LS30N	35	75491CN	.50	74C221	1.90	8253	15 00	Cover	1 67	12V 1 amp wall plug 18/15 VAC 8/16 VA wall p	6 Splug 9 7
74LS33N	60	75492CN	55	740905	6 00	8255 8257	5 75	DE9S DA15P	1 95	10 13 the 0 10 th 00"	prog
741 S 38N 741 S 74N	50 85	75494CN	,89	74C906 74C914	1,95	8257	14 95	DA15S	3.10		
74LS74N 74LS75N	65			740914	5,00	1802CP plas	13 95	Complete Set	9 50	DISPLAY LEDS	230 0 0
74L 590N	60	A to D COR	VERTER	74C923	5.50	1802DP plas	17 95			MANS CA :	270 2 9 125]
74L S93N	75	80388	4 50	740925	7.50	1861P CDP1802CD	9 50 28 95	Hickon 3 Vr Digit L	69.95	MANTZ-74 CA/CA	300 1 0
74LS95N	1 00	8700CJ	13 95	74C926	6.95	CDP1802D	35 00	Sloomatch Kit	76.95	DL704 CC	300 1 2
74LS107N 74LS112N	45	8701CN 8750Cd	22 00	740927	6.95	CDP1816P	7 95	Auto Cleck Kill	17.95		300 1 0
74LS113N	45	10130	9.95	INTERFACE				Digital Cleck Kir	14.95		500 T S
74LS132N	89	9400CJV/F	7.40	8095	65	WART PIFO					357
74L5136N	50	ICL7103	9.50	8096	65	AY5-1013 AY5-1014	5,50 7 50	(less PROMS)			500 1 3
7-4LS151N	90	ICL T107	14 25	8097	65	3341	6 95	Motherheard	\$39 00		500 1
74LS155N 74LS157N	1 10	CMOS		8709	.65 1 25	33-1	0 00	Extensor Soard	\$15 00		800 2
74LS182N	1.10	CD 4000	.25	8710	4.50	PROM				3 digit Bubble 10 digit display	1.3
74LS163M	1,10	CD4801	33	8713	3 00	1702A	4 95	RESISTORS % wi		7529 Clairee photocells	
74LS174%	1.25	CD4002	1.10	8120	5 50	2708	7.30	25 per type 0	25	TIL311 Her	9.5
74LS190N 74LS221%	1 25	CD4006 CD4007	.35	8T23 8T24	3.50	2716 5 Volt	13 50	100 per type 0	15		30 1 1
74L5258N	1 00	CD 4008	1 20	8T25	3 20	8/2716 5 Yor	89 00	1000 per type 0	12		40 1 2
74L 5367N	.75	CD 4009	,45	8126	1.69	2732	55 00	350 piece page	27		40 1 2
		CD4010	.45	8T28	2 75	2758	19 50	5 per type 6		MAN4740 CC	
LINEAR	90	CD4011 CD4012	35 28	8797	1 69	8741A 8748	55 00 55 00	by watt 5% per ty	pe _05	MAN6640 CC	56 2 9
CA3045	1.10	CD4012	47	0196	1 09	8748 8	55 00			MAN6710 EA	
CA3081	1.80	CD4014	1,25			8755A	55 00	Televideo Termi	tas	MAN6740 CC	60 1.3
CA3082	1,90	CD4015	1.00	MOS/MEMO			2 95	Model 912	\$845 00		
CA3089	3 40	CD4016	55	2101-1	2 85	N82S123	6 50	Model 920	9242 00	MA1002A. G. E	B.1
LM301AWA	H 35	CD 4017 CD 4018	1 05	2102AL-4	1.45	N825126 N825129	8 50	President des		MA101ZA 107P3 transformer	0.1
LM305H LM307N	35	CD 4019	.45	2102AN 21	1,65	N825131	8.50	Time Sent Experim-	40.01Z	MA1032A Transformer	2.3
LM308N	1.00	CD4020	1.02	2104A-4	4.95	N875136	8.74		210.00	-MINISH IIBHS-0/Me/	2.4
LM309K	1.25	CD4021	1 35	21078-4		N825137	8 75				
LM311H/N	.90	CD 4022	1,10	2111-1	3 75	DM8577	2 90	BSR	Control	ter \$39.95	

PROM Eraser

assembled, 25 PROM capacity \$37.50 (with timer \$69.50), 6 PROM capacity OSHA/ UL version \$69.50 (with timer \$94.50)

1 65 CD4023 26 2112-2 3 95 3 75 CD4024 75 2114 3 75 1 50 CD4025 28 21141 300ms 4 25

Z80 Microcomputer

16 bit I/O, 2 MHz clock, 2K RAM, ROM Bread-board space. Excellent for control. Bare Board \$28.50. Full Kit \$99.00, Monitor \$20.00. Power Supply Kit \$35.00. Tiny Basic \$30.00

S-100 Computer Boards

8K Static Godbout Econo IIA Kit 16K Static Godbout Econo XIV Kit 149 00 269.00 24K Static Godbout Econo XX-24 Kit 414.00 32K Static Godbout Econo XX-32 Kit 537.00 16K Dynamic RAM Kit 289 00 Dynamic RAM Kit 64K Dynamic RAM Kit 399.00 \$139.00

80 IC Update Master Manual \$39.00 Comp. IC data selector, 2700 pg. master reference guide. Over 51,000 cross references. Free update service through 1980. Domestic postage \$3.50.

Modem Kit \$60.00

State of the art, orig., answer. No tuning necessary. 103 compatible 300 baud. Inexpensive acoustic coupler plans included. Bd. only \$17.00.

LRC 7000+Printer \$389.00

40/20 column dot matrix impact, std. paper. Interface all personal computers.

64/40/32/20 version \$405.00. Optional cables

LRC 7000 printer Interface cable for Super Elf

NICad Battery Fixer/Charger Kit

Opens shorted cells that won't hold a charge and then charges them up, all in one kit w/full parts and instructions.

Rockwell AIM 65 Computer

6502 based single board with full ASCII keyboard and 20 column thermal printer. 20 char. alphanumeric display, ROM monitor, fully expandable. \$375.00. 4K version \$450.00. 4K Assembler \$85.00, 8K Basic Interpreter \$100.00.

393.UU, ON DASIC INterpreter \$100.UU. Special small power supply for AIM65 assem. in frame \$54.00. Complete AIM65 in thin briefcase with power supply \$495.00. Molded plastic enclosure to fit both AIM65 and power supply \$47.50. Special Package Price: 4K AIM, 8K Basic, power supply.

power supply, cabinet \$599.00
AIM65/KIM/VIM/Super Elf 44 pin expansion board; 3 female and 1 male bus. Board plus 3 connectors \$22.95

60 Hz Crystal Time Base Kit \$4.40 Converts digital clocks from AC line frequency to crystal time base. Outstanding accuracy.

Video Modulator Kit Convert TV set into a high quality monitor w/o affecting usage. Comp. kit w/full instruc.

Multi-volt Computer Power Supply 8v 5 amp, ±18v .5 amp, 5v 1.5 amp, -5v .5 amp, 12v .5 amp, -12v option. ±5v, ±12v are regulated. Basic Kit \$29.95. Kit with chassis and all hardware \$43.95. Add \$4.00 shipping of hardware \$14.00. Woodgrain case \$10.00. \$1.50 shipping.



RCA Cosmac 1802 Super Elf Computer \$106.95

Compare features before you decide to buy any other computer. There is no other computer on the market today that has all the desirable bene fits of the Super Elf for so little money. The Super Elf is a small single board computer that does many big things. It is an excellent computer for ng and for learning programming with its machine language and yet it is easily expanded with additional memory, Full Basic, ASCII Keyboards, video character generation, etc.

Before you buy another small computer, see if it includes the following features: ROM monitor; State and Mode displays; Single step; Optional address displays; Power Supply, Audio Amplifier and Speaker: Fully socketed for all IC's: Real cost of in warranty repairs; Full documentation

The Super Elf includes a ROM monitor fo gram loading, editing and execution with SINGLE STEP for program debugging which is not included in others at the same price. With SINGLE STEP you can see the microprocessor chip operating with the unique Quest address and data bus displays before, during and after executing in-structions. Also, CPU mode and instruction cycle are decoded and displayed on 8 LED indicators.

An RCA 1861 video graphics chip allows you to connect to your own TV with an inexpensive video modulator to do graphics and games. There is a speaker system included for writing your own music or using many music programs already written. The speaker amplifier may also be used to drive relays for control purposes.

A 24 key HEX keyboard includes 16 HEX keys

Super Expansion Board with Cassette Interface \$89.95

This is truly an astounding value! This board has been designed to allow you to decide how you want it optioned. The Super Expansion Board comes with 4K of low power RAM fully address-able anywhere in 64K with built-in memory protect and a cassette interface. Provisions have been made for all other options on the same hoard and it fits neatly into the hardwood cabinet alongside the Super Eff. The board includes siots for up to 6K of EPROM (2708, 2758, 2716 or Ti 2716) and is fully socketed. EPROM can be used for the monitor and Tiny Basic or other purposes.

A IK Super ROM Monitor \$19.95 is available as an on board option in 2708 EPROM which has been preprogrammed with a program loader/ editor and error checking multi file cassette read/write software, (relocatable cassette file) another exclusive from Quest. It includes register save and readout, block move canability and video graphics driver with blinking cursor. Break

Quest Super Basic V5.0

A new enhanced version of Super Basic now available. Quest was the first company worldwide to ship a full size Basic for 1802

Systems. A complete function Super Basic by Ron Cenker including floating point capability with existing enables again. with scientific notation (number range ± .172**), 32 bit integer ± 2 billion; multi dim arrays, string manipulation; cassette I/O; save and load, basic, data and ma-

Gremlin Color Video Kit \$69.95

32 x 16 alpha/numerics and graphics; up to 8 colors with 6847 chip; 1K RAM at E000. Plugs into Super Elf 44 pin bus. No high res. graphics. On board RF Modulator Kit \$4.95

1802 16K Dynamic RAM Kit \$149.00 Expandable to 32K. Hidden refresh w/clocks up to MHz w/no walt states, Addl. 16K RAM \$63.00 Super Elf 44 pin expansion board; 3 female and 1

male bus. Board plus 3 connectors \$22.95 Tiny Basic Extended on Cassette \$15.00 (added commands include Stringy, Array, Cassette I/O etc.)

\$ 9.95 S-100 4-Slot Expansion Super Monitor VI.I Source Listing \$15.00 plus load, reset, run, wait, input, memory pro-tect, monitor select and single step. Large, on board displays provide output and optional high and low address. There is a 44 pin standard connector slot for PC cards and a 50 pln connector slot for the Quest Super Expansion Board Power supply and sockets for all IC's are in-cluded in the price plus a detailed 127 pg. instruction manual which now includes over 40 pgs. of software Info. including a series of lessons to help get you started and a music program and graphics target game. Many schools and univer-

Remember, other computers only ofter Super Eff Remember, other computers only ofter Super Elf teatures at additional cost or not at all. Compare before you buy. Super Elf Kit \$106.95, High address option \$8.95, Low address option \$9.95, Custom Cabinet with drilled and labelled plexiglass front panel \$24.95. All metal Expansion Cabinet, painted and silk screened, with room for 5 5-100 boards and power supply \$57,00, NiCad Battery Memory Saver Kit \$6.95. All kits and options also completely assembled and tested.

sities are using the Super Elf as a course of study. OEM's use it for training and R&D.

Questdata, a software publication for 1802 computer users is available by subscription for \$12.00 per 12 issues. Single issues \$1.50. issues 1-12 bound \$16.50.

Tiny Basic Cassette \$10.00, on ROM \$38.00, original Elf kit board \$14.95. 1802 software; Moews Video Graphics \$3.50. Games and Music \$3.00, Chip 8 Interpreter \$5.50.

points can be used with the register save feature to isolate program bugs quickly, then follow with single step. If you have the Super Expansion Board and Super Monitor the monitor is up and running at the push of a button.

Other on board options include Parallel Input and Output Ports with full handshake. They allow easy connection of an ASCII keyboard to the input port. RS 232 and 20 ma Current Loop for teletype or other device are on board and if you need more memory there are two S-100 slots for static RAM or video boards. Also a 1K Super Monitor version 2 with video driver for full capability display with Tiny Basic and a video interface board. Parallel I/O Ports \$9.85, RS 232 \$4.50, TTY 20 ma I/F \$1.95, S-100 \$4.50. A 50 pln connector set with ribbon cable is available at \$15.25 for easy connection between the Super Elf and the Super Expansion Board.

Power Supply Kil for the complete system (see Multi-volt Power Supply).

chine language programs; and over 75 state-ments, functions and operations.

New Improved faster version including re-number and essentially unlimited variables. Also, an exclusive user expandable command library. Senal and Parallel I/O included.

Super Basic on Cassette \$55.00.

Elf II Adapter Kit \$24.95

Plugs into Elf II providing Super Elf 44 and 50 pln plus S-100 bus expansion. (With Super Expansion). High and low address displays, state and mode LED's optional \$18.00.

Super Color S-100 Video Kit \$129.95

Expandable to 256 x 192 high resolution color graphics, 6847 with all display modes computer controlled. Memory mapped. 1K RAM expandable to 6K. S-100 bus 1802, 8080, 8085, Z80 etc. Editor Assembler \$25.00

(Requires minimum of 4K for E/A plus user

1802 Tiny Basic Source listing Super Monitor V2.0/2.1 Source Listing \$20.00

FREE: Send for your copy of our NEW 1980 QUEST CATALOG, include 48¢ stamp.

TERMS: \$5.00 min, order U.S. Funds. Calif residents add 6% tax. \$10.00 min, BankAmericard and Master Charge accepted. \$1.00 insurance optional. Postage: Add 5%. C.D.D. \$10.00 min. order.



Toll Free Number 800-528-0180 (For orders only)

1900 MHz to 2500 MHz DOWN CONVERTER This receiver is tunable a range of 1900 to 2500 mc and is intended for amateur radio use. The local oscillator is voltage controlled (i.e) making the i-f ra	nge approximately 54
to 88 mc (Channels 2 to 7). PC BOARD WITH DATA	\$19.99
PC BOARD WITH CHIP CAPACITORS 13	*****
PC BOARD WITH ALL PARTS FOR ASSEMBLY	\$69.99
PC BOARD WITH ALL PARTS FOR ASSEMBLY PLUS 2N6603	\$89.00
PC BOARD ASSEMBLED AND TESTED	
PC BOARD WITH ALL PARTS FOR ASSEMBLY, POWER SUPPLY AND ANTENNA	
POWER SUPPLY ASSEMBLED AND TESTED	
VAGIANTENNA 4'I ONG APPROY 20 TO 23 dB GAIN	\$49.99
YAGI ANTENNA 4 WITH TYPE (N, BNC, SMA Connector)	\$64.99
2 FOOT DISH WITH FEED AND MOUNT	\$59.99
2300 MHz DOWN CONVERTER	
Includes converter mounted in antenna, power supply. Plus 90 DAY WARRANTY	\$259.99
OPTION #1 MRF902 in front end. (7 dB noise figure)	\$299.99
OPTION #2 2N6603 in front end. (5 dB noise figure)	\$359.99
2300 MHz DOWN CONVERTER ONLY	
10 dB Noise Figure 23 dB gain in box with N conn. Input F conn. Output	\$149.99
7 dB Noise Figure 23 dB gain in box with N conn. Input F conn. Output	\$169.99
5 dB Noise Figure 23 dB gain in box with SMA conn. Input F conn. Output	\$189.99
DATA IS INCLUDED WITH KITS OR MAY BE PURCHASED SEPARATELY	

Shipping and Handling Cost:

Receiver Kits and \$1.50. Power Supply add \$2.00, Antenna add \$5.00, Option 1/2 add \$3.00. For complete system add \$7.50

HOWARD/COLEMAN TVRO CIRCUIT BOARDS

DUAL CONVERSION BOARD

\$25.00 This board provides conversion from the 3.7-4.2 band first to 900 MHz where gain and bandpass filtering are provided and, second, to 70 MHz. The board contains both local oscillators, one fixed and the other variable, and the second mixer. Construction is greatly simplified by the use of Hybrid IC amplifiers for the gain stages. Bare boards cost \$25 and it is estimated that parts for construction will cost \$270. (Note: The two Avantek VTO's account for \$225 of this cost.)

47 pF CHIP CAPACITORS

For use with dual conversion board. Consists of 6-47 pF

70 MHz IF BOARD This circuit provides about 43 dB gain with 50 ohm input and output impedance. It is designed to drive the HOWARD/COLEMAN TVRO Demodulator. The on-board band pass filter can be funed for bandwidths between 20 and 35 MHz with a passband ripple of less than 1/2 dB. Hybrid ICs are used for the gain stages. Bare boards cost \$25. It is estimated that parts for construction will cost less than \$40. .01 pF CHIP CAPACITORS

For use with 70 MHz IF Board. Consists of 7-.01 pF

\$40.00

DEMODULATOR BOARD This circuit takes the 70 MHz center frequency satellite TV signals in the 10 to 200 millivolt range, detects them using a phase locked loop, deemphasizes and filters the result and amplifies the result to produce standard NTSC video. Other outputs include the audio subcarrier, a DC voltage proportional to the strength of the 70 MHz signal. and AFC voltage centered at about 2 volts DC. The bare board cost \$40 and total parts cost less than \$30.

SINGLE AUDIO This circuit recovers the audio signals from the 6.8 MHz frequency. The Miller 9051 coils are funed to pass the 6.8 MHz subcarrier and the Miller 9052 coll tunes for recovery of the audio

DUAL AUDIO

Duplicate of the single audio but also covers the 6.2 range DC CONTROL

\$15.00

This circuit controls the VTO's. AFC and the S Meter

WE REGRET WE NO LONGER ACCEPT BANK CARDS.

PLEASE SEND POSTAL MONEY ORDER, CERTIFIED CHECK, CASHIER'S CHECK OR MONEY ORDER. PRICES SUBJECT TO CHANGE WITHOUT NOTICE. WE CHARGE 15% FOR RESTOCKING ON ANY ORDER.

ALL CHECKS AND MONEY ORDERS IN US FUNDS ONLY

ALL ORDERS SENT FIRST CLASS OR UPS

ALL PARTS PRIME AND GUARANTEED

WE WILL ACCEPT COD ORDERS FOR \$25.00 OR OVER, ADD \$2.50 FOR COD CHARGE

PLEASE INCLUDE \$2.50 MINIMUM FOR SHIPPING OR CALL FOR CHARGES

WE ALSO ARE LOOKING FOR NEW AND USED TUBES. TEST EQUIPMENT, COMPONENETS ETC

WE ALSO SWAP OR TRADE.

FOR CATALOG SEE JANUARY 1980, 73 Magazine, 10 Pages

(602) 242-8916

2111 W. Camelback Phoenix, Arizona 85015

MHZ electronics

Toll Free Number 800-528-0180 (For orders only)

BASELE (4.51 1213)						110	i blucis c	,,,,,
FAIRCHILD VHF AND UHF PRESCALER CHIPS	S		RF TRANSISTO	ORS				
95H90DC 350 MHz Prescaler Divide by 10/11		\$9.50	TYPE	PRICE	TYPE	PRICE	TYPE	PRICE
95H91DC 350 MHz Prescaler Divide by 5/6		9.50	2N1561	\$15.00	2N5590	\$8.15		\$10.00
11C90DC 650 MHz Prescaler Divide by 10/11		16.50	2N1562	15.00	2N5591		MM1550	50.00
11C91DC 650 MHz Prescaler Divide by 5/6		16.50	2N1692			11.85	MM1552	
				15.00	2N5637	22.15	MM1553	56.50
		29.90	2N1693	15.00	2N5641	6.00	MM1601	5.50
		12.30	2N2632	45.00	2N5642	10.05	MM1602/2N5842	7.50
11C58DC ECL VCM		4.53	2N2857JAN	2.52	2N5643	15.82	MM1607	8.65
11C44DC/MC4044 Phase Frequency Detector		3.82	2N2876	12.35	2N6545	12.38	MM1661	15.00
11C24DC/MC4024 Dual TTL VCM		3.82	2N2880	25.00	2N5764	27.00	MM1669	17.50
11C06DC UHF Prescaler 750 MHz D Type Flip	p/Flop	12.30	2N2927	7.00	2N5842	8.78	MM1943	3.00
11C05DC 1 GHz Counter Divide by 4		50.00	2N2947	18.35	2N5849	21.29	MM2605	3.00
11C01FC High Speed Dual 5-4 input NO/NOR	Gate	15.40	2N2948	15.50	2N5862	51.91	MM2608	5.00
			2N2949	3.90	2N5913	3.25	MM8006	2.23
			2N2950	5.00				
					2N5922	10.00	MMCM918	20.00
			2N3287	4.30	2N5942	46.00	MMT72	1.17
			2N3294	1.15	2N5944	8.92	MMT74	1.17
			2N3301	1.04	2N5945	12.38	MMT2857	2.63
TRW BROADBAND AMPLIFIER MODEL CA615B			2N3302	1.05	2N5946	14.69	MRF245	33.30
Frequency response 40 MHz to 300 MHz			2N3304	1.48	2N6080	7.74	MRF247	33.30
Gain: 300 MHz 16 dB Min., 17.5 dB Max.			2N3307	12.60	2N6081	10.05	MRF304	43.45
50 MHz 0 to - 1 dB from 300 MHz			2N3309	3.90	2N6082	11.30	MRF420	20.00
		*** 00	2N3375	9.32	2N6083	13.23	MRF450	11.85
Voltage: 24 volts dc at 220 ma max.		\$19.99	2N3553	1.57	2N6084	14.66	MRF450A	
CARBIDE - CIRCUIT BOARD DRILL BITS FOR F	PC BOARDS		2N3755	7.20	2N6094	7.15	MRF454	11.85
Size: 35, 42, 47, 49, 51, 52	0 000000		2N3818	6.00				21.83
		\$2.15			2N6095	11.77	MRF458	20.68
Size: 53, 54, 55, 56, 57, 58, 59, 61, 63, 64, 65		1.85	2N3866	1.09	2N6096	20.77		
Size: 66		1.90	2N3866JAN	2.80	2N6097	29.54		
Size: 1.25 mm, 1.45 mm		2.00	2N3866JANTX	4.49	2N6136	20.15	MRF502	1.08
Size: 3.20 mm		3.58	2N3924	3.34	2N6166	38.60	MRF504	6.95
COVETAL ELLTEDE, TVOC 004 40000			2N3927	12.10			MRF509	4.90
CRYSTAL FILTERS: TYCO 001-19880 same as 219	941		2N3950	26.86			MRF511	8.15
10.7 MHz Narrow Band Crystal Filter			2N4072	1.80	2N6439	45.77	MRF901	5.00
3 dB bandwidth 15 kHz min. 20 dB bandwidth 60 kHz mir	n. 40 dB bandy	width 150	2N4135	2.00	2N6459/PT9795	18.00	MRF5177	
kHz min.			2N4261	14.60	2N6603	12.00		21.62
Ultimate 50 dB: Insertion loss 1.0 dB max. Ripple 1.0 dB m	nav Ct OA/-	5 nt 3600	2N4427	1.20			MRF8004	1.60
ohms.	. Ot. O V	\$5.95			2N6604	12.00	PT4186B	3.00
OTHITS.		95.35	2N4957	3.62	A50-12	25.00	PT4571A	1.50
MURATA CERAMIC FILTERS			2N4958	2.92	BFR90	5.00	PT4612	5.00
Models: SFD-455D 455 kHz		\$3.00	2N4959	2.23	BLY568C	25.00	PT4628	5.00
SFB-455D 455 kHz		2.00	2N4976	19.00	BLY568CF	25.00	PT4640	5.00
CFM-455E 455 kHz		7.95	2N5090	12.31	CD3495	15.00	PT8659	10.72
			2N5108	4.03	HEP76/S3014	4.95	PT9784	24.30
SFE-10.7 10.7 MHz		5.95	2N5109	1.66	HEPS3002	11.30	PT9790	41.70
			2N5160	3.49	HEPS3003	29.88	SD1043	5.00
TPOT POLICE			2N5179	1.05	HEPS3005	9.95	SD1116	
TEST EQUIPMENT — HEWLETT PACKARD — TE	EKTRONIX -	- ETC.	2N5184	2.00	HEPS3006	19.90		3.00
Hewlett Packard:					HEPS3007	24.95	SD1118	5.00
404C TIME A		84450 40	2N5216	47.50			SD1119	3.00
491C TWT Amplifier 2 to 4 Gc 1 watt 30 dB gain		\$1150.00	2N5583	4.55	HEPS3010	11.34		
608C 10 mc to 480 mc .1 uV to 5V Into 50 ohms Signal		500.00	2N5589	6.82	HEPS5026	2.56		
508D 10 to 420 mc .1 uV to 5V Into 50 ohms Signal Gen		500.00			HP35831E/		TRWMRA2023-1.5	42.50
612A 450 to 1230 mc .1 uV to .5V into 50 ohms Signal (Generator	750.00			HXTR5104	50.00	40281	10.90
614A 900 to 2100 mc. Signal Generator		500.00			MM1500	32.20	40282	11.90
516A 1.8 to 4.2 Gc Signal Generator		400.00					40290	2.48
516B 1.8 to 4.2 Gc Signal Generator		500.00					40200	2.40
518A 3.8 to 7.2 Gc Signal Generator		400.00						
618B 3.8 to 7.2 Gc Signal Generator		500.00			CHIP CAPACITO	DC		
620A 7 to 11 Gc Signal Generator		500.00					000	
					1pf	27pf		200pf
523B Microwave Test Set		900.00	We can sur	nnly any	1.5pf	33pf		500pf
526A 10 Gc to 15 Gc Signal Generator		2500.00	value chip		2.2pf	39pf		300pf
695A 12.4 to 18 Gc Sweep Generator		900.00			2.7pf	47pt	300pf 22	200pf
Alltech:			itors you m	ay need.	3.3pf	56pf	330pf 27	700pf
		250.00	PRICI	ES	3.9pf	68pf		300pf
225 to 400 mc AM/FM Signal Generator		750.00		1.49	4.7pf	82pf		900pf
lingert			1 to 10					00pf
AF5/VR-4 Universal Spectrum Analyzer with 1 kHz to 27	7.5 mc Plue In	1200.00	11 - 50	1.29	5.6pf	100pf		
		.200,00	51 - 100	.89	6.8pf	110pf		600pf
(eltelu			101 - 1,000	.69	8.2pf	120pf		300pf
(R630-100 TWT Amplifier 8 to 12.4 Gc 100 watts 40 dB g	ain	9200.00	1,001 up	.49	10pf	130pf		200pf
Polarad:					12pf	150pf		10mf
038/2436/1102A					15pf	160pf	680pf .0	12mf
Calibrated Dienies with an SSR Analysis Mod	dule and a 40 s.	•			18pf	180pf		15mf

HAMLIN SOLID STATE RELAYS:

120vac at 40 Amps. Input Voltage 3 to 32vdc. 240 vac at 40 Amps. Input Voltage 3 to 32 vdc.

YOUR CHOICE \$4.99

TOZAI Calibrated Display with an SSB Analysis Module and a 10 to 40 mc Single Tone Synthesizer 1500.00

ATLAS CRYSTAL FILTERS FOR ATLAS HAM GEAR

5.52-2.7/8 5.595-2.7/8/U 5.595-.500/4/CW 5.595-2.7LSB 5.595-2.7USB 5.645-2.7/8 9.0USB/CW

YOUR CHOICE \$24.95

180pf 200pf

22pf

820pf 1000pf

.015mf





MOTOROLA Semiconductor

Toll Free Number 800-528-0180 (For orders only)

The RF Line

MRF458

\$20.68

MRF454

\$21.83

NPN SILICON RF POWER TRANSISTORS

designed for power amplifier applications in industrial, commercial and amateur radio equipment to 30 MHz.

 Specified 12.5 Volt, 30 MHz Characteristics — Output Power = 80 Watts Minimum Gain = 12 dB Efficiency = 50%



NPN SILICON RF POWER TRANSISTOR

designed for power amplifier applications in industrial, commerical and amateur radio equipment to 30 MHz.

 Specified 12.5 Volt, 30 MHz Characteristics -Output Power = 80 Watts Minimum Gain = 12 dB Efficiency = 50%

Capable of Withstanding 30:1 Load VSWR @ Rated Pout and VCC

NPN SILICON RF POWER TRANSISTOR

designed primarily for use in large-signal output amplifier stages. Intended for use in Citizen-Band communications equipment operating at 27 MHz. High breakdown voltages allow a high percentage of up-modulation in AM circuits.

 Specified 12.5 V, 27 MHz Characteristics — Power Output = 4.0 Watts Power Gain = 10 dB Minimum Efficiency = 65% Typical



MRF472

\$2.50

MRF475

NPN SILICON RF POWER TRANSISTOR

designed primarily for use in single sideband linear amplifier output applications in citizens band and other communications equipment operating to 30 MHz.

- Characterized for Single Sideband and Large-Signal Amplifier Applications Utilizing Low-Level Modulation.
- Specified 13.6 V, 30 MHz Characteristics Output Power = 12 W (PEP) Minimum Efficiency = 40% (SSB) Output Power = 4.0 W (CW) Minimum Efficiency = 50% (CW) Minimum Power Gain = 10 dB (PEP & CW)
- Common Collector Characterization

MHW710 - 2

\$46 45 440 to 470MC

UHF POWER AMPLIFIER MODULE

designed for 12.5 volt UHF power amplifier applications in industrial and commercial FM equipment operating from 400 to 512 MHz.

- Specified 12.5 Volt, UHF Characteristics Output Power = 13 Watts Minimum Gain = 19.4 dB
 - Harmonics = 40 dB
- 50 Ω Input/Output Impedance
- Guaranteed Stability and Ruggedness
- · Gain Control Pin for Manual or Automatic Output Level Control
- Thin Film Hybrid Construction Gives Consistent Performance and Reliability

Tektronix Test Equipment

\$5.00

A	Wideband High Gain Plug In Dual Trace Plug In	5 51,00 120,00
A	Fast Rise DC Plug In	63.00
	Sampling Plug In	200.00
2	Transistor Risetime Plug In	116.00
	High Gain Differential Comparator Plug In	283.00
U-2	Test Load Plug In for 530/540/550 Main Frames	50.00
A2	Wideband Dual Trace Plug In	216.00
151	Sampling Unit With 350PS Risetime DC to IGHZ	730.00
2A61	AC Differential Plug In	133.00
353	Duel Trace Sampling DC to IGHZ Plug In	250.00
3576	Qual Trace Sampling OC to 875MHZ Plug IN	250.00
3T77A	Sampling Sweep Plug In	250.00
3L 10	Spectrum Analyzer 1 to 36MHZ Plug IN	1000.00
50	Amplifter Plug In	50.00
51	Sweep Plug In	50.00
53B	Wideband High Gain Plug In	25.00
53/54B	Wideband High Gain Plug Ih	45.00
53/54C	Dual Trace Plug In	112.50
53/54D	High Gain DC Differential Plug In	38.00
53/54G	Wideband DC Offferential Plug In	68,00
53/54L	Fast Rise High Gain Plug In	68,00
84	Test Plug In For 580/581 Main Frames	75.00
107	Square Have Generator .4 to 1MHZ	48.00
RM122	Preampliffer 2Nz to 40KH2	63.00
123	AC Coupled Preampliffer	25.00
131	Current Probe Amplifler	50.00
184	Time Mark Generator	363.00
R240	Program Control Unit	150.00
280	Trigger Countdown Unit	84.00
455	Portable Dual Trace 50MHZ Scope	2000.00
465	Portable Dual Trace 100MHZ Scope	2500.00
503	DC to 450KHZ Scope Rack Mount	250.00
535A	DC to 15MHZ Scope Rack Mount	263.00
543	DC to 33MHZ Scope	300. O
561	DC to 10MHZ Scope Rack Mount	150.0
561A	DC to 10MHZ Scope Rack Mount	200.0

Scopes with Plug-ins

561A	DC to 10MHZ Scope with a 3576 Dual Trace DC to B75MHZ Sampling Plug In and a 3177A Sweep Plug In, Rack Mount	600.00
565	DC to 10MHZ Dual Beam Scope with a 2A63 Diff—and a 2A61 Diff. Plug In's	900.00
581	DC to 80MHZ Scope with a 82 Dual Trace High Gain Plug In	650,00

Tubes

\$ 5.00	4C#350FJ	\$116.00	6146W	12.00
102.00	4CX1000A	300.00	6159	10.60
268.00	4C x 1500B	350.00	6161	75.00
5.00	4C x L 5000A	750.00	6293	18.50
150.00	41.27	50.00	6360	6,95
45.00	4x150A	41.00	6907	40.00
58.50	4 X 150D	52.00	6939	14.75
68.50	4X150G	74.00	736D	12.00
71.00	572B/1160c	39,00	7984	10.40
184,00	6LF6	5.00	8072	49.00
145.00	6L Q6	5.00	8106	2.00
65,00	811A	12.95	8156	7.85
55.00	813	29.00	8226	127.70
113.00	5894/A	42.00	8295/PL 172	328,00
92,00	6146	5.00	9458	25.75
147.00	6146A	6,00	8560A/AS	50.00
107,00	6146B/8298A	7.00	H90B	9.00
			8950	9.00
	102.00 268.00 5.00 150.00 45.00 58.50 68.50 71.00 145.00 65.00 55.00 113.00 92.00	102. 00 4CX1000A 268. 00 4CX1500B 5. 00 4CX1500B 150. 00 4CX1500B 150. 00 4CX150D 45. 00 4X150D 68. 50 4X150D 71. 00 57287/160 184. 00 61,06 65. 00 811R 55. 00 811R 55. 00 813 113. 00 5984/A 92. 00 6146A	102. 00 4CX1000A 300.00 258.00 4CX1590B 750.00 5.00 4CX1590B 750.00 150.00 4CZ2 50.00 45.00 4X150A 41.00 58.50 4X150A 52.00 71.00 52.00 71.00 54.75 184.00 64.76 55.00 811A 12.95 55.00 813 29.00 147.00 5894/A 42.00 92.00 6146A 5.00	102.00 4CX1000A 300.00 6159 268.00 4CX1500B 50.00 6181 5.00 4CX1500B 750.00 6293 150.00 4CX1500A 750.00 6293 150.00 4X150A 41.00 6907 58.50 4X150A 41.00 6907 58.50 4X150B 72.00 6939 68.50 4X150B 72.00 736B 71.00 5728/71100 39.00 736B 184.00 61.66 5.00 8072 145.00 61.06 5.00 8072 145.00 61.06 5.00 8072 147.00 61.06 5.00 8072 147.00 61.06 5.00 8265/PL172 92.00 6146 5.00 8265/PL172 92.00 6146 5.00 8566A/AS

MICROWAVE COMPONENTS

COMPUTER I.C. SPECIALS

ARRA			MEMORY	DESCRIPTION	PRICE
2416 3614-60	Variable Attenuator Variable Attenuator 0 to 60dB	\$ 50.00	2708	IV 0 FORM	
KU520A	Variable Attenuator 18 to 26.5 GHz	75.00 100.00	2716/2516	1K x 8 EPROM 2K x 8 EPROM 5Volt Single Supply	\$ 7.99 20.00
4684-20C 6684-20F	Variable Attenuator 0 to 180dB Variable Attenuator 0 to 180dB	100.00	2114/9114 2114L2	1K x 4 Static RAM 450ns 1K x 4 Static RAM 250ns	6.99 8.99
		100.00	2114L3	1K x 4 Static RAM 250ns	7.99
General N	Microwave		4027 4060/210 7	4K x 1 Oynamic RAM 4K x 1 Oynamic RAM	3.99 3.99
Directional Cou	upler 2 to 4GHz 2OdB Type N	75.00	4050/9050	4K x 1 Oynamic RAM	3.99
		73.00	2111A-2/8111 2112A-2	256 x 4 Static RAM 256 x 4 Static RAM	3.99 3.99
Hewlett F	Packard		2115AL-2	1K x 1 Static RAM 55ns	4.99
H487B	The second secon		6104-3/4104 7141-2	4K x 1 Static RAM 320ns 4K x 1 Static RAM 200ns	14.99 14.99
H487B	100 ohms Neg Thermistor Mount (NEW) 100 ohms Neg Thermistor Mount (USED)	150.00	MCM6641L20	4K x 2 Static RAM 200ns	14.99
4778 X487A	200 ohms Neg Thermistor Mount (USEO)	100.00	9131	1K x 1 Static RAM 300ns	10.99
X487B	130 ohms Neg Thermistor Mount (USEO) 100 ohms Neg Thermistor Mount (USEO)	125.00			
			C.P.U.'s EC	OT.	
J468A	100 ohms Neg Thermistor Mount (USEO)	150.00		PROPERTY.	
478A	200 ohms Neg Thermistor Mount (USED)	150.00	MC 6800L	Microprocessor	13.80
J382 X382A	5.85 to B.2 GHz Variable Attenuator 0 to 50dB	250.00	MCM6810AP MCM68A10P	128 x 8 Static RAM 450ns 128 x 8 Static RAM 360ns	3.99
AJOZA	8.2 to 12.4 GHz Variable Attenuator 0 to 50dB	250.00	MCM68B10P	128 x 8 Static RAM 250ns	4.99 5.99
			MC6820P MC6820L	P1A P1A	8.99
394A	1 to 2 GHz Variable Attenuator 6 to 120dB	250.00	MC6821P	PIA	9.99
NK292A	Waveguide Adapter	65.00	MC68B21P MCM6830L7	PIA Mikbug	9.99
K422A	18 to 26.5 GHz Crystal Detector	250.00	MC 6840P	PTM	14.99 8.99
8436A	8andpass Filter 8 to 12.4 GHz	75.00	MC6845P MC6845L	CRT Controller CRT Controller	29.50 33.00
04204	0.00		MC 6850L	ACIA	10.99
8439A 8471A	2 GHz Notch Filter RF Detector	75.00 50.00	MC6852P	SSOA	5.99
			MC6852L	SSOA	11.99
H532A G532A	7.05 to 10 GHz Frequency Meter 3.95 to 5.85 GHz Frequency Meter	300.00	MC6854P MC6860CJCS	ADLC 0-600 BPS Modem	22.00 29.00
J532A	5.85 to 8.2 GHz Frequency Meter	300.00	MC 6862L	2400 BPS Modem	14.99
			MK3850N-3 MK3852P	F8 Microprocessor F8 Memory Interface	9.99 16.99
809A	Carriage with a 444A Slotted Line Untuned Detector Probe and 809B Coaxial Slotted Section 2.6 to 18 GHz	175.00	MK3852N MK3854N	F8 Memory Interface	9.99
	and door convint proceed Section 2.0 to 10 dis	173.00	8008-1	F8 Direct Memory Access Microprocessor	9.99
			8080A Z80CPU	Microprocessor Microprocessor	8.99
			6520	PIA	14.99 7.99
Merrimac			6530 2650	Support For 6500 series Microprocessor	15.99 10.99
411.0544			TMS 1000NL	Four Bit Microprocessor	9.99
AU-25A/ AU-26A/	801115 Variable Attenuator 801162 Variable Attenuator	100.00	TMS4024NC TMS6011NC	9 x 64 Oigital Storage Buffer (F1F0) UART	9.99 9.99
			MC14411	Bit Rate Generator	11.99
			AY5-40070 AY5-9200	Four Digit Counter/Oisplay Orivers Repertory Dialler	8.99 9.99
Microlab/	FXR		AY5-9100 AY5-2376	Push Button Telephone Diallers	7.99 19.99
			AY2-8500	Keyboard Encoder TV Game Chip	5.99
x638S	Horn 8.2 - 12.4 GHz	60.00	TR1402A PR1472B	UART UART	9,99
601-B18 Y6100	X to N Adapter 8.2 - 12.4 GHz	35.00	PT 14828	UART	9.99
10100	Coupler	75.00	8257 8251	DMA Controller Communication Interface	9.99
			8228	System Controller & Bus Oriver	5.00
Narda			8212 MC14410CP	8 Bit Input/Output Port 2 of 8 Tone Encoder	5.00 9.99
			MC14412	Low Speed Modem	14.99
4013C-10/	22540A Directional Coupler 2 to 4 GHz 10db Type SMA	90.00	MC14408 MC14409	Binary to Phone Pulse Converter Binary to Phone Pulse Converter	12.99 12.99
4014-10/ 4014C-6/	22538 Directional Coupler 3.85 to 8 GHz 10dB Type SMA 22876 Directional Coupler 3.85 to 8 GHz 6dB Type SMA	90.00	MC 1488L MC 1489L	RS232 Oriver RS232 Receiver	1.00
4015C-10/	22539 Directional Coupler 7.4 to 12 GHz 10d8 Type SMA	95.00	MC1405L	A/O Converter Subsystem	9.00
4015C-30/ 3044-20	23105 Oirectional Coupler 7 to 12.4 GHz 30dB Type SMA Oirectional Coupler 4 to 8 GHz 20dB Type N	95.00 125.00	MC1406L MC1408/6/7/8	6 Bit O/A Converter 8 Bit O/A Converter	7.50
3040-20	Oirecitonal Coupler 240 to 500 MC 20dB Type N	125.00	MC1330P	Low Level Video Detector	4.50 1.50
3043-20/	22006 Directional Coupler 1.7 to 4 GHz 20dB Type N	125.00	MC1349/50 MC1733L	Video IF Amplifier LM733 OP Amplifier	1.17
3003-10/ 3003-30/	22011 Directional Coupler 2 to 4 GHz 10dB Type N 22012 Directional Coupler 2 to 4 GHz 30dB Type N	75.00 75.00	LM565	Phase Lock Loop	2.40 2.50
3043-30/ 22574	22007 Oirectional Coupler 1.7 to 3.5 GHz 30dB Type N Directional Coupler 2 to 4 GHz 10dB Type N	125.00 125.00			
3033	Coaxial Hybrid 2 to 4 GHz 3dB Type N	125.00			
3032 784/	Coaxial Hybrid 950 to 2 GHz 3 dB Type N 22380 Variable Attenuator 1 to 90dB 2 to 2.5 GHz Type SMA	125.00 550.00	-		
22377 720-6	Waveguide to Type N Adapter Fixed Attenuator 8.2 to 14.4 GHz 6 dB	35.00		✓ 48	
3503	Waveguide	50.00 25.00			
				elec	tronics
PRD					o.f.c2
U101	12.4 to 18 GHz Variable Attenuator 0 to 60dB	300.00	Toll Fr	ree Number	
	8.2 to 12.4 GHz Variable Attenuator 0 to 60dB	200.00	800-52	28-0180	
X101	Variable Attenuator O to 60dB	200.00			242 0016
C101 205A/367	Slotted Line with Type N Adapter	100.00		COMPS COUNTY (MILL)	//I / XIII h
C101 205A/367 195B	8.2 to 12.4 GHz Variable Attenuator 0 to 50dB	100.00	(For o	rders only) (602)	242-8916
C101 205A/367 195B 185BS1 196C	8.2 to 12.4 GHz Variable Attenuator 0 to 50dB 7.05 to 10 GHz Variable Attenuator 0 to 40dB 8.2 to 12.4 GHz Variable Attenuator 0 to 45dB	100.00 100.00 100.00	(For o		
C101 205A/367 195B 185BS1 196C 170B 588A	8.2 to 12.4 GHz Variable Attenuator 0 to 50d8 7.05 to 10 GHz Variable Attenuator 0 to 40d8 8.2 to 12.4 GHz Variable Attenuator 0 to 45d8 3.95 to 5.85 GHz Variable Attenuator 0 to 45d8 Frequency Meter 5.3 to 6.7 GHz	100.00 100.00 100.00 100.00	(For o	2111 W. C	
C101 205A/367 195B 185BS1 196C 170B	8.2 to 12.4 GHz Variable Attenuator O to 50dB 7.05 to 10 GHz Variable Attenuator O to 40dB 8.2 to 12.4 GHz Variable Attenuator O to 45dB 3.95 to 5.85 GHz Variable Attenuator O to 45dB	100.00 100.00 100.00	(For o		amelback

PARTS WAREHOUSE

2575 Baird Rd. Penfield, NY 14526

716-586-3950

We now have available a bunch of goodies too good to bypass. Items are limited so order today

Call Your Phone Order in Today

TERMS: Satisfaction guaranteed or money refunded. C.O.D. add \$2.00. Minimum order \$6.00. Orders under \$10.00 add \$1.50. Add 5% for postage, insurance, handling. Overseas add 15%, N.Y. residents add 7% tax.

FM MINI MIKE

music. One light each for, high A super high performance FM wiremid-range and lows. Each indiand less mike kit! Transmits a stable signal up to 300 yards with excepvidually adjusttional audio quality by means of its built in electret mike. Kit includes able and drives up to 300 W. runs on case, mike on-off switch, antenna 110 VAC battery and super instructions. This is the finest unit available.

19 95

Complete kit, ML-1 \$8.95

Color Organ See music come alive! 3 different

lights flicker with

MINI KITS - YOU HAVE SEEN THESE BEFORE NOW HERE ARE OLD FAVORITE AND NEW ONES TOO.

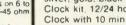
GREAT FOR THAT AFTERNOON HOBBY.

Video Modulator KII
Converts any TV to video monitor Super stable, tunable over ch. 4-6. Runs on 5-15V, accepts std. video signal. Best unit on the market! Complete kit. VD-1. \$7.95

Led Blinky Kit A great attention get-ter which alternately flashes 2 jumbo LEDs Use for name badges buttons, warning panel lights, anything Runs on 3 to 15 volts. Complete kit, BL-1 \$2.95

Super Sleuth A super sensitive ampli-fier which will pick up a pin drop at 15 feet! Great for monitoring babv's

for monitoring baby's room or as general pur-pose amplifier Full 2 W rms output runs on 6 to 15 volts. uses 8-45 ohm speaker. Complete kit, BN-9



Car Clock

For wired and tested clocks add \$10.00 to kit price. SPECIFY 12 OR 24 HOUR FORMAT

Here's a super looking, rugged and accurate auto clock, which is a snap to build and install. Clock movement is completely assembled—you only solder 3 wires and 2 switches, takes about 15 minutes! Display is bright green with automatic brightness control photocell—assures you of a highly readable display, day or night. Comes in a salin linish anodized aluminum case which can be attached 5 different ways using 2 sided tape. Choice of silver, black or gold case (specify).

FM-3 Wired and Tested

FM-3 Kit

1 Transmits up to 300' to FM broadcast ra-uses any type of e. Runs on 3 to 9V. mike.

FM-1 kit \$3.95

timing needs.

UT-5 Kit

FM-2 kit \$4.95

Whisper Light Kit

CPO-1

An Interesting kit, small mike picks up sounds and converts them to light. The louder the sound, the brighter the light. Includes mike, controls up to 300 W, runs on 110 VAC.

Complete kit, WL-1 \$6.95

Runs on 3-12 Vdc 1-wall out, 1 KHZ good for CPO Alarm, Audio Oscillator. Complete kit \$2.95

Tone Decoder
A complete tone decoder on a single PC
board Features 4005000 Hz adjustable range via 20 turn pot, voltage regulation, 567 IC Useful for touchtone burst detection, FSK, etc.
Can also be used as a stable tone encoder. Runs on 5 to 12 volts
Complete kit. TD-1 \$5.95

Siren Kit

Produces upward and downward wall characteristic of a police siren. 5 W peak audio output, runs on 3-15 volts, uses 3-45 ohm speaker

Complete kit, SM-3

60 Hz Time Base ns on 5-15 VDC Low current (2 5ma)

Your old favorites are here again. Over 7,000 Sold to Date. Be one of the gang and order yours today!

Try your hand at building the finest looking clock on the market. Its satin finish anodized aluminum case looks great anywhere, while six .4" LED digits provide a highly readable

display. This is a complete kit, no extras needed, and it only takes 1-2 hours to assemble. Your choice of case colors silver, gold, black (specify). Clock kit, 12/24 hour, DC-5 \$29.95

Clock with 10 min. ID timer, 12/24 hour, DC-10

Alarm clock, 12 hour only, DC-8 12V DC car clock, DC-7

FM Wireless Mike Kit

Type FM-2 has added sensitive mike preamp

Universal Timer Kit

Provides the basic parts and PC

board required to provide a source of precision .timing and pulse generation. Uses 555 timer IC and

ncludes a range of parts for most

Mad Blaster Kit Produces LOUD ear shattering and

attention getting siren like sound. Can supply up to 15 watts of obnoxious audio. Runs on 6-15 VDC

MR-1 Kit

DC-3 kil. 12 hour format DC-3 wired and tested

The UN-KIT, only 5 solder connections

Under Dash Car Clock

\$29 95

\$29 95

505

Under Dash Cara Circums

12/94 hour clock in a beautiful poistic case features
6 jumbo RED LEDS high accuracy (001%) east
3 wire hookung display blanks with ighthor, and
super-instructions. Optional dimmer attornatically
adjusts display to ambein jumil level.

OC 11 clock with mig bracket. \$27.95 kil.

OM 1 dimmer adapter.

Add \$10.00 Assy, and Test.

PARTS PARAD

IC SPECIALS Crystals Assortment of Popular values watt. Cut lead for PC mounting, 1/9" center. 1/9" leads, bag of 300 or 3 579545 MHZ \$1.50 10.00000 MHZ \$5.00 more. 5 248800 MHZ 74S00 7447 7475 7490 74196 \$5.00 Switches Mini toggle SPDT Red Pushbuttons N O AC Adapters Good for clocks, nicad chargers, all 110 VAC plug one end 8 5 vdc @ 20 mA \$1.00 16 vac @ 160mA \$2.50 12 vac @ 250mA \$3.00 Earphones Earphones eads: 8 ohm, good for small tone speakers, alarm clocks, etc. 5 for \$1.00 SPECIAL 10/\$2.00 Mini 8 ohm Speaker Approx 21/2 diam Round type for radios, mike etc 3 for \$2.00 Solid State Buzzers small buzzer 450 Hz 86 dB sound output on 5-12 vdc at 10-30 mA, TTL \$15.00 11**C9**0 10116 7208 compatible 7207A 5 50 \$21.00 \$12.50 \$ 2.95 \$ 2.95 Slug Tuned Colls Small 3/16" Hex Slugs turned coil. 3 turns. 10 for \$1.00 7216D AC Outlet CMOS 7107C 5314 5375AB/G 7001 4011 CAPACITORS \$ 6.50 OISK CERAMIC 01 16V drsh 20/\$1.00 1 16V 15/\$1.00 001 16V 20/\$1.00 000 pF 20/\$1.00 047 16V 20/\$1.00 TANTALUM Dipped Eposy ALUMINUM .50 Dipped Epoxy 1.5 uF 25V 3/\$1.00 1.8 uF 25V 3/\$1.00 22 uF 25V 3/\$1.00 10 uF 15V Radial 8.50 22 uF 25V 3/\$1.00 10 uF 15V Radial 10/\$1.00 \$9.00 \$2.00 FERRITE BEADS With info and specs 15/\$1,00 6 Hole Balun Beads 5/\$1.00 \$1.75 Sockets

READOUTS

8 Pin 14 Pin 16 Pin 24 Pin NO 359 4" C.C. FNO 507/510 5"C A 1 00 MAN 72/HP7730 33"C A 1 00 28 Pin HP 7651 43°C A

TRANSISTORS 2N3904 NPN C+F 2N3906 PNP C+F 15/\$1.00 2N4403 PNP C+F 2NAA10 NPN C+F

15/81.00 15/81.00 15/81.00 4/81.00 5/81.00 4/81.00 81.50 2N4410 NPN C+F 2N4916 FET C+F 2N5401 PNP C+F 2N6028 C+F 2N3771 NPN Silicon 2N5179 UHF NPN Power Tab NPN 40W Power Tab PNP 40W 3/\$1,00 MPF 102/2N5484 NPN 3904 Type T+R 50/82.50 PNP 3906 Type T+R 50/82.50

10/\$2.00 10/\$2.00 10/\$2.00 4/\$2.00 Diodes

5.1 V Zener 20/\$1,00 1N914 Type 50/\$1,00 1N914 Type 50/\$1,00 1KV 2Amp 8/\$1,00 100V 1Amp 15/\$1.00

> 25 AMP 100V Bridge \$1.50 each

Mini-Bridge 50V 1 AMP 2 for \$1.00

DC-DC Converter

• 5 vdc input prod. -9 vdc @ 30ma

• 9 vdc produces -15 vdc @ 35ma \$1.25

Ceramic IF Filters Mini ceramic filters 7 k B.W. 455 kHz \$1.50 ea, rs 7 kH: Trimmer Caps Sprague - 3-40 pt Stable Polypropylene .50 ea.

Mini RG-174 Coax 10 ft. for \$1.00

Crystal Microphone

Small 1" diameter 1/4 crystal mike cartridge \$.75

Parts Beg
Asst of chokes disc caps tant resistors transistors diodes MICA caps etc.

Coax Connector
Chassis mount
NC type \$1.00

We Rubber Grommets 10 for \$1.00

Connectors
6 pin type gold contacts for mA-1003 car clock module
.75 ea. im bag (100 pc) \$1.00 ig bag (300 pc) \$2.50 price Leds - your choice, please specify
Mini Red, Jumbo Red, High Intensity Red, Illuminator Red 8/
Mini Yellow, Jumbo Yellow, Jumbo Green 6/

Varactors
Motorola MV 2209 30 PF Nominal cap 20:80 PF - Tunable range .50 each or 3/\$1.00

Calendar Alarm Clock
The clock that's got it all 6–5" LEDs.
12/24 hour. snooze. 24 hour alarm, 4
year calendar. battery backup, and
lots more. The super 7001 chilp is
used. Size: 5x4x2 inches. Complete
kit. liess case (not available)
DC-9

Video Terminal

A completely self-contained stand atone wideo terminal card. Requires only an ASCII keyboard self to become a complete terminational. Features are: single 54 supply, 37.4 L controlled sync areas; 10,9600; complete computer and exposard control of cursor. Pasky error controlled sync are states; 10,9600; complete computer and exposard control of cursor. Pasky error controlled and services and complete decumentations. As a service of the controlled sockess and complete documentation. RE 64.16 terminal card x1 (add \$60.00 for wired unit). Down Case option. Power: Supply. Power Case option.

\$189.95 \$13.95 \$14.95 \$7.95

Prescaler

Make high resolution audio measurments, great for musical instrument tuning. PL tones, etc. Multiplies audio UP in frequency, selectable x10 or x100, gives .01 HZ resolution with 1 sec. gate time! High sensitivity of 25 mv, 1 med input z and built-in filtering gives great performance, on 9v battery, all CMOS. PS-2 kit \$29.95 PS-2 wired

PRESCALER

Extend the range of your counter to 600 MHz. Works with all counters. Less than 150 mv sensitivity. specify -10 or -100

Wired, tested, PS-1B \$59.95 Kit. PS-1B \$44.95

30 Watt 2 mtr PWR AMP

Simple Class C power amp features 8 times power gain. 1 W In for 8 out, 2 W in for 15 out, 4W in for 30 out, Max output of 35 W. incredible value, complete with all parts, less case and T-R relay. PA-1, 30 W pwr amp kit \$22.95 TR-1. RF sensed T-R relay kit 6.95

MRF-238 transistor as used in PA-1 8-10db gain 150 mhz

RF actuated relay senses RF (1W) and closes DPDT relay For RF sensed T-R relay

Power Supply Kit

Complete triple regulated supply provides variable 6 to 18 volts at 200 ma and 5 at 1 Amp. Excellent load regulation, good filtering and small size. Less transformers, requires 6.3 V re 1 A and 24 VCT Complete kit, PS-3LT

TR-1 Kit \$6.95 OP-AMP Special

BI-FET LF 13741 - Direct pin for pin 741 compatible, but 500,000 MEG input z. super low 50 pa input current, low power drain. 50 for only \$9.00 \$2.00

78MG 79MG	\$1,25 \$1,25	Regulators
723	\$.50	
309K	\$1.15	19.0
7805	\$1.00	111

Shrink Tubing Nubs
Nice precut poes of shrink size: 1" x 4" shrink to %" Great for splices. 50/\$1.00 Opto Isolators - 4N28 type

Opto Reflectors - Photo diode + LED

7812 7815 \$1.00 \$1 25 Mini TO-92 Heat Sinks

Thermalloy Brand To-220 Heat Sinks

5 for \$1.00 3 for \$1.00

\$.50 ea \$1.00 ea.

\$1.00

Molex Pina Molex already precut in length of 7, Perfect for 14 pin sockets. 20 atrips for \$1.00


COS Photocells
Resistance varies with light 250 ohms to over 3 meg 3 for \$1.00

Quality VHF/UHF Kits at Affordable Prices~

These Low Cost SSB TRANSMITTING

Let you use inexpensive recycled 10M or 2M SSB exciters on UHF & VHF!

- Linear Converters for SSB, CW, FM, etc.
- A fraction of the price of other units; no need to spend \$300 - \$400!
- Use with any exciter, works with input levels as low as 1 mW
- Use low power tap on exciter or simple resistor attenuator pad (instructions included).
- Link osc with RX converter for transceive



XV4 UHF KIT — ONLY \$99.95

28-30 MHz in, 435-437 MHz out; 1W p.e.p. on ssb, up to 11/2W on CW or FM. Has second oscillator for other ranges. Atten. supplied for 1 to 500 mW input, use external attenuator for higher levels.

Extra crystal for 432-434 MHz range	\$5.95
XV4 Wired and tested\$1	49.95

XV2 VHF KIT - ONLY \$69.95

2W p.e.p. output with as little as 1 mW input. Use simple external attenuator. Many freq. ranges available.

MODEL	INPUT (MHz)	OUTPUT (MHz)
XV2-1	28-30	50-52
XV2-2	28-30	220-222
XV2-4	28-30	144-146
XV2-5	28-29 (27-27.4	4 CB)145-146 (144-144,4)
XV2-7	144-146	50-52
XV2 Wired a	nd tested	\$109.95

XV28 2M ADAPTER KIT - \$24.95

Converts any 2M exciter to provide the 10M signal required to drive above 220 or 435 MHz units.



NEW! COMPLETE TRANSMITTING CONVERTER AND PAIN ATTRACTIVE CABINET

Far less than the cost of many 10W units!

Now, the popular Hamtronics® Transmitting Converters and heavy duty Linear Power Amplifiers are available as complete units in attractive, shielded cabinets with BNC receptacles for exciter and antenna connections. Perfect setup for versatile terrestial and OSCAR operations! Just right for phase 3! You save \$30 when you buy complete unit with cabinet under cost of Individual items. Run 40-45 Watts on VHF or 30-40 Watts on UHF with one integrated unit! Call for more details.

MODEL	KIT	WIRED and TESTED
XV2/LPA2-45/Cabt (6, 2, or 220)	\$199.95	\$349.95
XV4/LPA4-30/Cabt (for UHF)	\$229.95	\$399.95

Easy to Build FET RECEIVING

Let you receive OSCAR and other exciting VHF and UHF signals on your present HF or 2M receiver



- NEW LOW-NOISE DESIGN
- ATTRACTIVE WOODGRAIN CASE
- Less than 2dB noise figure, 20dB gain

MODEL	RF RANGE	OUTPUT RANGE
CA28	28-32 MHz	144-148 MHz
CA50	50-52	28-30
CA50-2	50-54	144-148
CA144	144-146	28-30
CA145	145-147-or-	28-30
	144-144.4	27-27.4 (CB)
CA146	146-148	28-30
CA220	220-222	28-30
CA220-2	220-224	144-148
CA110	Any 2MHz of	26-28
	Aircraft Band	or 28-30
CA432-2	432-434	28-30
CA432-5	435-437	28-30
CA432-4	432-436	144-148
Easily	modified for other r	f and if ranges.

anding through to to	ino in and in ra	1900
STYLE	VHF	UHF
Kit less case	\$34.95	\$49.95
Kit with case	\$39.95	\$54.95
Wired/Tested in case	\$54.95	\$64.95

Professional Quality VHF/UHF

- Double tuned circuits for spurious suppression
- Easy to align with built-in test aids



T51-30	10 Meter, 2W Kit\$44.95
T51-50	8 Meter, 2W Kit\$44.95
T51-150	2 Meter, 2W Kit 1 \$44.95
T51-220	220 MHz, 2W Kit \$44.95
T450	450 MHz, 3/4W Kit\$44.95
T451	450 MHz, 3 W Kit \$59.95
A14T	5 Chan Adapter (T51&T451) \$9.9.

See our Complete Line of VHF & UHF Linear PA's

Use as linear or class C PA

• Foruse	with SSB Xmtg Converters, FM Exciters, etc.
LPA2-15	6M, 2M, 220; 15 to 20W\$59.95
LPA2-30	6M, 2m; 25 to 30W\$89.95
LPA2-40	220 MHz; 30 to 40W \$119.95
LPA2-45	6M, 2M; 40 to 45W \$119.95
LPA4-10	430MHz; 10 to 14W \$79.95
LPA4-30	430MHz; 30-40W\$119.95

See catalog for complete specifications

S EASY TO ORDER!

- Write or phone 716-392-9430
- (Electronic answering service evenings & weekends)

 Use Credit Card, UPS COD, Check, Money Order
- Add \$2.00 shipping & handling per order

FREE CATALOG With Complete Details

(Send 4 IRC's for overseas mailing) HAMTRONICS' IS A REGISTERED TRADEMARK

Call or Write to get

FAMOUS HAMTRONICS PREAMPS

Let you hear the weak ones too! Great for OSCAR, SSB, FM, ATV. Over 14,000 in use throughout the world on all types of receivers.





- NEW LOW-NOISE DESIGN
- Less than 2 dB noise figure, 20 dB gain Case only 2 inches square
- Specify operating frequency when ordering

MODEL P-30 VHF PREAMP, available in many versions to cover bands 28-300 MHz


MODEL P432 UHF PREAMP, available in versions to cover bands 300-650 MHz.

STYLE	VHF	UHF
Kit less case	\$12.95	\$18.95
Kit with case	\$18.95	\$26.95
Wired/Tested in Case	\$27.95	\$32.95

NEW VHF/UHF FM RCVRS

Offer Unprecedented Range of Selectivity Options

- New generation
- More sensitive
- More selective
- Uses crystal filters



R75A* VHF Kit for monitor or weather sattelite service. Uses wide L-C filter. -60dB at ± 30 kHz.

R75B° VHF Kit for normal nbfm service. Equivalent to most transceivers. -60dBat ± 17 kHz, -80dBat ± 25 kHz... \$74.95

R75C* VHF Kit for repeater service or high rf density area. 60dBat ±14kHz, 80dB ±22kHz, -100dB ±30kHz.... \$84.95

R75D° VHF Kit for split channel operation or repeater in high density area. Uses 8-pole crystal filter. -60dB at ±9 kHz.-100dBat ± 15 kHz. The ultimate receiver. .. \$99.95

Specify band: 10M, 6M, 2M, or 220 MHz. May also be used for adjacent commercial bands. Use 2M version for 137 MHz WX satellites.

R450() UHF FM Receiver Kits, similar to R75, but for UHF band. New low-noise front end. Add \$10 to above prices. (Add selectivity letter to model number as on R75.) A14 5 Channel Adapter for Receivers

\$9.95

NEW R110 VHF AM RCVR

AM monitor receiver kit similar to R75A, but AM. Available for 10-11M, 6M, 2M, 220 MHz, and 110-130 MHz alrcraft band \$74.95. (Also available in UHF version.)



65N MOUL RD · HILTON, NY 14468

SEMICONDUCTORS SURPLUS

2822 North 32nd Street, #1 • Phoenix, Arizona 85008 • Phone 602-956-9423

MEMORY			MRF 472
MEMORY	Description	Price	12.5 VDC, 27 MHz
2700	Description	\$ 5.00	
2708	1K x 8 Eprom		4 Watts output, 10 dB gain
2716/2516	2K x 8 5V single supply	9.99	\$1.69 each
2114/9114	IK x 4 Static	5.00	
4027	4K x 1 Dynamic Ram	2.99	CARBIDE CIRCUIT BOARD DRILL BITS
2117/4116	16K x 1 Dynamic Ram	5.00	for PCB Boards
2732-6	32K Eprom	39.95	5 mix for \$5.00
C.P.U.'s, Etc.			MURATA CERAMIC FILTERS
			SFD 455D 455 KHz \$2.00
MC6800P	Microprocessor	9.99	SFB 455D 455 KHz 1.60
MC 68B 2 1P	PIA	6.99	CFM 455E 455 KHZ 5.50
MC 6845P	CRT Controller	25.00	SFE 10.7 MA 10.7 MHz 2.99
MC 6850P	ACIA	4.99	
MC6852P	SSDA	5.00	ATLAS CRYSTAL FILTERS FOR ATLAS
8008-1	Microprocessor	5.00	HAM GEAR
8080A	Microprocessor	5.00	5.52 - 2.7/8
Z80A	Microprocessor	10.99	5.595 - 2.7/8/U
Z80	Microprocessor	8.99	5.645 - 2.7/8
Z80A	PIO	9.99	5.595500/4/cw YOUR CHOICE
Z80	\$10/0	22.50	5.595 - 2.7 USB \$12.99 each
Z80	\$10/0	22.50	5.595 - 2.7/8/L
8212	8 Bit input/output part		
		3.99	5.595 - 2.7 LSB
8251	Communication Interface	6.99	9.0 - USB/CW
TR1602/AY5-1013	UART	6.99	1010 11 01111151 1 157 150 111
TMS 1000NL	Four Bit Microprocessor	4.99	J310 N-CHANNEL J-FET 450 MHz
PT1482B	PSAT	5.99	Good for VHF/UHF Amplifier,
8257	DMA Controller	8.99	Oscillator and Mixers 3/\$1.00
3341	64 x 4 F1F0	3.00	
MM5316/F3817	Clock with alarm	5.99	AMPHENOL COAX RELAY
8741		60.00	26 VDC Coil SPDT #360-11892-13
8748	8 Bit Microcomputer with		100 Watts Good up to 18 GHz
	programmable/ erasable EPROM		\$19.99 each
MC1408L/6	6 Bit D/A	3.25	
COM2502		9.99	78M05 Same as 7805 but only ½ Amp @
COM2601		9.99	5 VDC 49¢ each or 10/\$3.00
CRYSTAL FILTERS			NEW TRANSFORMERS
TYCO 001-19880	Same as 2194F		F-18X 6.3 VCT @ 6 Amps \$6.99 ea.
10.7 MHz narrow			F-46X 24 V @ 1 Amp 5.99 ea.
3 dB bandwidth 1			F-41X 25.2 VCT @ 2 Amps 6.99 ea.
20 dB bandwidth			P-8380 10 VCT @ 3 Amps 7.99 ea.
40 dB bandwidth			P-8604 20 VCT @ 1 Amp 4.99 ea.
	nsertion loss dB max.		P-8130 12.6 VCT @ 2 Amps 4.99 ea.
Ripple I dB max.			K-32B 28 VCT @ 100 MA 4.99 ea.
\$3.99 each	CC. CT 7 PT 7000 OTHINS		E30554 Dual 17V @ lAmp ea. 6.99 ea.
- 47.77 each			2,00,04 Dudi 1/4 (w Thinp ed. 0.5) ed.
MRF454 same as	MRF458 12.5 VDC, 3-30 MHz		EIMAC FINGER STOCK #Y-302
80 Watts output,			36 in. long x $\frac{1}{2}$ in. \$4.99 each
ou watts output,	12 db gain \$17.55 each		Jo 111. Tolly A 2 111. 34.77 each

NO ORDERS UNDER \$10

SEMICONDUCTORS SURPLUS

2822 North 32nd Street, #1 • Phoenix, Arizona 85008 • Phone 602-956-9423

MRF 203	\$P.O.R.	BFW92A	\$ 1.00	UHF/VHF RF POWER TRANSISTORS
MRF216	19.47	BFW92	.79	CD2867/2N6439
MRF 221	8.73	MMCM913	14.30	60 Watts output
MRF226	10.20	MMCM2222	15.65	Reg. Price \$45.77
MRF 227	2.13	MMCM2369	15.00	SALE PRICE \$19.99
MRF238	10.00	MMCM2484	15.25	
MRF240	14.62	MMCM3960A	24.30	1900 MHz to 2500 MHz DOWNCONVERTERS
MRF 245	28.87	MWA110	6.92	Intended for amateur radio use
MRF247	28.87	MWA 120	7.38	Tunable from channel 2 thru 6
MRF 262	6.25	MWA 130	8.08	34 dB gain 2.5 - 3 dB noise
MRF314	12.20	MWA210	7.46	Warranty for 6 months
MRF406	11.33	MWA220	8.08	Model HMR II with dish antenna
MRF412	20.65	MWA 230	8.62	Complete Receiver and Power Supply
MRF 421	27.45	MWA310	8.08	\$225.00 (does not include coax)
MRF422A	38.25	MWA320	8.62	4 foot Yagi antenna only
MRF 422	38.25	MWA330	9.23	\$39.99
MRF 428	38.25	TIMASSO	3.23	Downconverter Kit - PCB and parts
MRF 428A	38.25	TUBES		\$69.95
MRF 426	8.37	6KD6	\$ 5.00	
MRF 426A	8.87	6LQ6/6JE6	6.00	Power Supply Kit - Box, PCB and parts
MRF449	10.61			\$49.99
MRF449A	10.61	6MJ6/6LQ6/6JE6C	6.00	Downconverter assembled
MRF450	11.00	6LF6/6MH6	5.00	\$79.99
MRF 450A	11.77	12BY7A	4.00	Power Supply assembled
MRF 452		2E26	4.69	\$59.99
	15.00	4X 150A	29.99	Complete Kit with Yagi antenna
MRF453	13.72	4CX 250B	45.00	\$109.99
MRF454	21.83	4CX250R	69.00	REPLACEMENT PARTS
MRF 454A	21.83	4CX300A	109.99	MRF 901 \$ 3.99
MRF 455	14.08	4CX350A/8321	100.00	MBD101 1.29
MRF455A	14.08	4CX350F/J/8904	100.00	.001 Chip Caps 1.00
MRF 472	2.50	4CX 1500B/8660	300.00	Power supply PCB 4.99
MRF474	3.00	811A	20.00	Downconverter PCB 19.99
MRF 475	2.90	6360	4.69	
MRF476	2.25	6939	7.99	Bogner down converter, industrial version. 1
MRF 477	10.00	6146	5.00	year guarantee \$225.00
MRF 485	3.00	6146A	5.69	
MRF 492	20.40	6146B/8298	7.95	
MRF 502	.93	6146W	12.00	36 PIN MOTOROLA BUS EDGE CONNECTORS
MRF 604	2.00	6550A	8.00	Gold plated contacts
MRF 629	3.00	8908	9.00	Dual 43/86 pin .156 spacing
MRF648	26.87	8950	9.00	Solder tail for PCB \$3.00 each
MRF901	3.99	4-400A	71.00	Al Store In-1991 Store Store
MRF 902	9.41	4-400C	80.00	CONTINUOUS TONE BUZZERS
MRF 904	3.00	572B/T160L	44.00	12 VDC \$2.00 each
MRF911	4.29	7289	9.95	SER RESIDENCE VAR THE PER PER PER PER PER PER PER PER PER PE
MRF5176	11.73	3-1000Z	229.00	110 VAC MUFFIN FANS
MRF 8004	1.39	3-500Z	129.99	New \$11.95 Used \$5.95
BFR90	1.00	OF ALLEGATION	3.00	
BFR91	1.25	TO-3 TRANSISTOR S	OCKETS	PL-259 TERMINATION 52 0hm 5 Watts
	1.50		/\$1.00	

NO ORDERS UNDER \$10

SEMICONDUCTORS SURPLUS

2822 North 32nd Street, #1 • Phoenix, Arizona 85008 • Phone 602-956-9423 64

2N2857JAN	\$ 2.50	2N6097 \$28.00	ORDERING INSTRUCTIONS
2N2949	3.60		, money order, or credit cards
2N2947	15.00	2N6368 22.99 welcome.	(Mastercharge and VISA only)
2N2950	4.60	2N6439 40.00 No perso	nal checks or certified personal
2N3375	8.00		or foreign countrys accepted.
2N3553	1.57		der or cashiers check in U.S.
2N3818	5.00		ly. Letters of credit are not
2N3866	1.00	40281/2N3920 7.00 acceptab	
2N3866JAN	2.50		num shipping by UPS is \$2.35 with
2N3866JANTX	4.00		e. Please allow extra shipping
2N3925	10.00		for heavy or long items.
2N3948	2.00		arts returned due to customer error
2N3950	25.00		subject to a 15% restock charge.
	3.00		are out of an item ordered, we
2N3959			
2N3960JANTX	10.00		to replace it with an equal or
2N4072	1.60		eart unless you specify not to,
2N4427	1.10		ll back order the item, or
2N4429	7.00		your money.
2N4877	1.00		S ARE SUBJECT TO CHANGE WITHOUT
2N4959	2.00		Prices superseade all previously
2N4976	15.00		ed. Some items offered are
2N5070	8.00		to small quantities and are
2N5071	15.00	420 MFD @ 400 VDC OR subject	to prior sale.
2N5108	4.00		ow have a toll free number but
2N5109	1.50	\$6.99 each we ask t	hat it be used for CHARGE ORDERS
2N5179	1.00	ONLY. I	f you have any questions please
2N5583	4.00	NEW ROTRON BISCUIT FANS use our	other number. We are open from
2N5589	6.00	Model BT2A1 115 VAC 8:00 a.m	n 5:00 p.m. Monday thru Saturday.
2N5590	8.00		coll free number for orders only
2N5591	11.00		528-3611.
2N5635	5.44	TORIN TA700 FANS NEW	
2N5636	11.60	Model A30340 JUMBO LE	D's MEDIUM LED's
2N5637	20.00	230 VAC @ .78 Amps Red	8/\$1.00 Red 6/\$1.00
2N5641	5.00	Will also work on 115 VAC Clear	
2N5643	14.00	\$29.99 each Yello	
2N5645	10.00	Green	
2N5842	8.00	DOOR KNOB CAPS Amber	
2N5849	20.00	470 pf @ 15 KV \$3.99 each	3/3/100
2N5942	40.00	Dual 500 pf @ 15 kV 5.99 each	NEW G.E. OPTO COUPLERS 4N26
2N5946	14.00	680 pf @ 6 KV 3.99 each	69¢ each or 10/\$5.00
2N5862	50.00	800 pf @ 15 KV 3.99 each	076 60611 01 10/37.00
2N6080	7.00	1000 pf @ 20 KV 5.00 each	MICRO-MINI WATCH CRYSTALS
2N6081		2700 pf @ 40 KV 5.99 each	
	10.00	2,00 pi (w 40 kV).99 each	32.768 Hz \$3.00 each
2N6082	11.00	NEW C USED BOD CHITCHES	NEW 2 inch POLING CREAKERS
2N6083	13.00	NEW & USED BCD SWITCHES	NEW 2 inch ROUND SPEAKERS
2N6084	14.00	3 switch with end plates	100 Ohm coil 99¢ each
2N6095	11.00	New \$8.99	DIACTIC TO 2 CONUCTO 1/01 00
2N6096	20.00	Used \$6.95	PLASTIC TO-3 SOCKETS 4/\$1.00

INTRODUCING SONY'S NEW DIGITAL DIRECT ACCESS RECEIVER!

only \$299⁹⁵

plus \$5.00 shipping

0

E

E

Revolutionary Direct Access Digital Shortwave Scanner

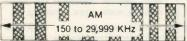
- . Continuous Scanning of LW, MW, SW, & FM Bands
- Instant Fingertip Tuning—No More Knobs!
- 6 Memories for Any Mode (AM, SSB/CW, & FM)
- Dual PLL Frequency Synthesized—No Drlft!

A WHOLE NEW BREED OF RADIO IS HERE NOW! No other short wave receiver combines so many advanced features for both operating convenience and high performance as does the new Sony ICF-2001. Once you have operated this exciting new radio, you'll be spoiled forever! Direct access tuning eliminates conventional tuning knobs and dials with a convenient digital keyboard and Liquid Crystal Display (LCD) for accurate frequency readout to within 1 KHz. Instant fingertip tuning, up to 8 memory presets, and continuous scanning features make the ICF-2001 the ultimate in convenience.

Compare the following features against any receiver currently available and you will have to agree that the Sony ICF 2001 is the best value in shortwave receivers today:

DUAL PLL SYNTHESIZER CIRCUITRY covers entire 150 KHz to 29.999 MHz band. PLL₁ circuit has 100 KHz step while PLL₂ handles 1 KHz step, both of which are controlled by separate quartz crystal oscillators for precise, no-drift tuning. DUAL CONVERSION SUPERHETERODYNE circuitry assures superior AM reception and high Image rejection characteristics. The 10.7 MHz IF of the FM band is utilized as the 2nd IF of the AM band. A new type of crystal filter made especially for this purpose realizes clearer reception than commonly used ceramic filters. ALL FET FRONT END for high sensitivity and interference rejection. Intermodulation, cross modulation, and spurious interference are effectively rejected. FET RF AMP contributes to superior image rejection, high sensitivity, and good signal to nolse ratio. Both strong and weak stations are received with minimal distortion.

EXTENDED SPECTRUM CONTINUOUS TUNING





A Enter Button

- B Signal Strength Indicator
- C Liquid Crystal Display

 D Memory Preset Buttons
- E Antenna Adjustment
- F SSB/CW Compensator
- G Execute Bar
- H Manual Tuning Buttons
- I Scan Button
- J High/Low Limit Buttons

OPERATIONAL FEATURES

INSTANT FINGERTIP TUNING with the calculator-type key board enables the operator to have Instant access to any frequency in the LW, MW, SW, and FM bands. And the LCD digital frequency display confirms the exact, drift-free signal being received. AUTOMATIC SCANNING of the above bands. Continuous scanning of any desired portion of the band is achieved by setting the "L₁" and "L₂" keys to define the range to be scanned. The scanner can stop automatically on strong signals, or it can be done manually. MANUAL SEARCH is similar to the manual scan mode and is useful for quick signal searching. The "UP" and "DOWN" keys let the tuner search for you. The "FAST" key increases the search rate for faster signal detection. MEMORY PRESETS. Six memory keys hold desired stations for instant one-key tuning in any mode (AM, SSB/CW, and FM), and also, the "L₁" and "L₂" keys can give you two more memory slots when not used for scanning. OTHER FEATURES: Local, normal, DX sensitivity selector for AM; SSB/CW compensator; 90 min. sleep timer; AM Ant. Adjust.

SPECIFICATIONS

CIRCUIT SYSTEM: Fm Superheterodyne; AM Dual conversion superheterodyne. SIGNAL CIRCUITRY: 4 IC's, 11 FET's, 23 Transistors, 16 Diodes. AUXILIARY CIRCUITRY: 5 IC's, 1 LSI, 5 LED's, 25 Transistors, 9 Diodes. FREQUENCY RANGE: FM 76-108 MHz; AM 150-29,999 KHz. INTERMEDIATE FREQUENCY: FM 10.7 MHz.; AM 1st 66.35 MHz., 2nd 10.7 MHz. ANTENNAS: FM telescopic, ext. ant. terminal; AM telescopic, built-in ferrite bar, ext. ant. terminal. POWER: 4.5 VDC/120 VAC DIMENSIONS: 121/4 (W) X 21/4 (H) X 63/4 (D). WEIGHT: 3 lb. 15 oz. (1.8 kg)



SPECTRONICS, SPECTRONICS

1009 GARFIELD ST. OAK PARK, IL. 60304

(312)848-6777



ULLET ELECTRON

P.O. Box 401244-E

Garland, TX, 75040

(214) 278-3553

The Greatest Breakthrough In Electronic Music Ever!



Now you can play hundreds of songs using the Bullet Super Music Maker. The unit features a single factory programmed microprocessor IC that comes with 20 pre programmed short tunes. By adding the additional PROMS (2708's) the system can be expanded to play up to 1000 notes per PROM. Just think ... a compact electronic instrument that will play dozens, hundreds or even thousands of selections of music. The kit comes with all electronic components (less the PROM), and a drilled, plated and screened PC Board which measures 4" x 4%". The 7 watt amplifier section is on the same PC board and drives an 8 ohm speaker (not included), from a whisper to ear splitting volume. Since the unit works on 12 VDC or 12 VAC*, vehicle or portable operation is possible. What do you get for \$24.95? Everything but a speaker, transformer, case, switches, and PROM. Additional 2708 albums containing popular tunes are available for \$15.00 each or you can program your own PROMS using information provided with the kit instructions. Lists of available PROM albums are available on request. (Note: Unit plays electronic music one note at a time, it is not possible to play chords or a melody with harmony simultaneously.)

- * Envelope control gives decay to notes.
- "Next tune" feature allows sequential playing of all songs. * On board inverter allows single voltage (+12) operation.
 - **OPTIONAL ACCESSORIES**

DIP Switches One 8 pos., One 5 pos. (Can be directly soldered to PC Bd. to access tunes)

Rotary Switches Two 5 position 2.00/Set (For remote wiring to PC Bd. to access tunes)

Attractive Black Plastic Case 6.50

Wallplug Transformer (For operation on 117VAC house voltage)

Super Value Power Transformer

Well made, open frame transformer with mounting ears. Build a +5 and ±12 supply with Inexpensive parts. Free schematics of several designs. Primary 117VAC. SEC #1 15VAC @ .5A SEC #2 15 VAC @ .5A SEC #3 8VAC @ 2.5A. \$2.95

ORDER: BET-0005

7 Watt Audio Amp Kit \$5.95

SMALL, SINGLE, HYBRID IC AND COMPONENTS FIT ON A 2" x 3" PC BOARD (INCLUDED). RUNS ON 12 VDC. GREAT FOR ANY PROJECT THAT NEEDS AN INEXPENSIVE AMP. LESS THAN 3% THD @5 WATTS. COMPATIBLE WITH SE-01 SOUND KIT

Overvoltage Protection Kit \$6.95

Protect your expensive equipment from overvoltage conditions. Every computer should have one! Works with any fused DC power source from 10 to 20 volts up to 25 amps.

Y3-8910 PROGRAMMABLE SOUND GENERATOR

The AY3-8910 is a 40 pln LSI chip with three oscillators, three amplitude controls, programmable noise generator, three mixers, an envelope generator, and three D/A converters that are controlled by 8 BIT WORDS. No external pots or caps required. This chip hooked to an 8 bit microprocessor chip or Buss (8080, Z80, 6800 etc.) can be software controlled to produce almost any sound. It will play three note chords, make bangs, whistles, sirens, gunshots, explosions, bleets, whines, or grunts. In addition, it has provisions to control its own memory chips with two IO ports. The chip requires +5V @ 75ma and a standard TTL clock oscillator. A truly incredible

12.95 W/Basic Spec Sheet (4 pages)
60 page manual with S-100 interface instructions and several programming examples, \$3.00 extra

ZULU II CLOCK KIT X-RATED!

WITH CALENDAR AND NOX" CIRCUIT

- X-TRA VALUE: All the components and high quality plated G-10 PC Boards
- X-TRA CARE IN DESIGN: Easy Assembly! Large open layout.
 X-CELLENCE IN IDEAS: 5 years of designed products for the amateur radio
- X-CELLENCE IN INSTRUCTIONS: Clear step-by-step instructions with
- X-TRA FEATURES: There has never been a clock kit with so many features at

- any price:

 Unit operates on either 12 VAC or 12 VDC.

 On board QUARTZ XTAL TIMEBASE or 60Hz AC line freq. can be used.
 Automatic BATTERY BACKUP.
 Reads true 24 HOUR TIME and 31 DAY CALENDAR.
 Unique NOX. CIRCUIT activates readouts with a handclap followed by the
- date for 4 seconds. Or they can be turned on constantly.

 When used mobile readouts blank whe lightion is off.

 Special NOISE SUPPRESSION and battery reversal circuits

 Bright 1/2" LED's show hours, minute and seconds.

19.95 LESS CASE

ACCESSORIES


Custom High Impact Molded Case with Ruby Lens. Available in Blue or Tan.

\$6.50

117 VAC to 12 VAC Transformer

\$1.35

'9V Battery Not Included



Sound Effects Kit 18.50

The SE-01 Sound Effects Kit is a complete kit; all you need to build a programmable sound effects machine except a battery and speaker. Our kit is designed to really ring out the TI 76477 Sound Chip. Only the SE-01 provides you with additional circuitry that includes a PULSE GENERATOR, MUX OSCILLATOR and COMPARITOR to make more complex sounds a snap. We help you in building the kit with a clear, easy-to-follow construction manual and we show you how to easily program the unit. Other dealers will sell you the chip or a "kit" of parts but you are on your own to do the most difficult part...makeneat sounds! Within a short time after you build the SE-01 you can easily create Gunshots. Explosions, Space Sounds, Steam Trains and much more. We think the Bullet SE-01 is the best deal on the market but don't ask us, — ask the 15,000 happy SE-01 owners!

Complete Kit With Quality Plated PC Board \$18.50

(Less battery & speaker)

AUTO/VAN CLOCK KIT 16.95

- 12 Hr Format
- . 6 Digit 1/2" LED Readouts
- · Quartz XTAL Timebase
- · Alarm & Snooze Options
- Noise Filtering
- Easy Assembly 12 VDC
- 4 5/8" x 3" x 1 1/2"
- · All Parts!

ULTRASONIC RELAY KIT

Invisible Beam Works Like A Photo Electric Eye. COMPLETE KIT . All Parts & PC Board. Use Up To 25 Ft. Apart. \$21.50

Optional entry delay and Alarm Timeout Circuit will source or sink up to 200 MA

PARTS

LM3046	(CA3046) Xistor Array	75
RCA 40430	400V 6A TRIAC TO-66	75
LM567	Tone Decoder	99
CD4046	PLL CMOS	99
LM3302	Quad Comparator	89
2SC 1849	High Freg. NPN TO-92	6/1.00
MPS A 20	NPN General Purpose	B/1.00
TL490	Bar/Graph Driver w/specs .	2.50
7812	12V 1A Regulator	99
7805	5V 1A Regulator	99
78M05	5V %A Reg. TO-5 (Hse #)	60
LM3911	Temp. Transducer w/specs	1.10
555	Timer IC	49
2N6028	P.U.T. w/specs	50
IL-1	Opto Isolator w/specs	60
LM377	Dual LM380 w/specs	1.09
T1P-30	PNP Power TO-220	
SCR	Sensitive Gate 200V 4A	7/1.00
SCR	Sensitive Gate 600V	
	4A RCA	3/1,00

Trigger diode for triacs in GE ST-2 AC phase control operation

TO-3 P.C. BOARD HEATSINK

Perfect for power transistors, or 309 and 340K series voltage regulators.



3/1.10

Thermolov H6014

THE PERFECT TRANSFORMER

117VAC primary. 12VAC secondary @ 200ma Great for all your CMOS, or low power TTL projects. PC board mount. ORDER:

99¢ ea. 3/\$2.50 XFMR 03 Size: 1.5" W x 1.25" D x 1.25" H

Special Purchase 2N3055



115W NPN POWER TRANSISTOR TO-3

Most popular transistor for power supplies, audlo amps, switching, etc.

Limit 20 per customer

CALL OR WRITE TODAY FOR FREE CATALOG

- NO C.O.D
- * SEND CHECK, M.O., OR CREDIT CARD #
- PHONE ORDERS ACCEPTED ON VISA/MASTER CHARGE ONLY (214) 278-3553
- - * ADD 5% FOR SHIPPING
 - * ORDERS UNDER \$10 ADD 75 HANDLING
 - * TEX. RES. ADD 5% TAX
 - * FOREIGN ORDERS (EXCEPT CANADA) ADD 10% (20% FOR AIRMAIL

the first name in Counters!

9 DIGITS 600 MHz



ranty
AC-1 AC adapter
BP-1 Nicad pack #AC
Adapter/Charger
OV-1, Micro-power Oven

The CT-90 is the most versatile, feature packed counter available for less than \$300.00! Advanced design features include, three selectable gate times, nine digits, gate indicator and a unique display hold function which holds the displayed count after the input signal is removed Also, a 10mHz TCXO time base is used which enables easy zero beat calibration checks against WWV. Optionally; an Internal nicad battery pack, external time base input and Micropower high stability crystal oven time base are available. The CT-90, performance you can count on'

SPECIFICATIONS:

WIRED 20 Hz to 600 MHz

Less than 10 MV to 150 MHz Less than 50 MV to 500 MHz Resolution 0.1 Hz (10 MHz range)

1.0 Hz (60 MHz range) 10.0 Hz (600 MHz range)

Display: 9 digits 0.4" LED Time base: Standard 10.000 mHz, 1.0 ppm 20-40°C.

Optional Micro-power oven-0.1 ppm 20-40°C 8-15 VAC @ 250 ma

7 DIGITS 525 MHz \$9995

SPECIFICATIONS:

20 Hz to 525 MHz Less than 50 MV to 150 MHz Range: Sensitivity: Less than 150 MV to 500 MHz Resolution; 1.0 Hz (5 MHz range)

10.0 Hz (50 MHz range) 100.0 Hz (500 MHz range) 7 digits 0.4" LED

Display: 1.0 ppm TCXO 20-40°C Time base: 12 VAC @ 250 ma

The CT-70 breaks the price barrier on lab quality frequency counters. Deluxe features such as three frequency ranges - each with pre-amplification, dual selectable gate times, and gate activity indication make measurements a snap. The wide frequency range enables you to accurately measure signals from audio thru UHF with 1.0 ppm accuracy - that's .0001%! The CT-70 is the answer to all your measurement needs, in the field, lab or ham shack.



PRICES: CT-70 wired, I year warranty CT-70 Kit, 90 day parts war-

\$99.95 3.95

AC-1 AC adapter BP-1 Nicad pack + AC adapter/charger 12.95



7 DIGITS 500 MHz \$79 95 WIRED

PRICES:

adapter/charger

MINI-100 wired, I year warranty MINI-100 Kit, 90 day part 59.95 AC-Z Ac adapter for MINI-BP-Z Nicad pack and AC

3.95

Here's a handy, general purpose counter that provides most counter functions at an unbelievable price. The MINI-100 doesn't have the full frequency range or input impedance qualities found in higher price units, but for basic RF signal measurements, it can't be beat' Accurate measurements can be made from 1 MHz all the way up to 500 MHz with excellent sensitivity throughout the range, and the two gate times let you select the resolution desired. Add the nicad pack option and the MINI-100 makes an ideal addition to your tool box for "in-the-field" frequency checks and repairs.

SPECIFICATIONS:

Range 1 MHz to 500 MHz Sensitivity Less than 25 MV Resolution 100 Hz (slow gate) 1.0 KHz (fast gate) 7 digits, 0.4" LED 2.0 ppm 20-40°C Display:

Time base: 5 VDC @ 200 ma

8 DIGITS 600 MHz \$159 % WIRED



SPECIFICATIONS:

20 Hz to 600 MHz Range: Sensitivity:

Resolution: 1.0 Hz (60 MHz range) 10.0 Hz (600 MHz range) 8 digits 0.4" LED

2.0 ppm 20-40°C 110 VAC or 12 VDC

Display. Time base: Power.

Less than 25 mv to 150 MHz

The CT-50 is a versatile lab bench counter that will measure up to 600 MHz with 8 digit precision. And, one of its best features is the Receive Frequency Less than 150 mv to 600 MHz Adapter, which turns the CT-50 into a digital readout for any receiver. The adapter is easily programmed for any receiver and a simple connection to the receiver's VFO is all that is required for use. Adding the receiver adapter in no way limits the operation of the CT-50, the adapter can be conveniently switched on or off. The CT-50, a counter that can work double duty!



schematic)

CT-50 wired, I year warranty CT-50 Kit, 90 day parts

warranty RA-1, receiver adapter kit RA-1 wired and pre-programmed (send copy of receiver

14.95 29 95

\$159.95

DIGITAL MULTIMETER \$99 % WIRED

DM-700 wired I year warranty \$99.95 DM-700 Kit, 90 day parts 79 95 AC-1, AC adaptor 3.95 BP-3. Nicad pack +AC adapter/charger 1995

The DM-700 offers professional quality performance at a hobbyist price. Features include; 26 different ranges and 5 functions, all arranged in a convenient, easy to use format. Measurements are displayed on a large 31/2 digit, 1/2 Inch LED readout with automatic decimal placement, automatic polarity, overrange Indication and overload protection up to 1250 volts on all ranges, making it virtually goof-proof! The DM-700 looks great, a handsome, jet black, rugged ABS case with convenient retractable tilt bail makes it an Ideal addition to any shop.

SPECIFICATIONS:

DC/AC volts: 100 uV to 1 KV. 5 ranges

0.1 uA to 2.0 Amps, 5 ranges 0.1 ohms to 20 Megohms, 6 ranges current Resistance Input 10 Megohms, DC/AC volts

impedance 10.1% basic DC volts Accuracy: 4 'C' cells

AUDIO SCALER

2.95

For high resolution audio measurements, multiplies UP in frequency

Great for PL tones Multiplies by 10 or 100

MP-1. Probe kit

0.01 Hz resolution \$29.95 Kit \$39.95 Wired



against color TV signal,

elescopic whip antenna - BNC plug. . .

High impedance probe, light loading Low pass probe, for audio measurements

Color burst calibration unit, calibrates counter

Direct probe, general purpose usage Tilt bail, for CT 70, 90, MINI-100.

PHONE ORDERS CALL 716-586-3950

ACCESSORIES

COUNTER PREAMP

For measuring extremely weak signals from 10 to 1,000 MHz. Small size, powered by plug transformer-included.

 Flat 25 db gain
 BNC Connector BNC Connectors

 Great for sniffing RF with pick-up loop \$34.95 Kit \$44.95 Wired

ramsey electronic's, inc. 2575 Baird Rd. Penfield, NY 14526



\$ 7.95

15.95

15.95

12.95

3.95

Satisfaction guaranteed examine for 10 days if not pleased return in ariginal form for refund. Add 5% for shipping insurance to a maximum of \$10. Overseas add 15% COD add \$2. Orders under \$10. add \$1.50. NY residents add 27% tos.

Save on Scanners! **NEW Products!**

Chances are the police, fire and weather emergencies you'll read about in tomorrow's paper are coming through on a Bearcat scanner right now. Bearcat scanners bring the real live excitement of action news into your home or car. With a Bearcat scanner you can monitor the exciting two-way radio conversations of police and fire departments. intelligence agencies, mobile telephones, energy/oil exploration crews, and more.

Some Bearcat scanners can even monitor aircraft transmissions! You can actually hear the news before it's news. If you do not own a Bearcat scanner for yourself, now's the time to buy your scanner from Communications Electronics. Choose the Bearcat scanner that's right for you, then call our tollfree number to place your order with your

Visa or Master Charge

We give you excellent service, because CE distributes more scanners worldwide than anyone else. Our warehouse facilities are equipped to process thousands of scanner orders every week. We also export scanners to over 300 countries and military installations. Almost all items are in stock for quick shipment, so if you're a person who prefers fact to fantasy and who needs to know what's really happening around you, order your Bearcat brand scanner today from Communications Electronics.

Bearcat® 300
The Ultimate Synthesized Scanner!
List price \$549.95/CE price \$349.00
4-Band, 50 Channel • Service Search • Nocrystal scanner • AM Aircraft and Public
Service bands. • Priority Channel • AC/DC Bands: 32-50, 118-136 AM, 144-174, 421-512 MHz. The Bearcat 300 is the most advanced automatic scanning radio that has ever been offered to the public. Since the Bearcat 300 has over 2,100 active frequencles in memory, you can touch one button and search any of many preprogrammed services such as police, fire, aircraft and government. Of course, you still can program your own frequencies and monitor up to 50 channels at once. Since the Bearcat 300 uses a bright green fluorescent digital display, it's ideal for mobile applications. The Bearcat 300 now has these added features: Service Search, Display Intensity Control, Hold Search and Resume Search keys, Separate Band keys to permit lock-in/lock-out of any bandfor more efficient service search.

Bearcat® 250
List price \$429.95/CE price \$279.00
50 Channels • Crystalless • Searches
Stores • Recalls • Digital clock • AC/DC
Priority Channel • 3-Band • Count Feature.
Frequency range 32-50, 146-174, 420-512 MHz.

The Bearcat 250 performs any scanning function you could possibly want. With push button ease you can program up to 50 channels for automatic monitoring. Push another button and search for new frequencies. There are no crystals to limit what you want to hear. A special search feature of the Bearcat 250 actually stores 64 frequencies and recalls them, one at a time, at your convenience. Automatic "count" remembers how often frequencies are activated by transmission so you know where the action is. Decimal display shows the channel, frequency and other programmed features



Bearcat® 220 List price \$449.95/CE price \$289.00

Aircraft and public service monitor. Frequency range 32-50, 118-136 AM, 144-174, 420-512 MHz. The Bearcat 220 is one scanner which can monitor all public service bands plus the exciting AM aircraft band channels. Up to twenty frequencies may be scanned at the same time.

Not only does this new scanner feature normal search operation, where frequency limits are set and the scanner searches between your pro-grammed parameters, it also searches marine or aircraft frequencies by pressing a single button. These frequencies are already stored in memory so no reprogramming is required. The Bearcat 220 is crystalless and features push button programming of desired frequencies. A decimal display indicates channels, frequencies and operations as progammed into the scanner. The lockout feature lets you skip frequencies not of current interest. The Bearcat 220 also features a Priority channel, Dual scanning speeds, Patented track tuning, Direct channel access and AC/DC operation.

NEW! Bearcat® 210XL List price \$349.95/CE price \$229.00 18 Channels • 3 Bands • Crystalless • AC/DC Frequency range: 32-50, 144-174, 421-512 MHz. The Bearcat 210XL scanning radio is the second general

ation scanner that replaces the popular Bearcat 210 and 211. It has almost twice the scanning capacity of the Bearcat 210 with 18 channels plus dual scanning speeds and a bright green fluorescent display. Automatic search finds new frequencies. Features scan delay, single antenna, patented track tuning and more!

NEW! Bearcat® 160
List price \$299.95/CE price \$189.00
16 Channels • 3 Bands • AC only • Priority Dual Scan Speeds • Direct Channel Access Frequency range: 32-50, 144-174, 440-512 MHz. Would you believe...the Bearcat 160 is the least expensive Bearcat crystalless scanner.

This scanner presents a new dimension in scanning form and function. Look at the smooth keyboard. No buttons to punch. No knobs to turn. Instead, finger-tip pads provide control of all scanning operations, including On/Off, Volume and Squelch. The Bearcat 160 features 16-channel monitoring of the most popular public service bands. And to locate more of what you're listening for, Electra introduces another operating conven ience: Manual Search. Used with Automatic Search it simplifies seeking and finding unknown but active frequencies. Of course the Bearcat 160 incorporates other advanced Bearcat features such as Priority, Direct Channel Access, Dual Scan Speeds, Automatic Channel Lockout, Scan Delay and Auxiliary. All this performance in sleek, contemporary styling. And at a price so low, it astounds even usl

Bearcat® 5
List price \$134.95/CE price \$94.00
8 Crystal Channels • 3 Bands • AC only
Frequency range: 33-50, 146-174, 450-508 MHz.
The Bearcat 5 is a value-packed crystal scanner built for

the scanning professional — at a price the first-time buyer can afford. Individual lockout switches.

Bearcat® Four-Six ThinScan

List price \$189.95/CE price \$124.00
Frequency range: 33-47, 152-164, 450-508 MHz.
The Incredible, new Bearcat Four-Six Thin Scan" Is like having an information center in your pocket. This three band, 6 channel crystal controlled scanner has patented Track Tuning on UHF. Scan Delay and Channel Lockout. Measures 2% x 6% x 1% Includes rubber ducky antenna. Order crystals for each channel. Made in Japan.



50-Channel Bearcat 300



20-Channel Bearcat 220

OTHER BEARCAT ACCESSORIES

SP50 AC Adapter for Bearcat ThinScan"	\$9.00
SP51 Battery Charger for Bearcat ThinScan"	\$9.00
SP58 Carrying Case for Bearcat ThinScan	12.00
	12.00
FB-W Frequency Directory for Western U.S.A \$	
B-4 1.2 V AAA NI-Cad's for Bearcat ThinScan	\$9.00
A-135cc Crystal certificate	\$3.00
Add \$3.00 shipping for all accessories ordered at the sam	etime

INCREASED PERFORMANCE ANTENNAS

If you want the utmost in performance from your Bearcat scanner, it is essential that you use an external antenna. We have two base and mobile antennas specifically designed for receiving all bands. Order #A60 is a magnet mount mobile antenna and #A70 is an all band base station antenna. Both antennas are \$35.00 each and \$3.00 per antenna for UPS shipping In the continental United States

TEST ANY BEARCAT SCANNER

Test any Bearcat scanner purchased from Communications Electronics™ for 31 days before you decide to keep it. If for any reason you are not completely satisfied, return it in original condition with all parts in 31 days, for a prompt refund (less shipping/handling charges)

MADE BY ELECTRA

Since all Bearcat scanners are products of Electra Company, a Division of Masco Corporation of Indiana, you can be assured of the finest monitor radios available in the world. With your Bearcat scanner, you will receive a complete set of simple operating instructions and a one-year limited warranty from Electra. If service is ever required for any Bearcat scanner, just send your receiver to an Electra national service center.

BUY WITH CONFIDENCE

All Bearcat scanners are extraordinary scanning instruments. They provide vinually any scanning function that the most professional monitor could require. To get the fastest delivery from CE of any Bearcat scanner, send or phone your order directly to our Scanner Distribution Center." Be sure to calculate your price using the CE prices in this ad. Michigan residents please add 4% sales tax. Written purchase orders are accepted from approved government agencies and most well rated firms at a 10% surcharge for net 10 billing. All sales are subject to availability. All sales on accessories are final. Prices, terms and specifications are subject to change without notice. Out of stock items will be placed on backorder automatically unless CE is instructed differently. Most products that we'sell have a manufacturer's warranty. Free copies of warranties on these products are available prior to purchase by writing to CE. International orders are invited with a \$20.00 surcharge for special andling in addition to shipping charges. All shipments are F.O.B. Ann Arbor, Michigan. No COD's please. Non-certified and foreign checks require four weeks bank clearance.

Mail orders to: Communications Electronics," Box 1002, Ann Arbor, Michigan 48106 U.S.A. Add \$6.00 per scanner or phone product for U.P.S. ground shipping, or \$12.00 for faster U.P.S. air shipping to some locations. If you have a Master Charge or Visa card, you may call anytime and place a credit card order. Order toll free in the U.S.A. 800-521-4414. If you are outside the U.S. or in Michigan, dial 313-994-4444. Dealer inquirles invited. All order lines at Communications Electronics are staffed 24 hours. Mail orders to: Communications Electronics

We invite you to join the over two-million Bearcat scanner owners that hear the news before its news. Please order today at no obligation to assure prompt delivery.

Scanner Distribution Center" and CE logos are trade-

marks of Communications Electronics."
† Bearcat and Freedom Phone are federally registered trademarks of Electra Company, a Division of Masco Corporation of Indiana

Copyright °1980 Communications Electronics"




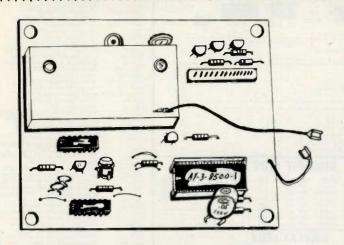






We're first with the best."





VIDEO GAME BOARD

With General Instruments AY-3-8500 Game Chip

All boards complete and populated. Board features 3 popular games: HOCKEY, TENNIS & HANDBALL, Also features 3 distinct electronic sounds to accent scoring, paddle contact and side rebounds. Two speed ball control, paddle size control, and on screen digital scoring. Complete with video modulator and schematic. 1 or 2 player - Satisfaction Guaranteed - Board has 14 pin Molex connector, so you can add your own speaker, pots, and switches. Video Modulator alone worth \$5.95. Order now while supply lasts. Limited Quantity. Works on 8 to 15 Volts

\$4.45 Each or Buy 3 for \$12.00

CASE FOR ABOVE

(Some Modification to Board Necessary) High Impact Plastic - No End Panels \$2.99

SUPER CUSTOM IC #17564-4

Has a C-MOS oscillator, Decade Counter Decoder/ Driver. At the push of a button will flash a LED 24 times. At the end of which it will display the number of times it has gone through the cycle, up to 99. Variable speed pulses - Perfect for timing. FULL DATA - \$1.00

PUSH BUTTON SWITCH

Normally Closed

6/\$1.25

MICROWAVE DIODE For Down Converters

5082 - 2835

\$1.50 or 5 For \$6.00

LAB-BENCH VARIABLE \$12.00 KIT POWER SUPPLY KIT 5 to 20 VDC at 1 AMP. Short circuit protected by current limit. Uses IC regulator and 10 AMP Power Darlington. Very good regulation and low ripple. Kit includes PC Board, all parts, large heatsink and shielded transformer. 50 MV. TYP. Regulation.


RCA SENSITIVE GATE TRIAC

TO-5 CASE. HOUSE #40531 ALSO SAME AS T2300D. 2.5 AMPS 400 PIV

5/\$1,19

Perfect for Dimmers. Color Organs, etc. PC LEADS





Digital Research Exclusive 4 DIGIT FLUORESCENT **CLOCK MODULE**

A super fantastic car clock module, or desk clock. Four bright, blue-green digits .33 inches tall and very pleasing to the eye.

FEATURES:

CMOS - 3MA Max. Current Display can be dimmed Display Off, but clock continues to count Crystal controlled accuracy Small physical size 21/2 x 2 x 5/8 On-Board hours and minute set switches

All you need to make this exceptional time piece work is + 12VDC.

12 Hour Model - \$5.95 or 3/\$15.00 24 Hour Model - \$6.95 or 3/\$18.00

REPEAT OF A SELL-OUT

4558 - Dual 741 in 8 Pin Mini Dip 4 for \$1.20



5 VOLT REED RELAY

An absolutely fantastic Item. Compare this price with any advertiser. While They Last! Normally Open. SPST. Turns on at 10 MA. Drops out at 5 MA

SUPER SPECIAL! 2/1.20 or 10/4.00

\$4.95

60 Hz CRYSTAL TIME BASE

(Complete Kit)
Uses MM5369 CMOS divider IC with high accuracy 3.579545 MHZ
Crystal. Use with all MOS CLock Chips or Modules. Draws only 1.5
MA. All parts, data and PC Board included. 100 Hz, same as above, except \$5.95. included. 10 except \$5.95.

D.C. HORN

VERY LOUD! 6-12 VDC Like Used In Smoke Alarms FANTASTIC SAVINGS Compare this true value

.60 ea. 4 For \$2.00

PMD-11K-60 (Darlington)

60 Volts. HFE 800-20K 12 Amps. PNP TO-3

150 Watts. By Lambda.

BRAND NEW! \$1.50

Crystal Super Savings 4.433618 MHZ 2/\$1.10

TIP 29C Power Transistor TO - 220 Case

30 Watts 100 Volt NPN 1 Amp LIMITED QUANTITY 3/\$1.25

Research: Parts

P.O. BOX 401247 • GARLAND, TEXAS 75040 • (214) 271-2461

TERMS: Add 50¢ postage, we pay balance. Orders under \$15 add 75¢ handling. No C.O.D. We accept VIsa, MasterCharge and American Express cards. Tex. Res. add 5% Tax. Foreign orders (except Canada) add 20% P&H. 90 Day Money Back Guarantee on

FOR THE NOVICE:

NEW, UPDATED EDITIONS OF OUR FAMOUS NOVICE CLASS STUDY GUIDE AND

- NOVICE STUDY GUIDE—SG7357—Here is a completely new study guide and reference book for the potential ham. This is not a question/answer memorization course. Electronic and radio fundamentals are presented and explained in an easy-to-understand fashion, preparing the beginner for the Novice exam. Includes the latest FCC amateur regulations, as well as application forms. Easily the best path into the exciting world of ham radio! \$4.95.
- NOVICE THEORY TAPES—CT7300—Startling Learning Breakthrough. You'll be astounded at how really simple the theory is when you hear it explained on these tapes. Three tapes of theory and one of questions and answers from the latest Novice exams give you the edge you need to breeze through your exam. 73 is interested in helping get more amateurs, so we're giving you the complete set of our tapes for the incredibly low price of ONLY \$15.95.*

TEACHLS you the THEORY!

Scientists have proven that you learn faster by listening than by reading because you can play a cassette tape over and over in your spare time—even while you're driving! You get more and more info each time you hear it. You can't progress without solld fundamentals. These four hour-long tapes give you all the basics you'll need to pass the Novice exam easily. You'll have an understanding of the basics which will be invaluable to you for the rest of your life! Can you afford to take your Novice exam without first listening to these tapes? Set of 4-\$15.95.

> SPECIAL OFFER! BOTH NOVICE CLASS STUDY GUIDE AND NOVICE THEORY TAPES \$20,00 ORDER NP7300.

HANDBOOKS FOR THE HAMSHACK

- WORLD REPEATER ATLAS—BK7315—Completely updated, over 230 pages of repeater listings are indexed by location and frequency. More than 50 maps pinpoint 2000 repeater locations throughout the USA. Foreign listings include Europe, the Middle East, South American and Africa. \$4.95.
- THE PRACTICAL HANDBOOK OF AMATEUR RADIO FM REPEATERS—BK1185—by BIII Pasternak WA6ITF (author of 73 Magazines monthly column "Looking West") This Is the book for the VHF/UHF FMer, compiled from material submitted by over a hundred individuals, clubs, organizations and equipment manufacturers. A "must have" for your ham shack shelf. \$9.95.

 WORLD RADIO TV HANDBOOK 1981, 35TH EDITION—BK1184—This book is the bible of international broadcasters, providing the only authoritative source of exact Information about broadcasting and TV stations world wide. This 1981 edition is completely revised, giving comprehensive coverage of short, medium and long wave, 560 pages of vital aspects of world listening. \$16.50.



OTHER STUDY GUIDES

- ADVANCED CLASS LICENSE STUDY GUIDE—SG1081—Ready to upgrade your license? To prevent retaking the FCC theory exam, you need the 73 Advanced theory guide. SSB, antenna theory, transmitters, and electronics measuring techniques are covered in detail in this easy-to-follow study guide. Special modes and techniques, such as RTTY, are also treated. An engineering degree is not necessary to master the Advanced theory—try this book before visiting the examiner's office! \$6.95.* (Published by TAB Books previous to recent changes in FCC exam material.)
- EXTRA CLASS LICENSE STUDY GUIDE—SG1080 Before going for your 1 x 2 call, it pays to be a master of the Extra class electronics theory. This study guide is the logical extension of the 73 theory course. All the theory necessary to pass the exam is presented. Antennas, transmission lines, swr are discussed, as well as noise, propagation, and specialized communication techniques. This book is not a classroom lecture or memorization guide, but rather a logical presentation of the material that must be understood before attempting the Extra exam. Save yourself a return trip to the FCC and try the 73 method first! \$5.95.
- •UNDERSTANDING AND PROGRAMMING MICROCOMPUTERS—BK7382—A valuable addition to your computing library. This two-part text includes the best articles that have appeared in 73 and Kilobaud Microcomputing magazines on the hardware and software aspects of microcomputing. Well-known authors and well-structured text helps the reader get involved. \$10.95°
- •40 COMPUTER GAMES—BK7381—Forty games in all in nine different categories. Games for large and small systems, and even a section on calculator games. Many versions of BASIC used and a wide variety of systems represented. A must for the serious computer gamesman. \$7.95°
- •SOME OF THE BEST FROM KILOBAUD/MICROCOMPUTING—BK7311—A collection of the best articles that have recently appeared in Kilobaud/ MICROCOMPUTING. Included is material on the TRS-80 and PET systems, CP/M, the 8080/8085/Z80 chips, the ASR-33 terminal. Data base management, word processing, text editors and file structures are covered too. Programming techniques and hardcore hardware construction projects for modems, high speed cassette interfaces and TVTs are also included in this large format, 200 plus page edi-
- HOBBY COMPUTERS ARE HERE! BK7322 If you want to come up to speed on how computers work... hardware and software... this is an excellent book. It starts with fundamentals and explains the circuits, and the basics of programming, along with a couple of TVT construction projects, ASCII-Baudot, etc. This book has the highest recommen-
- •THE NEW HOBBY COMPUTERS—BK7340—This book takes it from where "HOBBY COMPUTERS ARE HERE!" leaves off, with chapters on Large Scale Integration, how to choose a microprocessor chip, an introduction to programming, low cost I/O for a computer, computer arithmetic, checking memory boards . . . and much, much more! Don't miss this tremendous value! Only \$4,95.*

*Use the order card in the back of this magazine or Itemize your order on a separate piece of paper and mail to: 73 Radio Bookshop • Peterborough NH 03458. Be sure to include check or detailed credit card information. No C.O.D. orders accepted. Add \$1.00 handling charge. Note: Prices subject to change on books not published by 73 Magazine. Questions regarding your order? Please write to Customer Service at the above address. Please allow 4-6 weeks for delivery.

=73 TECHNICAL LIBRARY=

● BEHIND THE DIAL—BK7307—By Bob Grove. Get more fun out of shortwave listening with this interesting guide to receivers, antennas, frequencies and interference. \$4.95.*

● THE CHALLENGE OF 160—BK7309—Is the newest book in the 73 technical library, dedicated to 160 meter operating. Si Dunn provides all necessary information to get started on this unique band. The all-important antenna and ground systems are described in detail. The introduction contains interesting photos of Stew Perry's (the King of 160) shack. This reference is a must for new and experienced "Top Band" operators. Price: \$4.95.*

● IC OP-AMP COOKBOOK—BK1028—by Walter G. Jung. Covers not only the basic theory of the IC op amp in great detail, but also includes over 250 practical circuit applications, liberally il-

lustrated. 592 pages, 51/2 × 81/2, softbound. \$12.95.



● THE POWER SUPPLY HANDBOOK — BK7305—Need a power supply for a gadget you're building? In the POWER SUPPLY HANDBOOK there are dozens ready to-build, plus detailed steps for designing your own. There are circuits and parts lists for all kinds of supplies, ranging from simple DC types to highly stable regulated versions. If you need a circuit to convert a DC voltage to a higher or lower voltage, turn DC into AC, or AC to DC—then this is the book you need. With more than 400 pages, you should be able to find just the circuit you need. Without a doubt one of the best power supply source books available, compiled by the editors of 73. \$9.95.*



Publisher's Closeout Sale—Save 50% (While Supplies Last) -

• WEATHER SATELLITE HANDBOOK-BK7370-by Dr. Raiph E. Taggart WB8DQT. Valuable information in this edition will not be included in the newest edition of the Weather Satellite Handbook (available in Spring 1981). Chapters such as "How to Build an Electronic Timer for Satellite Tracking" and "Building an Automatic Control for the Satellite Receiving Station" will no longer be available when this edition is out of print. This is a good entry level text for those discovering the exciting use of weather satellites. Regularly \$4.95, SPECIAL SALE PRICE \$2.50.

• THE NEW RTTY HANDBOOK—BK7347—is a new edition and the only up-to-date RTTY book available. The state of the art has been changing radically and had made all previous RTTY books absolete. It has the latest circuits, great for the newcomer and ex-

• PROPAGATION WIZARD'S HANDBOOK-BK7302-by J. H. Nelson. When sunspots riddled the worldwide communications networks of the 1940's, John Henry Nelson looked to the planets for an answer. The result was a theory of propagation forecasting based upon interplanetary alignment that made the author the most reliable forecaster in America today. The book provides an enlightened look at communications past, present, and future, as well as teaching the art of propagation forecasting. \$6.95.*

●SSB...THE MISUNDERSTOOD MODE—BK7351—by James B. Wilson, Single Sideband Transmission...thousands of us use it every day, yet it remains one of the least understood facets of amateur radio. J. B. Wilson presents several methods of sideband generation, amply illustrated with charts and schematics, which will enable the ambitious reader to construct his own sideband generator. A must for the technically-serious hams, \$5.50.*

• MASTER HANDBOOK OF HAM RADIO CIRCUITS-BK1033- This is an encyclopedia of amateur radio circuits, gleaned from past issues of 73 Magazine and carefully selected according to application. You'll find many you've never seen before, some new twists on the tried and true, and several that have been long forgotten but are well worth remembering. Where your interest ranges from ragchewing to EME, from CW to slow-scan TV, from DX to county nets, this handbook will be a welcome addition to your shack, \$8.95.





•OWNER REPAIR OF RADIO EQUIPMENT—BK7310—Frank Glass K6RQ shares over 40 years of operating, servicing, and design experience in this book which ranges from the elementary to the highly technical written for the top engineers in the field. It is written in narrative style on the subjects of electronic servicing, how components work, and how they are combined to provide communication equipment. This book will help you understand the concepts required to service your own station equipment, \$7.95.

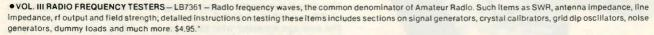
• TOOLS & TECHNIQUES FOR ELECTRONICS—BK7348—by A. A. Wicks is an easy-to-understand book written for the beginning kit builder as well as the experienced hobbyist. It has numerous pictures and descriptions of the safe and correct ways to use basic and specialized tools for electronic projects as well as specialized metal working tools and the chemical aids which are used in repair shops. \$4.95.*

● THE CONTEST COOKBOOK—BK7308—reveals the secrets of the contest winners (Domestic, DX and specialty contests), complete with photos and diagrams of equipment used by the top scorers. Find out how to make 150 contacts in one hour.

*Use the order card in the back of this magazine or itemize your order on a separate piece of paper and mail to: 73 Radio Bookshop • Peterborough NH 03458. Be sure to include check or detailed credit card information. No C.O.D. orders accepted. Add \$1.00 handling charge. Note: Prices subject to change on books not published by 73 Magazine. Questions regarding your order? Please write to Customer Service at the above address. Please allow 4-6 weeks for delivery.


TEST EQUIDMENT

- RF AND DIGITAL TEST EQUIPMENT YOU CAN BUILD -- BK1044 -- Bt burst function. square wave generators, variable length pulse generators - 100 kHz marker, I-f and rf sweep generators, audio osc, afirt signal injector, 146 MHz synthesizer, digital readouts for counters, several counters, prescaler, microwave meter, etc. 252 pages. \$5.95.
- VOL. I COMPONENT TESTERS LB7359 . . . how to build transistor testers (8), diode testers (3), IC testers (3), voltmeters and VTVMs (9), ohmmeters (8 different kinds), inductance (3), capacity (9), Q measurement, crystal checking (6), temperature (2), aural meters for the blind (3) and all sorts of miscellaneous data on meters...using them, making them more versatile, making standards. Invaluable book. \$4.95.*
- VOL. II AUDIO FREQUENCY TESTERS LB7360 . . . jam packed with all kinds of audio frequency test equipment. If you're into SSB, RTTY, SSTV, etc., this book is a must for you...a good book for hi-fi addicts and experimenters, too! \$4.95.
- VOL. IV IC TEST EQUIPMENT LB7362 Become a troubleshooting wizard! In this fourth volume of the 73 TEST EQUIPMENT LIBRARY are 42 home construction projects for building test equipment to work with your ham station and In servicing digital equipment. Plus a cumulative index for all four volumes for the 73 TEST EQUIPMENT LIBRARY, \$4.95.






----- THE WELL-EQUIPPED HAM SHACK=



- THE MAGIC OF HAM RADIO BK7312 by Jerrold Swank, W8HXR begins with a brief history of amateur radio and of Jerry's Involvement in it. Part 2 details many of ham radio's heroic moments. Hamdom's close tles with the continent of Antarctica are the subject of Part 3. In Part 4 the strange and humorous sides of ham life get their due. And what of the future? Part 5 peers into the crystal ball. \$4.95.
- A GUIDE TO HAM RADIO BK7321 by Larry Kahaner WB2NEL. What's Amateur Radio all about? You can learn the basics of this fascinating hobby with this excellent beginner's guide. It answers the most frequently asked questions in an easy-going manner, and it shows the best way to go about getting an FCC license. A Guide to Ham Radio is an ideal introduction to a hobby enjoyed by people around the world. \$4.95.
- ♦ HOW TO BUILD A MICROCOMPUTER—AND REALLY UNDERSTAND IT—BK7325—by Sam Creason. The electronics hobbyist who wants to build his own microcomputer system now has a practical "How-To" guidebook. This book is a combination technical manual and programming guide that takes the hobbyist step-by-step through the design, construction, testing and debugging of a complete microcomputer system. Must reading for anyone desiring a true understanding of small computer systems. \$9.95.



• LIBRARY SHELF BOXES - These sturdy white, corrugated, dirt-resistant boxes each hold a full year of 73, Kilobaud Microcomputing or 80 Microcomputing. With your order, request self-sticking labels for any of the following: 73, Kilobaud Microcomputing, 80 Microcomputing, CQ, QST, Ham Radio, Personal Computing, Radio Electronics, Interface Age, and Byte. Order 1 -BX1000 - for \$2,00°; order 2-7 - BX2002 - for \$1.50 each*; order 8 or more - BX1002 - for \$1.25 each*



Style Y



Style W

■QSL CARDS – 73 turns out a fantastic series of QSL cards at about half the cost of having them done elsewhere because they are run as a fill-in between printing books and other items in the 73 Print Shop 250 Style W – QW0250 – for \$8.95*; 500 Style W – QW0250 – for \$13.95*; 250 Style X – QX0250 – for \$8.95*; 500 Style X – QX0500 – for \$13.95*; 250 Style Y – QY0250 – for \$8.95*; 500 Style Y – QY0500 – for \$13.95.* Allow 6-12 wks. for delivery.



Style X

 BACK ISSUES—Complete your collection; many are prime collectables now, classics in the field! A full collection is an invaluable compendium of radio and electronics knowledge!

ST0000—Single back issue before July 1980—\$3.00 ST0250—Single back Issue after July 1980—\$3.50

ST0500-5 your choice-\$8.75

ST1000—10 your choice—\$14.00 ST2500—25 our choice—\$12.00

ST2501-25 your choice-\$25.00

• FREE BACK ISSUE CATALOGS are yours for the asking...specify 73 Magazine and/or Kilobaud Microcomputing back issue catalog when you send your name and address to us on a postcard.



• Preserve and protect your collection for a lifetime! Order these handsome red binders with gold lettering. \$7.50 for 1, 3 for \$21.75, 6 for \$42.00. (Postpald within USA, please add \$2.50 per order outside USA.) Check or money orders only, no phone or C.O.D. orders. 73 Binders, P.O. Box 5120, Philadelphia, PA 19141.

*Use the order card in the back of this magazine or itemize your order on a separate piece of paper and mail to: 73 Radio Bookshop • Poterborough NH 03458. Be sure to include check or detailed credit card information, No C.O.D. orders accepted. Add \$1.00 handling charge. Note: Prices subject to change on books not published by 73 Magazine. Questions regarding your order? Please write to Customer Service at the above address. Please allow 4.6 weeks for delivery.

• 73 DIPOLE AND LONG-WIRE ANTENNAS—BK1016—by Edward M. Noll W3FQJ. This is the first collection of virtually every type of wire antenna used by amateurs. Includes dimensions, configurations, and detailed construction data for 73 different antenna types. Appendices describe the construction of noise bridges, line tuners, and data on measuring resonant frequency, velocity factor, and swr. \$5.50.*



- THE GIANT BOOK OF AMATEUR RADIO ANTENNAS—With the GIANT Book of Amateur Radio Antennas—BK1104—by your side, antennas will become the least of your worries. Over 450 pages of design ideas, theory and reference data make this book live up to its title. The 7 chapters cover everything from basic antenna theory through designs for DIY accessories, as well as dozens of antenna designs. Whether planning to build or buy, design or admire, test or enjoy a ham antenna—this is the book for you. From the editors of 73; published by Tab Books. Hardcover \$12.95.*
- 73 VERTICAL, BEAM AND TRIANGLE ANTENNAS—BK1069—by Edward M. Noll W3FQJ. Describes 73 different antennas for amateurs. Each design is the result of the author's own experiments covering the construction of noise bridges and antenna line tuners, as well as methods for measuring resonant frequency, velocity factor, and standing-wave ratios. 160 pages. \$5.50.*
- VHF ANTENNA HANDBOOK—BK7368—The NEW VHF Antenna Handbook details the theory, design and construction of hundreds of different VHF and UHF antennas . . . A practical book written for the average amateur who takes joy In building, not full of complex formulas for the design engineer. Packed with fabulous antenna projects you can build. \$5.95.*
- PRACTICAL ANTENNAS FOR THE RADIO AMATEUR BK1015 A manual describing how to equip a ham station with a suitable antenna. A wide range of antenna topics, systems, and accessories are presented giving the reader some food for thought and practical data for construction. Designed to ald the experienced ham and novice as well. Only \$9.95.*
- ●TTL COOKBOOK BK1063 by Donald Lancaster. Explains what TTL is, how it works, and how to use it. Discusses practical applications, such as a digital counter and display system, events counter, electronic stopwatch, digital voltmeter and a digital tachometer. \$9.50.
- CMOS COOKBOOK BK1011 by Don Lancaster. Details the application of CMOS, the low power logic family suitable for most applications presently dominated by TTL. Required reading for every serious digital experimenter! \$10.50.*
- TVT COOKBOOK—BK1064—by Don Lancaster. Describes the use of a standard television receiver as a mlcroprocessor CRT terminal. Explains and describes character generation, cursor control and interface information in typical, easy-to-understand Lancaster style. \$9.95.*
- easter style. \$9.95.*

 RTL COOKBOOK BK1059 by Donald Lancaster. Explains the how and why of RTL (Resistor-Transistor Logic) and gives design information that can be put to practical use. Gives a multitude of digital applications ranging from the basic switch to the sophisticated counter. 240 pages; \$6.50.*



SSTV

● SLOW SCAN TELEVISION TAPE—CT7350—Prize-winning programs from the 73 SSTV contest. Excellent for Demo! \$5.95.*



73 CODE TAPES

"GENESIS"

SWPM—CT7305—This is the beginning tape for people who do not know the code at all. It takes them through the 26 letters, 10 numbers and necessary punctuation, complete with practice every step of the way using the newest biltz teaching techniques. It is almost miraculous! In one hour many people—including kids of ten—are able to master, the code. The ease of learning gives confidence to beginners who might otherwise drop out.

"THE STICKLER"

6+ WPM—CT7306—This is the practice tape for the Novice and Technician licenses. It is made up of one solid hour of code, sent at the official FCC standard (no other tape we've heard uses these standards, so many people flunk the code when they are suddenly—under pressure—faced with characters sent at 13 wpm and spaced for 5 wpm). This tape is not memorizable, unlike the zany 5 wpm tape, since the code groups are entirely random characters sent in groups of five.

Any Four Tapes For \$15.95!* \$4.95 Each!*



"BACK BREAKER"

13 + WPM—CT7313—Code groups again, at a brisk 13 per so you will be at ease when you sit down in front of the steely-eyed government inspector and he starts sending you plain language at only 13 per. You need this extra margin to overcome the panic which is universal in the test situations. When you've spent your money and time to take the test, you'll thank heavens you had this back-breaking tape.

"COURAGEOUS"

20+ WPM—CT7320—Code is what gets you when you go for the Extra class license. It is so embarrassing to panic out just because you didn't prepare yourself with this tape. Though this is only one word faster, the code groups are so difficult that you'll almost fall asleep copying the FCC stuff by comparison. Users report that they can't believe how easy 20 per really is with this fantastic one hour tape.

"OUTRAGEOUS"

25 + WPM—CT7325—This is the tape for that small group of overachieving hams who wouldn't be content to simply satisfy the code requirements of the Extra Class license. It's the toughest tape we've got and we keep a permanent file of hams who have mastered it. Let us know when you're up to speed and we'll inscribe your name in 73's CW "Hall of Fame."



*Use the order card in the back of this magazine or itemize your order on a separate piece of paper and mail to: 73 Radio Bookshop • Peterborough NH 03458. Be sure to include check or detailed credit card information. No C.O.D. orders accepted. Add \$1.00 handling charge. Note: Prices subject to change on books not published by 73 Magazine. Questions regarding your order? Please write to Customer Service at the above address. Please allow 4-6 weeks for delivery.

DEALER DIRECTORY

San Jose CA

Bay area's newest Amateur Radio store. New & used Amateur Radio sales & service. We feature Kenwood, ICOM, Azden, Yaesu, Ten-Tec, VHF Engineering & many more. Shaver Radio, Inc., 1378 So. Bascom Ave., San Jose CA 95128, 998-1103.

Waveguide & coaxial microwave components & equipment. Laboratory grade test Instruments, power supplies. Buy, sell & trade all popular makes, HP, GR, FXR, ESI, Sorensen, Singer, etc. Lectronic Research Labx., 1423 Ferry Ave., Camden NJ 08104, 541-4200.

San Leandro CA

Specializing in Amateur Radio Test Guldes. We publish the most accurate F.C.C. exam preparation material in the country according to letters on file from hams nationwide. Ceneral, Advanced, and Extra Class manuals available.

Bash Educational Services, 519 Estudillo Avenue, P.O. Box 2115, San Leandro, CA 94577, 352-5420.

Syracuse—roome—Cuca Iv1

Featuring: Kenwood, Yaesu, ICOM, Drake, Ten-Tec, Swan, DenTron, Alpha, Robot, MFJ, Tempo, Astron, KLM, Hy Gain, Mosley, Larsen, Cusheraft, Hustler, Mini Products. You won't be disappointed with equipment/service.

Radio World, Oneida County Airport-Terminal Building, Oriskany NY 13424, 337-0203.

Denver CO

Experimenter's paradisel Electronic and mechanical components for computer people, audio people, hams, robot builders, experimenters. Open six days a week. Gateway Electronics Corp., 2839 W. 44th Ave., Denver CO 80211, 458-5444.

Columbus GA

KENWOOD—YAESU—DRAKE
The world's most fantastic amateur showroom! You gotta see it to believe lit Radio
Wholesale, 2012 Auburn Avenue, Columbus
GA 31906, 561-7000.

Boise ID

Adzen, Amidon, Ameco, ARRL, B&W, Callbook, Collins, CushCraft, Dentron, Hustler, ICOM, Jim-Pak, KDK, MFJ, NPC, Nye, Sams, SST, Swan, Ten-Tec, Wanzer, Wilson, Custom Electronics, 1209 Broadway, Boise ID 83706, Bob W7SC 344-5084.

Preston ID

Ross WB7BYZ, has the Largest Stock of Amateur Gear in the Intermountain West and the Best Prices. Call me for all your ham needs. Ross Distributing, 78 So. State, Preston ID 83263, 852-0830.

Terre Haute IN

Your ham headquarters located in the heart of the midwest. Hoosier Electronics. Inc., 43B Meadows Shopping Center, P.O. Box 2001, Terre Haute IN 47802, 238-1456.

Littleton MA

The ham store of N.E. you can rely on. Ken-wood, ICOM, Wilson, Yaesu, DenTron, KLM amps, B&W switches & wattmeters, Whistler radar detectors, Beareat, Regency, antennas by Larsen, Wilson, Hustler, CAM. TEL-COM Inc. Communications & Electronics, 675 Great Rd., Rt. 119, Littleton MA 01460, 486-3040.

St. Louis MO

Experimenter's paradisel Electronic and mechanical components for computer people, audio people, hams, robot builders, experimenters. Open six days a week. Gateway Electronics Corp., 8123-25 Page Bivd., St. Louis MO 63130, 427-6116.

Phila. PA/Camden NJ

Syracuse-Rome-Utica NY

Mocksville NC AMATEUR-REPAIR

Quality Service, reasonable rates, all brands. Now USA KDK repair center. Amateur Radio Repair Center of IEC, Inc., 79 Town Square, Mocksville, NC 27028, 998-2627.

Columbus OH

All major brands featured in the biggest and All major brains feature in the biggest and best ham store for miles around. Come in and twist the knobs before you buy. Universal Amateur Radio, Inc., 1280 Aida Dr., Reynoldsburg (Columbus) OH 43068, 866-4267.

Houston TX

Experimenter's paradisel Electronic and mechanical components for computer people, audio people, hams, robot huilders, experimenters. Open six days a week. Gateway Electronics Inc., 8932 Clarkcrest, Houston TX 77063, 978-6575.

San Antonio TX

Omplete 2 way service shop. Call Dee, WSFSP. Selling Antenna Specialists, Avanti, Azden, Bird, Hy-gain, Standard communications, Genave, Henry, CushCraft, Dielectric, Hustler, ICOM, MFJ, Nye, Shure, Swan, Tempo, Ten-Tee and others. Appliance & Equipment Co., Inc., 2317 Vance Jackson Road, San Antonio TX 78213, 734-7793.

DEALERS

Your company name and message can contain up to 25 words for as little as \$150 yearly (prepaid), or \$15 per month (prepaid quarterly). No mention of mail-order business or area code permitted. Directory text and payment must reach us 60 days in advance of publication. For example, advertising for the May issue must be in our hands by March 1st. Mail to 73 Magazine, Peterborough NH 03458. ATTN: Nancy Ciampa.

PROPAGATION

J. H. Nelson 4 Plymouth Dr. Whiting NJ 08759

EASTERN UNITED STATES TO:

GMT:	00	02	04	06	08	10	12	14	16	18	20	22
ALASKA	14A	14	7	7	7	7	,	7	14	14	21	214
ARGENTINA	21	14	14	7 A	7	7	14	21	21A	21A	21A	216
AUSTRALIA	21A	14	14	78	7B	7 B	78	148	14	14	21	21/
CANAL ZONE	21	14	7A	7	7	7	7.A.	14	21	21A	21A	214
ENGLANO	7A	7	7	7	7	7	14	21	21A	21A	14	14
HAWAII	21A	14	7A	7	7	7	7	7	14	21	21A	214
INDIA	7 A	7	78	7 B	78	7	7A	14A	14	14	14	7.4
JAPAN	21	7A	78	78	78	78	7	7	78	78	14	21
MEXICO	21	7 A	7	7	7	7	7	14	21	21A	21A	21 A
PHILIPPINES	21	14	78	78	78	78	78	78	7	14	14	14.4
PUERTO RICO	14	14	7	7	7	7	14	14A	21A	21A	21	21
SOUTH AFRICA	14	7A	7	78	78	14	21	21A	21A	21A	21 A	21
U. S. S. A.	78	7	7	7	7	78	14	21	21A	14A	14	78
WEST COAST	21A	14	7	7	7	7	7	14	21	21A	21A	21/

CENTRAL UNITED STATES TO:

ALASKA	14A	14	14	7	7	7	7	7	1.4	1.4	21	21A
ARGENTINA	21	14A	14	7A	7	7	14	14A	21	21A	21A	21A
AUSTRALIA	21A	21	14	14	7A	78	78	78	14	14	21	21A
CANAL ZONE	21	14	7A	7	7	7	7A	14	21	21A	21 A	21A
ENGLAND	7A	7	7	7	7	7	7B	14	21	21A	14	14
HAWAII	21A	21	14	7	7	7	,	7	14	21	21A	21A
INDIA	14	7A	78	7 B	7B	7B	7B	7A	14	14	14	14
JAPAN	21A	14A	14	78	7B	78	7	7	7	14B	14	21A
MEXICO	21	14	7	7	7	7	7	14	14A	21A	21A	21
PHILIPPINES	21A	14A	14	7B	78	7 B	7B	78	7	14	14	21
PUERTO RICO	14A	14	14	7	7	7	14	14A	21	21A	21A	21
SOUTH AFRICA	14	14	7	78	78	78	14	21	21A	21A	21A	21
U. S. S. R.	78	7 .	7	7	7	78	78	14	21	14	148	78

WESTERN UNITED STATES TO:

ALASKA	21	14A	14	7	7	7	7	7	7.A	14	21	21A
ARGENTINA	21	14A	14	14	7 A	7	78	14	21	21A	21A	21A
AUSTRALIA	21A	21A	21	14A	14	14	78	78	14	14	21A	21A
CANAL ZONE	21	14	7A	7	7	7	7	14	21	21A	21A	214
ENGLAND	7	7	7	9	7	7	78	7 B	14	21A	14	14
HAWAII	21A	21	14A	14	2	7	7	7	14	21	21A	214
INDIA	14	14	7 A	78	7 B	78	78	7包	14	14	14	14
JAPAN	21A	21	14A	14	78	78	7	7	7	14	14	21/
MEXICO	21	14A	14	7A	7	7	7	14	21	21A	21A	21
PHILIPPINES	21A	21	14A	14	7B	78	7 B	78	7	14	14	214
PUERTO RICO	21A	14	14	7	7	7	7	14	21	21A	21A	214
SOUTH AFRICA	14	14	7	7 B	78	78	7B	14	21	21A	21A	21
U. S. S. A.	78	78	7	7	7	78	78	78	14A	14	14B	78
EAST COAST	21A	14	7	7	7	7	7	14	21	21A	21A	21/

A = Next higher frequency may also be useful

B = Difficult circuit this period

F = Fair G = Good SF = Chance of solar flares P = Poor

march

sun	mon	tue	wed	thu	fri	sat
1	2	3	4	5	6	7
F	F	F	G	G	G	G
8	9	10	11	12	13	14
G	G	G	G	G	F	F
15	16	17	18	19	20	21
G	G	G	G	G	F	F/SF
22	23	24	25	26	27	28
P/SF	F	F	F	F	F/SF	P/SF
29	30	31				
F	G	G				

List of Advertisers

*Please contact these advertisers directly.

To receive full information from our advertisers please complete the following postage-paid card.

		R.S. No.	Page I	R.S. No.	Page	R.S. No.	Page
* AEA/Advanced Elect	Applica., Inc.	* 80 Microcomputing	58	48 MHz Electronic	s110-113	408 Security	on75
		400 Engineering Consul			53		nductors Surplus
3 AED Electronics			_		onics	0. 001111001	
362 A. P. Systems	103	* Erickson Comm	29		ronic Lab75	* 73 Maga	
406 Alaska Microwave L	abs29	22 Fair Radio Sales			ael industries90	3	17, 58, 60, 103, 125-128, 129
* A.R.P	82	323 Fox-Tango Corp			pecialties55		Research, Ltd
314 Alliance Mfg. Co., Inc		410 G & T Service			nent Systems30		afters 17
5 Amateur-Wholesale		405 General Peripherals)71,75		ectronics
	21	25 Germantown Amate					Electronics
7 American Crystal Su		 Global Electronics. 					
334 Amidon Associates.		393 H. M. Goodwin			38		past Research77
* Appli. & Equipment C		352 Grove Enterprises.			onics, Inc 43		nics
8 Aptron Labs		345 Hal Comm			. Group Co 74	•	m Comm35
Associated Radio		31 Hal-Tronix			nics82		Products61
10 Avanti Comm		30 The Ham-Key Co			ool		Quads61
402 BNF Enterprises		32 Ham Radio Center.					
11 Barker & Williamson		Ham Radio Outlet.			79		Inc
12 Bullet Electronics				404 P. B. Radio Sen		roredo n	Mobile Radio Association
					s48		
13 Clegg		303 Heath Co			ers31		ctronics31
		480 Heath Co			sins Corp 107		m. Systems, Inc 70
382 Comm. Concepts, In		486 Heath Co		· Pecos Valley Ar			Communications79
377 Communications Ele		34 Henry Radio			63		Electronics, Inc 102
		483 R. L. Hruska			cs109		Electronics107
15 Comm. Specialists.		. ICOM			Callbook, Inc 29	311 Vanguar	d Labs77
Conley Radio Supply		409 JDR Microdevices			71	373 Van Gord	den Engineering17
Crown Micro Product		38 Jameco Electronics			onics 114, 121	478 Vector	36
70 Cubic Comm		40 KLM Electronics			Products82	80 Western	Electronics71
476 Curtis Electro Device		* Kantronics		374 SK Electronics.		82 Xitex Co	rp77
330 Debco Electronics		* KB Microcomputing		376 SMP			ectronics Corp Cov. III
411 DGM Electronics, Inc		* Kenwood			rnational, Inc 11	485 Yaesu E	lectronics Corp24
 Dayton Hamvention 		47 MFJ Enterprises			idio Services71		
* Digital Research Par	rts 124	484 MFJ Enterprises	89	* Stew Siebens	67		

73 MAGAZINE

Books, ETC.

To order, complete the following postage-paid card, or itemize your order including detailed credit card information or check and mall to: 73 Magazine/Mail Order Dept./Peterborough NH 03458.

Catalog #	Item	Price	Catalog #	Item	Price	Catalog #	Item	Price
BK1016	73 DIPOLE & LONG WIRE	EANTENNAS	BK7312	MAGIC OF HAM RADIO	\$ 4.95	BK7311	SOME OF THE BEST	FROM KILOBAUD
		\$ 5.50	BK1033	MASTER HANDBOOK OF	HAM RADIO CIR-			\$10.95
ST0000	73 BACK ISSUE	\$ 3.00		CUITS	\$ 8.95	BK7351	SSB THE MISUNDER	STOOD MODE. \$ 5.50
ST2500	73 BACK ISSUES -25 OU	R CHOICE\$12.00	BK7340	THE NEW HOBBY COMPU	TERS\$ 4.95	CT7350	SSTV TAPE	\$ 5.95
ST0500	73 BACK ISSUES-5 YOU	R CHOICE.\$ 8.75	CT7300	NOVICE THEORY TAPES	\$15.95	SG1081	STUDY GUIDE-ADV	CLASS \$ 6.95
ST1000	73 BACK ISSUES-10 YO	UR CHOICE	BK7310	OWNER REPAIR OF RADI	O EQUIPMENT	SG1080	STUDY GUIDE-EXT	RA CLASS 5.95
	······	\$14.00			\$ 7.95	SG7357	STUDY GUIDE-NOV	ICE CLASS \$ 4.95
ST2501	73 BACK ISSUES-25 YO	UR CHOICE	BK7305	POWER SUPPLY HANDE	OOK \$ 9.95	LB7359	TEST EQUIP LIB V1-	-COMPONENT
		\$25.00	BK1015	PRACTICAL ANTENNAS I	OR THE RADIO		TESTERS	\$ 4.95
3K7307	BEHIND THE DIAL			AMATEUR	\$ 9.95	LB7360	TEST EQUIP LIB V2-	-AUDIO TESTERS
3K7309	CHALLENGE OF 160	\$ 4.95	BK1185	THE PRACTICAL HANDE	OOK OF FM			\$ 4.95
CT7305	CODE TAPE-5 WPM	\$ 4.95		REPEATERS	\$ 9.95	LB7361	TEST EQUIP LIB V3-	RADIO EQUIP\$ 4.95
CT7306	CODE TAPE-6+ WPM	\$ 4.95	BK7302	PROPAGATION WIZARD'S	SHANDBOOK	LB7362	TEST EQUIP LIB V4-	IC TEST EQ \$ 4.95
CT7313	CODE TAPE-13+ WPM.	\$ 4.95			\$ 6.95	BK7348	TOOLS & TECHNIQU	ES \$ 4.95
CT7320	CODE TAPE-20+ WPM.	\$ 4.95	QW0250	QSL CARDS—STYLE W—	250\$ 8.95	BK1063	TTL COOKBOOK	\$ 9.50
CT7325	CODE TAPE-25+ WPM.	\$ 4.95	QW0500	QSL CARDS—STYLE W—	500\$13.95	BK1064	тут сооквоок	\$ 9.95
CT7394	CODE TAPES (ANY FOUR	ABOVE)\$15.95	QX0250	QSL CARDS—STYLE X—	250\$ 8.95	BK7382	UNDERSTANDING &	PROGRAMMING
3K7308	THE CONTEST COOKBOO	OK\$ 5.95	QX0500	QSL CARDS-STYLE X-	500\$13.95		MICROCOMPUTERS.	\$10.95
3K7381	40 COMPUTER GAMES	\$ 7.95	QY0250	QSL CARDS-STYLE Y-2	250\$ 8.95	BK1069	VERTICAL BEAM & T	RIANGLE ANTNS
3K7304	GIANT BOOK OF AMATE	UR RADIO	QY0500	QSL CARDS-STYLE Y-	500\$13.95		***************************************	\$ 5.50
	ANTENNAS	\$12.95	BK1044	RF & DIGITAL TEST EQUIP	MENT\$ 5.95	BK7368	VHF ANTENNA HANI	DBOOK\$ 5.95
3K7321	A GUIDE TO HAM RADIO.	\$ 4.95	BK7347	RTTY HANDBOOK	\$ 5.95	BK7370	WEATHER SATELLIT	E HANDBOOK.\$ 2.50
3K7322	HOBBY COMPUTERS ARE	E HERE\$ 4.95	BK1059	RTL COOKBOOK	\$ 6.50	BK1184	WORLD RADIO TV HA	NDBOOK\$16.50
3K7325	HOW TO BUILD A MICRO	COMPUTER &	BX1000	SHELF BOX-1	\$ 2.00	BK7315	WORLD REPEATER	TLAS \$ 4.95
	REALLY UNDERSTAND IT	r\$ 9.95	BX1001	SHELF BOXES-2-7	\$1.50 each			
3K1028	IC OP AMP COOKBOOK	\$12.95	BX1002	SHELF BOXES-8 AND UP	\$1.25 each			

READER

This card is valid until May 1981.

Please help us to bring you a better magazine—by answering these questions:

I. What is your age?	VIII. is Amateur Radio your only hobby?
1. Under 18	A Yes
2 18-22	B. No
3. 323-30	IX. Please list your other major interests.
. 4. 🔲 31-40	Computers
5. 41-60	
6. Over 60	2 Flying
	3. Photography
II. Are you living on a fixed, or retirement,	4. Outdoor sports
Income?	X. Do you belong to an Amateur Radio Club?
A Li Yes	A. Yes
B. LI No	B. No
III. How long have you been a ham?	MI M A A A A
1. Less than one year	XI. If yes to above, does your club have a Novice or newcomers class?
2. 1-5 years	
3. 6-10 years	1 Yes
4. U 11-25 years	2 No
5. Over 25 years	XII. Do you plan to build any equipment
	during the next year?
IV. What class licensa do you hold?	A Yes
A. S Novice	B No
B. Technician	
C. General	XIII, Did you build any equipment during
D. Advanced	the past year?
E. Amateur Extra	1 Yes
F Not licensed	2. No
V. Are you an ARRL member?	XIV. Do you own a microcomputer?
1. Yes	A Yes
2. No	B. No
VI. If yes to question 5, please indicate	XV. Do you plan to purchase a micro-
membership.	computer during the next year?
A. Regular	1 Yes
B. Life	2. No
VII, How much time do you spend hamming?	
 Less than 10 hours per week 	circle 500.

Reader Service: Return this card to receive full information on the products advertised in this issue. Refer to the ad. You will find numbers near the logo of each advertiser. Each represents the advertiser's individual Reader Service Number. Circle the corresponding numbers on the card on this page, include your name, address & zip, and drop in a mailbox. In 4-6 weeks you'll hear from the advertiser directly.

1 2	6	11	16 17	21	127	132	137	142	146 147	251 252	256 257	261 262	267	271	376 377	381 382 383	386 387 388	391 392 393	396 397 398
3 4 5	9 10	13 14 15	18 19 20	23 24 25		133 134 135	138 139 140	143 144 145	148 149 150	253 254 255	258 259 260	263 264 265	268 269 270	273 274 275	378 379 380	384 385	389 390	394 395	399 400
26 27 28 29 30	31 32 33 34 35	36 37 38 39 40	41 42 43 44 45	46 47 48 49 50	152 153 154	156 157 158 159 160	162 163 164	166 167 168 169 170	172 173 174	276 277 278 279 280	281 282 283 284 285	286 287 288 289 290	291 292 293 294 295	296 297 298 299 300	401 402 403 404 405	407 408 409	412 413 414	416 417 418 419 420	422 423 424
51 52 53 54 55	56 57 58 59 60	61 62 63 64 65	66 67 68 69 70	71 72 73 74 75	177 178 179	181 182 183 184 185	186 187 188 189 190	191 192 193 194 195	197 198 199	301 302 303 304 305	306 307 308 309 310	311 312 313 314 315	316 317 318 319 320	322 323 324	427 428 429	432 433 434	437 438 439	441 442 443 444 445	447 448 449
76 77 78 79 80	81 82 83 84 85	86 87 88 89 90	91 92 93 94 95	96 97 98 99 100	201 202 203 204 205	206 207 208 209 210	211 212 213 214 215	216 217 218 219 220	222 223 224	326 327 328 329 330	331 332 333 334 335	336 337 338 339 340	341 342 343 344 345	346 347 348 349 350	451 452 453 454 455	456 457 458 459 460		466 467 468 469 470	472 473 474
101 102 103 104 105	107 108	112 113 114	119	122 123 124	226 227 228 229 230	231 232 233 234 235	236 237 238 239 240	241 242 243 244 245	247 248 249	351 352 353 354 355	356 357 358 359 360	361 362 363 364 365	366 367 368 369 370	371 372 373 374 375		481 482 483 484 485	486 487 488 489 4 9 C	491 492 493 494 495	497 498 499
N	ame																		
A	ddre	SS																	
													0.						

73 Magazine • March 1981

73 Magazine, Pine Street, Peterborough, N.H. 03458

Please send me the following 73 products:

Qty.	Catalog#	Title	Unit Price	Total
-				

Add \$1 shipping/handling

Please allow 4-6 weeks for delivery. No C.O.D. orders accepted. Enclosed \$____ Check \(M.O. \)

Bil	l:	Al	ΕĮ	٩C	V	Sa

_ Exp. date___

____Interbank #____ Signature . Name -

Address

State_ Zip_

73 subscribers save 30% off the newsstand price.

☐ New subscription	□ Renewal □	1 year—\$25				
Enclosed \$	Check	□ M.O.				
Bill: MC	□ Visa □ AE	L me				
Card #	Ex	p. date				
Signature	Interbank #					
Name						
Address						
City	State	Zip				
Canada—\$27, 1 year only, US funds. Other foreign—\$35, 1 year only, US f						
		313B9				







POSTAGE WILL BE PAID BY ADDRESSEE

73 MADAZINE Subscription Dept. **POB 931** Farmingdale NY 11737



NO POSTAGE **NECESSARY** IF MAILED IN THE UNITED STATES

BUSINESS REPLY CARD

Peterborough NH 03458





BU SINESS RE U CLINTON IA 52735 CA RD

STAGE WILL BE PAID BY ADDRESSEE

Clinton IA 52735

UNITED STATES

Att. Mail Order



DOUBLE YOUR PLEASURE

Versatility Plus . . .

The FT-720R series is a compact VHF/UHF mobile transceiver that harnesses the incredible power of the microprocessor to bring you top-operating flexibility. Start with the FT-720R Control Head, then add either the 10 watt FT-720RU 440 MHz or 25 watt FT-720RVH 2 meter RF Deck. You can clamp the Control and RF Deck together or use an optional remote cable to hide the RF Deck.

And for Top Performance while portable . . . Choose the new FT-404R 70cm Hand-held.



FT-404R 6 Channel, 3 Watt UHF Hand-held



Work Both 2 and 3/4 Meters With Yaesu's New FT-720R

FTT-1 16 Key DTMF Encoder



FTS-32ED CTCSS Encode/Decode 32 Tone Selection



LCC-4 Shorty Case



LCC-2/LCC-3
Heavy Duty Case

FTS-32E CTCSS Encode Only 32 Tone Selection

281

Also available:

NC-3A Quick Charger YM-24A Speaker/Mic PA-2 Mobile Adapter MMB-10 Mobile Bracket





YAESU ELECTRONICS CORP., 6851 Waithall Way, Paramount, CA 90723 ● (213) 633-4007 YAESU ELECTRONICS Eastern Service Ctr., 9812 Princeton-Glendale Rd., Cincinnati, OH 45246

Easy selection.

15 memories/offset recall, scan, Touch-Tone, priority



TR-7800

Kenwood's remarkable TR-7800 2-meter FM mobile transceiver provides all the features you could desire for maximum operating enjoyment. Frequency selection is easier than ever, and the rig incorporates new memory developments for repeater shift, priority, and scan, and includes a

built-in autopatch Touch-Tone ® encoder. Ask your Authorized Kenwood Dealer about the exciting TR-7800.

NOTE: Price, specifications subject to change without notice and obligation.



TRIO-KENWOOD COMMUNICATIONS INC. 1111 WEST WALNUT / COMPTON, CA 90220